

HR ANALYTICS DASHBOARD

Associate's
Degree

Bachelor's
Degree

Doctoral Degree

High School

Master's Degree

Overall Employees

1470

Active Employees

1233

Attrition

237

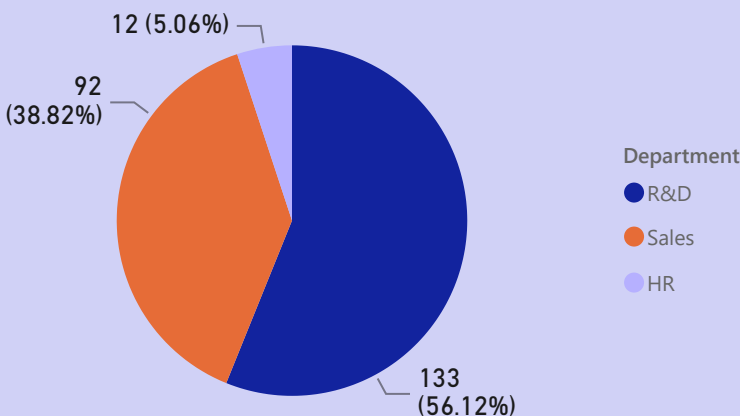
Attrition Rate

16.12%

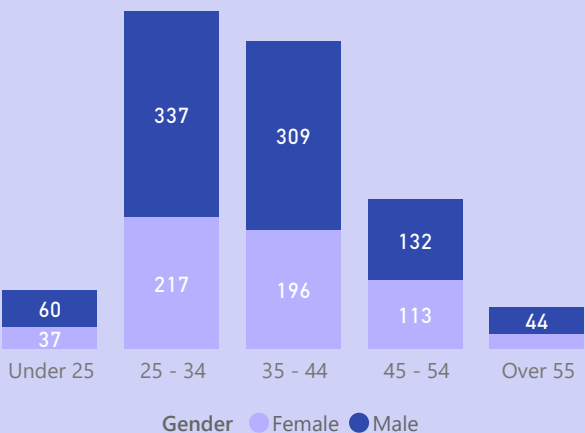
Average Age

37

Attrition by Department



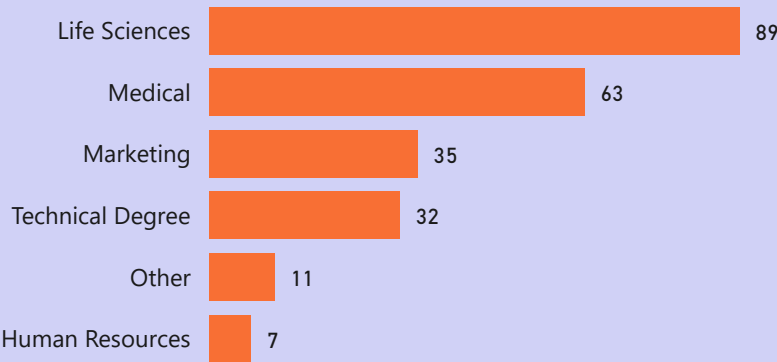
Employee by Age Group



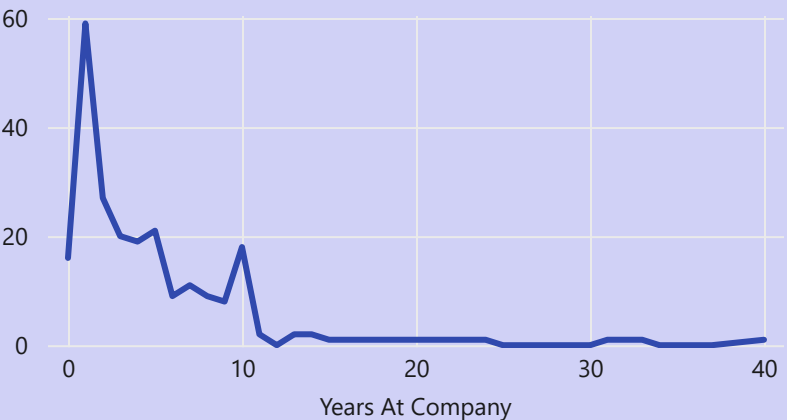
Job Satisfaction

Job Role	1	2	3	4	Total
Healthcare Representative	26	19	43	43	131
Human Resources	10	16	13	13	52
Laboratory Technician	56	48	75	80	259
Manager	21	21	27	33	102
Manufacturing Director	26	32	49	38	145
Research Director	15	16	27	22	80
Research Scientist	54	53	90	95	292
Sales Executive	69	54	91	112	326
Sales Representative	12	21	27	23	83

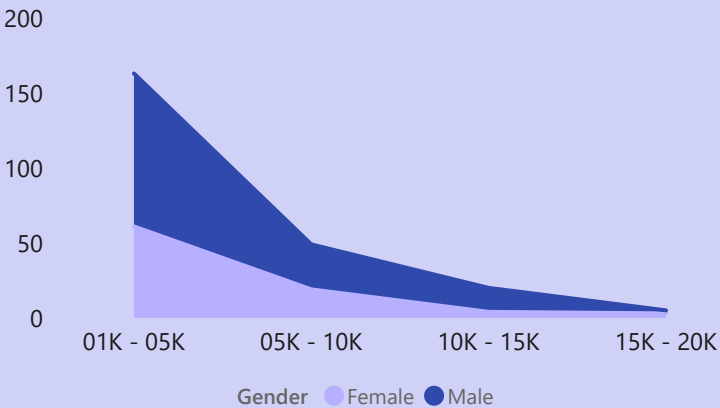
Attrition by Education Field



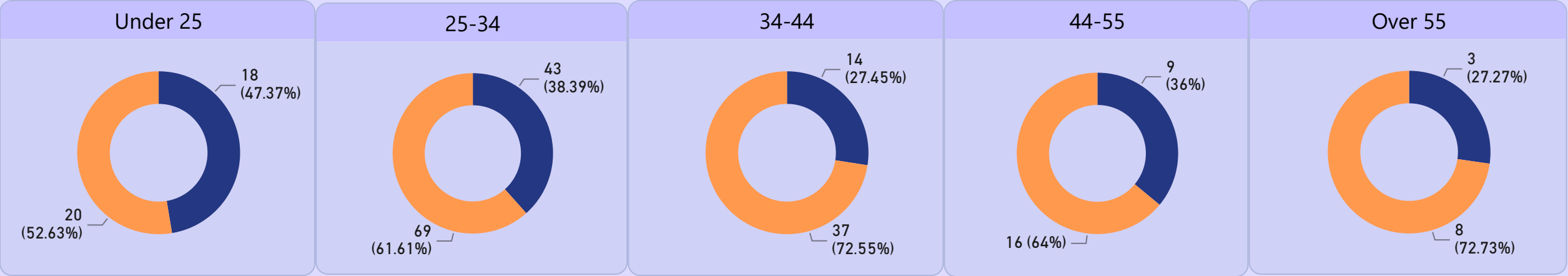
Attrition by Years At Company



Attrition by Monthly Income



Attrition Rate by Gender for different Age Groups



Most Attrition Decomposition Tree

