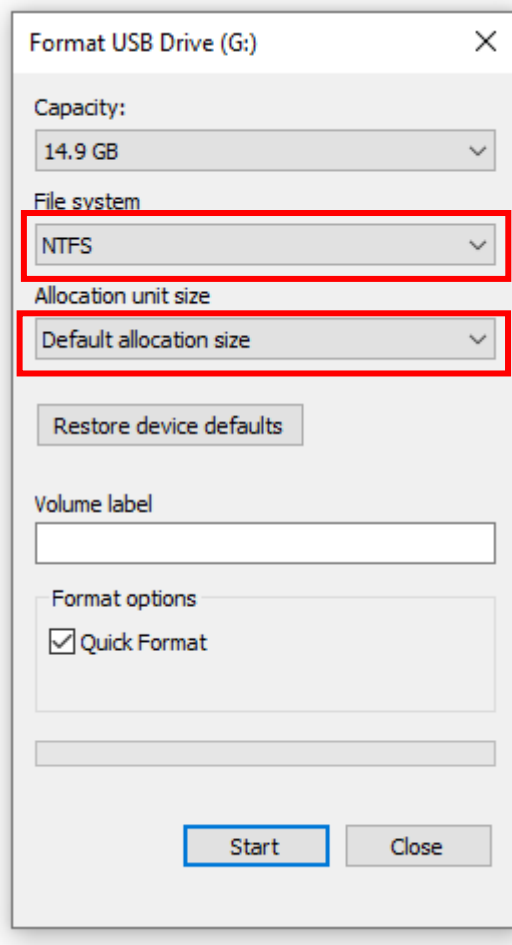


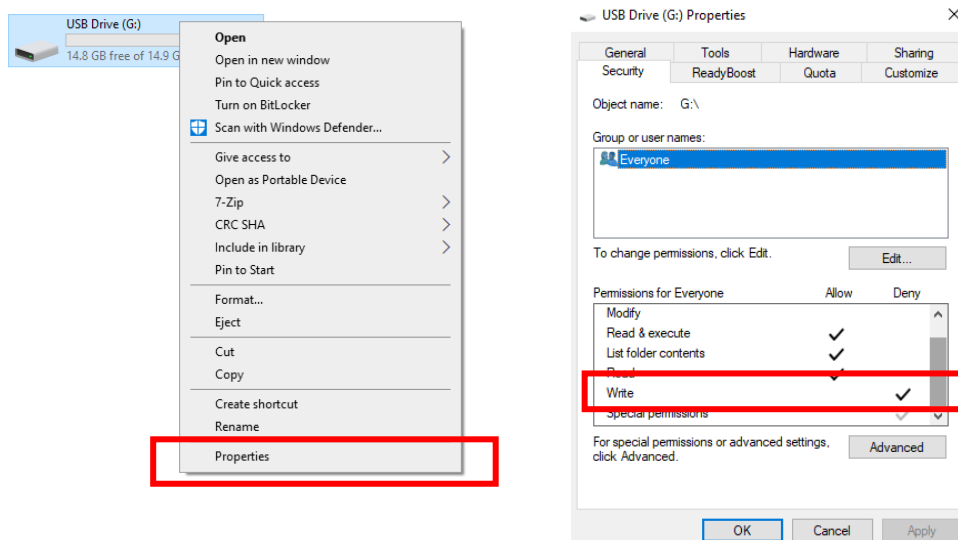
- 1) Format the pendrive with the NTFS as option and choose default as storage option.



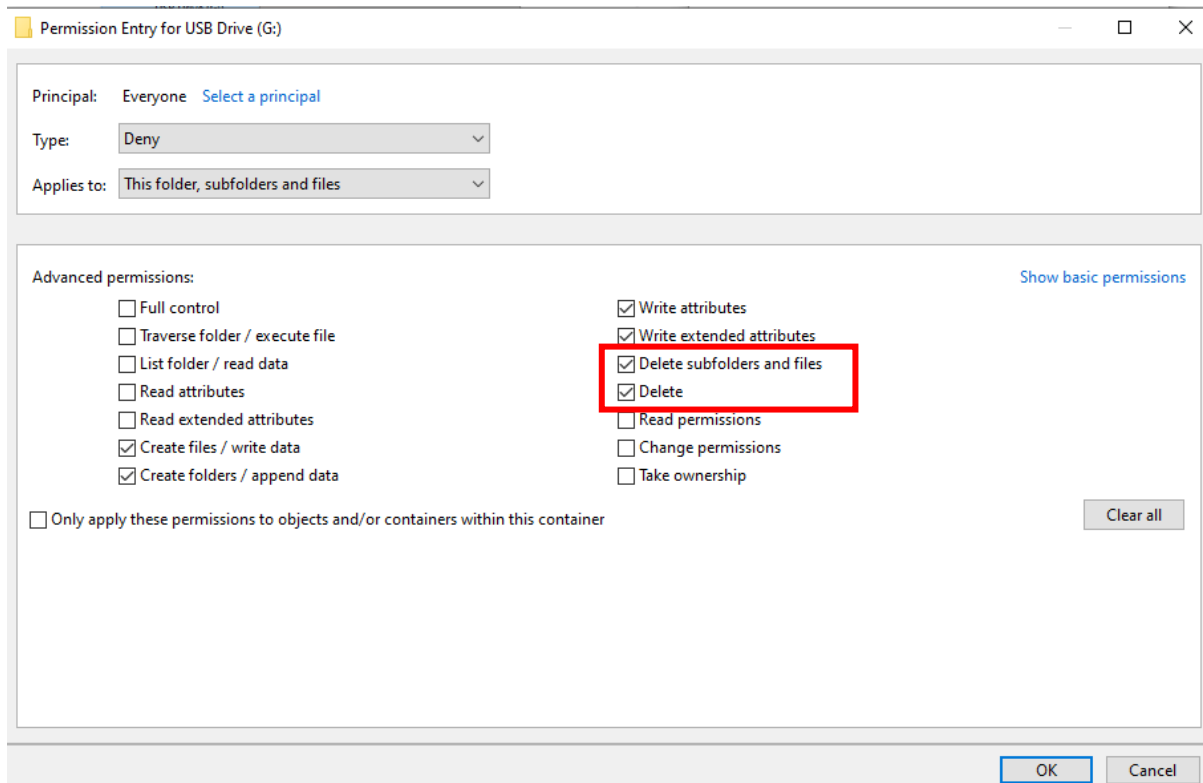
- 2) Create a folder with any name inside the pendrive.



- 3) Right click on pendrive and choose properties and choose security.

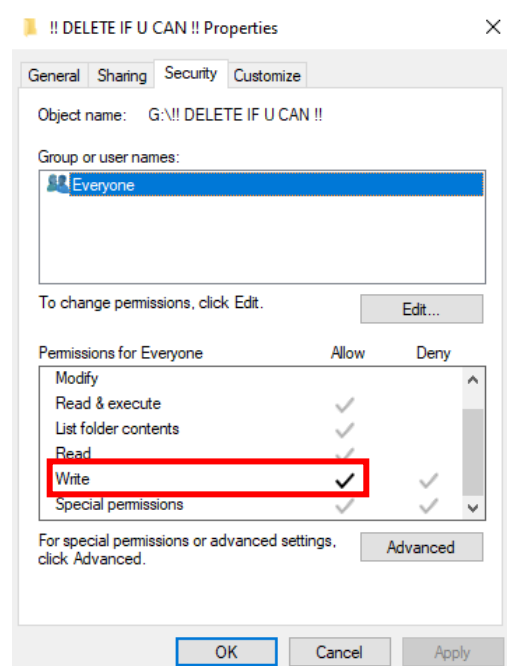


- 4) Deny the write option and click OK and now go the advance option and click on DENY and Edit option and choose delete and delete subfolder.



Now click Ok, apply ,ok.

- 5) Now right click on the folder and go to the properties , security tab and allow the write option to the folder.



- 6) Now Go to the advance option of the folder and select allow and click edit and go the advance option and now select the delete subfolder part.

Permission Entry for !! DELETE IF U CAN !!

Principal: Everyone [Select a principal](#)

Type: Allow

Applies to: This folder, subfolders and files

Advanced permissions: [Show basic permissions](#)

<input type="checkbox"/> Full control	<input checked="" type="checkbox"/> Write attributes
<input type="checkbox"/> Traverse folder / execute file	<input checked="" type="checkbox"/> Write extended attributes
<input type="checkbox"/> List folder / read data	<input checked="" type="checkbox"/> Delete subfolders and files
<input type="checkbox"/> Read attributes	<input type="checkbox"/> Delete
<input type="checkbox"/> Read extended attributes	<input type="checkbox"/> Read permissions
<input checked="" type="checkbox"/> Create files / write data	<input type="checkbox"/> Change permissions
<input checked="" type="checkbox"/> Create folders / append data	<input type="checkbox"/> Take ownership

☐ Only apply these permissions to objects and/or containers within this container

Clear all

OK Cancel

Click ok and apply and its Done now.