

HR ANALYTICES DASHBOARD

Human Resources

Research & Development

Sales

COUNT OF
EMPLOYEE

963

ATTRITION

133

ATTRITION RATE

13.8%

AVG AGE

37

AVG SALARY

6.3K

AVG YEARS

6.9

ATTRITION BY AGE

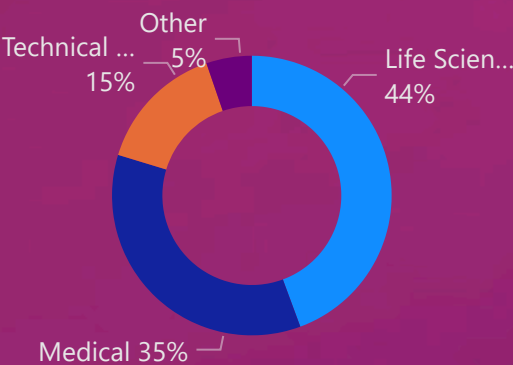
Male

88

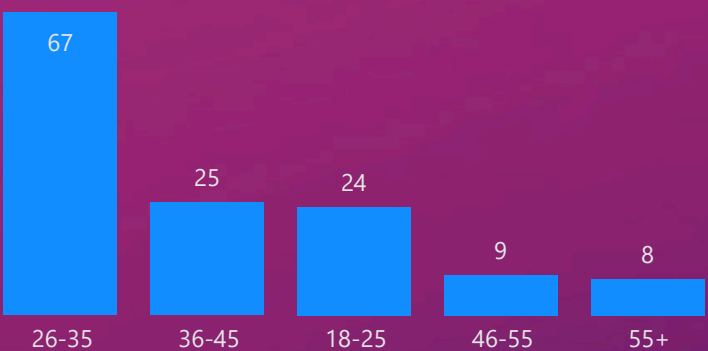
Female

38

ATTRITION BY EUDUCTION



ATTRITION BY AGE GROUP



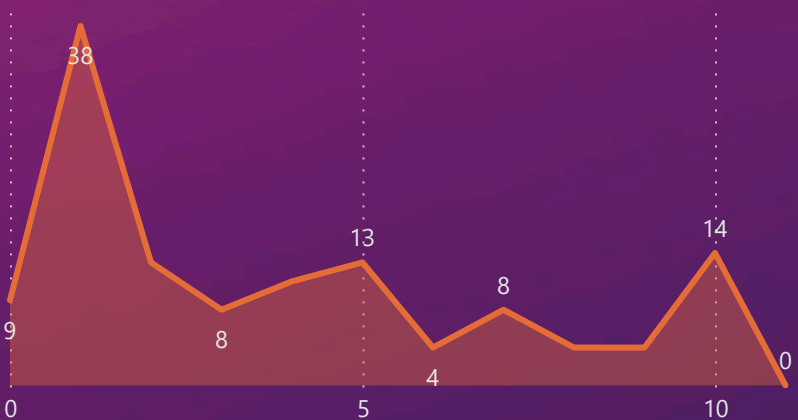
ATTRITION BY JOB ROLE

JobRole	1	2	3	4	Total
Research Scientist	13	10	15	9	47
Research Director	0	1	1	0	2
Manufacturing Director	2	2	4	2	10
Manager	1	1	1	0	3
Laboratory Technician	20	8	21	13	62
Healthcare Representative	2	2	1	4	9
Total	38	24	43	28	133

ATTRITION BY SALARY SLAB



ATTRITION BY YEAR AT COMPANY



ATTRITION BY JOB ROLE

