



Bank Loan Report (SUMMARY)

Total Loan Application		Total FUND Amount		Total Amount Received		Average Interest Rate		Average DTI	
38.6K		\$435.8M		\$473.1M		12.05%		13.33%	
MTD	MOM	MTD	MOM	MTD	MOM	MTD	MOM	MTD	MOM
4.3K	6.9%	\$54.0M	13.0%	58.1M	15.8%	12.4%	3.5%	13.7%	2.7%

Menu Card

- Summary
- Overview
- Details

Grade

All

State

All

Purpose

All

Good Loan Issued

86.2%

Good Loan Application

5.3K

Good Loan Fund Amount

5.3K

Good Loan Received

5.3K

Bad Loan Issued

13.8%

Bad Loan Application

5.3K

Bad Loan Fund Amount

\$65.5M

Bad Loan Received

\$37.3M

Loan Status							
Loan Status	Total Loan Application	Total Funded Amount	Total Amount Receieved	MTD Fund Amount	MTD Amount Received	Avg Interest	Average DTI
Fully Paid	32145	\$35,13,58,350	\$41,15,86,256	\$4,13,02,025	47815851	11.64%	13.17%
Charged Off	5333	\$6,55,32,225	\$3,72,84,763	\$87,32,775	5324211	13.88%	14.00%
Current	1098	\$1,88,66,500	\$2,41,99,914	\$39,46,625	4934318	15.10%	14.72%
Total	38576	\$43,57,57,075	\$47,30,70,933	\$5,39,81,425	58074380	12.05%	13.33%



Menu Card

Summary

Overview

Details

Select Measure

Total Loan Application

Good Vs Bad Loan

All

Grade

All

Bank Loan Report (OVERVIEW)

Total Loan Application

38.6K

MTD

4.3K

MOM

6.9%

Total FUND Amount

\$435.8M

MTD

\$54.0M

MOM

13.0%

Total Amount Received

\$473.1M

MTD

58.1M

MOM

15.8%

Average Interest Rate

12.05%

MTD

12.4%

MOM

3.5%

Average DTI

13.33%

MTD

13.7%

MOM

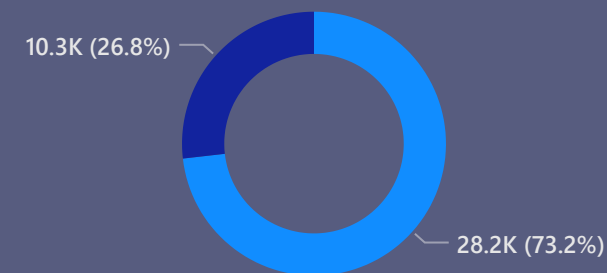
2.7%

Total Loan Application by Month

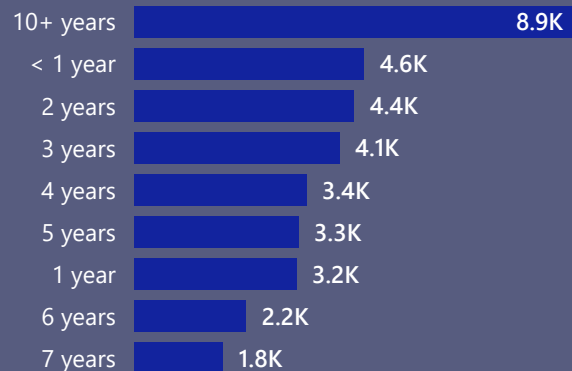


Total Loan Application by Term

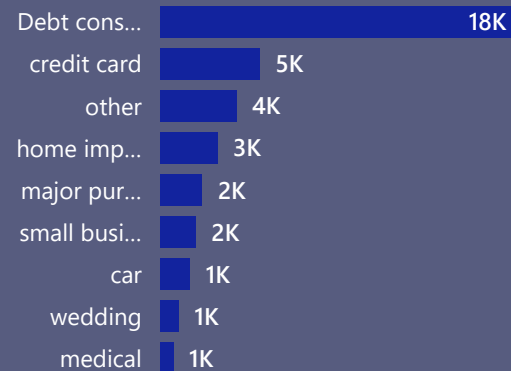
Term ● 36 months ● 60 months



Total Loan Application by Employee Length

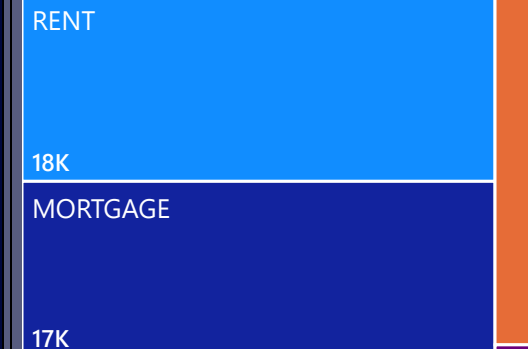


Total Loan Application by purpose



Total Loan Application by home_ownership

● RENT ● MORTGAGE ● OWN ● OTHER



Bank Loan Report (DETAILS)



Total Loan Application		Total FUND Amount		Total Amount Received		Average Interest Rate		Average DTI	
38.6K		\$435.8M		\$473.1M		12.05%		13.33%	
MTD	MOM	MTD	MOM	MTD	MOM	MTD	MOM	MTD	MOM
4.3K	6.9%	\$54.0M	13.0%	58.1M	15.8%	12.4%	3.5%	13.7%	2.7%

Menu Card

- Summary
- Overview
- Details

Good Vs Bad Loan

All

Grade

All

State

All

Id	Purpose	Home ownership	Grade	Sub-Grade	Issue-Date	Funded Amount	Installment	Amount Collection	Int-Rate
1077501	credit card	RENT	B	B2	11 December 2021	\$5,000	162.87	\$5,863	0.11
1077430	car	RENT	C	C4	11 February 2021	\$2,500	59.83	\$1,009	0.15
1077175	small business	RENT	C	C5	11 December 2021	\$2,400	84.33	\$3,006	0.16
1076863	other	RENT	C	C1	11 December 2021	\$10,000	339.31	\$12,232	0.13
1075358	other	RENT	B	B5	11 December 2021	\$3,000	67.79	\$3,513	0.13
1075269	wedding	RENT	A	A4	11 December 2021	\$5,000	156.46	\$5,632	0.08
1072053	car	RENT	E	E1	01 January 2021	\$3,000	109.43	\$3,939	0.19
1071795	small business	OWN	F	F2	11 December 2021	\$5,600	152.39	\$646	0.21
1071570	other	RENT	B	B5	11 December 2021	\$5,375	121.45	\$1,476	0.13
1070078	Debt consolidation	OWN	C	C3	11 December 2021	\$6,500	153.45	\$7,678	0.15
1069971	major purchase	MORTGAGE	A	A1	11 December 2021	\$3,600	109.57	\$3,785	0.06