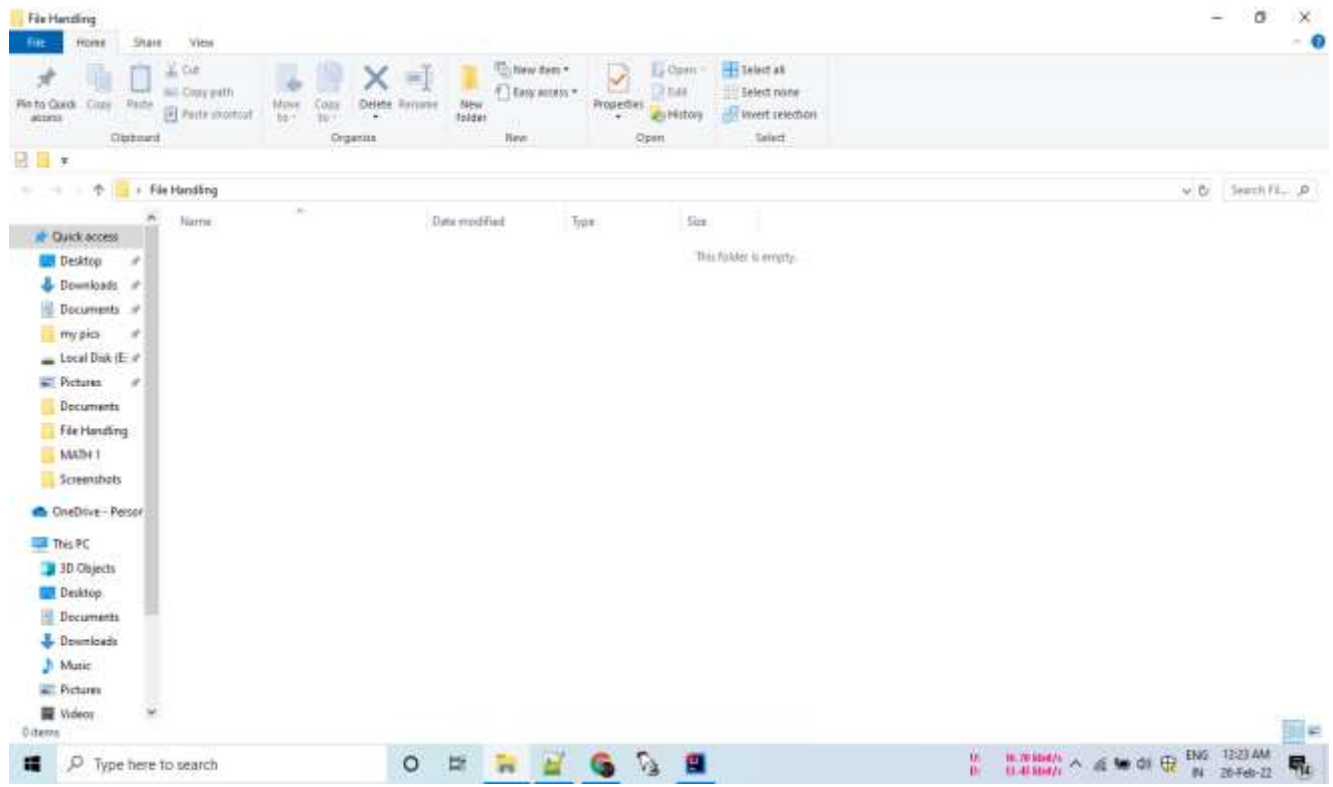
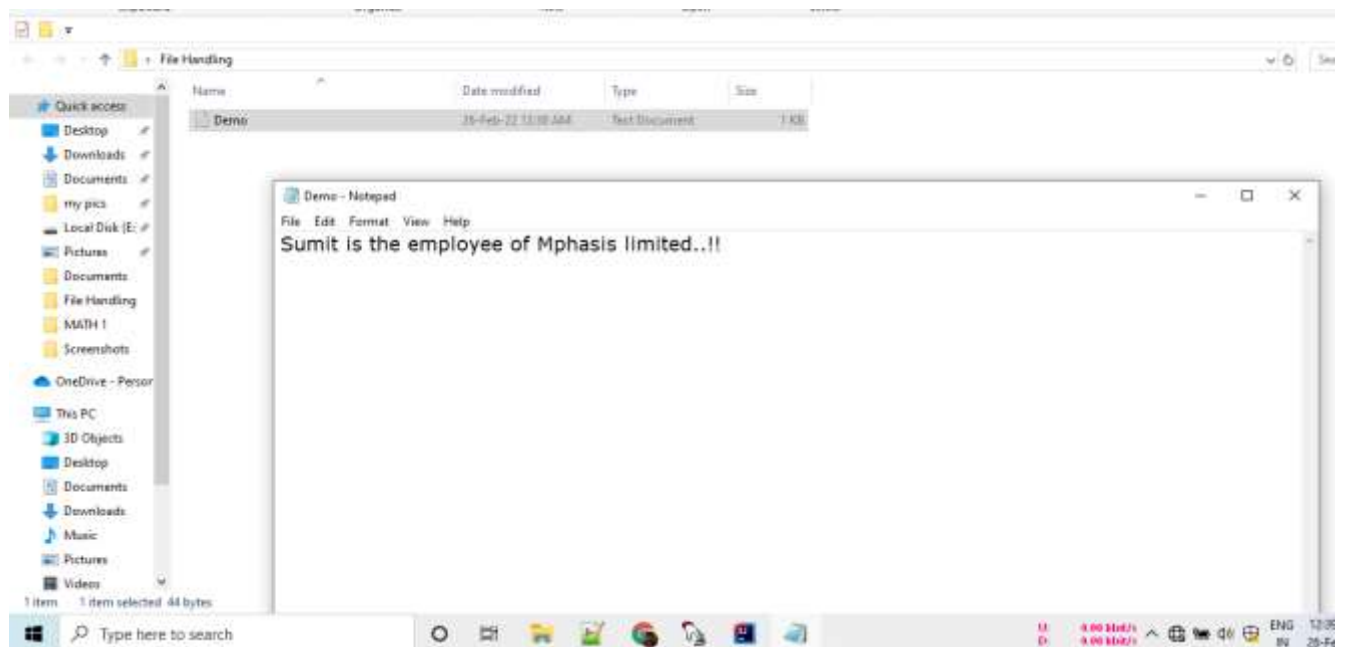


OUTPUT:

Screenshot of Empty Folder where file to be write:



Screenshot after write Operation Performed:



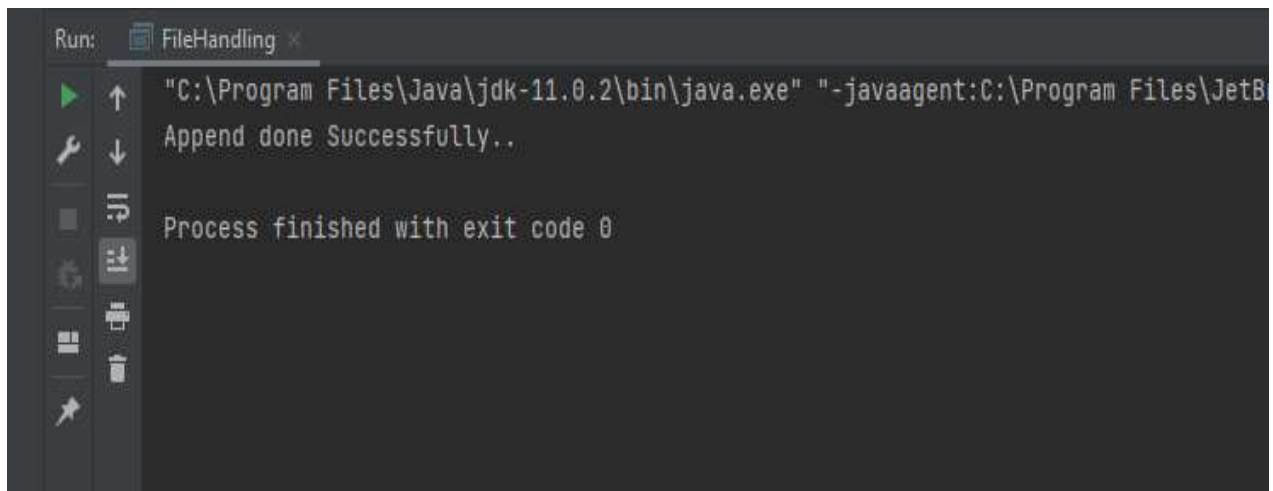
Screenshot of read operation on file:



The screenshot shows the Run console in IntelliJ IDEA for a project named 'FileHandling'. The console output displays the execution of a Java program that reads a file. The output lines are: the Java command path, the text 'Sumit is the employee of Mphasis limited...!!', the message 'File Closed successfully.', and 'Process finished with exit code 0'.

```
Run: FileHandling x
"C:\Program Files\Java\jdk-11.0.2\bin\java.exe" "-javaagent:C:\Program Files\JetBrains\IntelliJ I
Sumit is the employee of Mphasis limited...!!
File Closed successfully.
Process finished with exit code 0
```

Screenshot of Append Operation:



The screenshot shows the Run console in IntelliJ IDEA for the same 'FileHandling' project. The console output displays the execution of a Java program that appends text to a file. The output lines are: the Java command path, the message 'Append done Successfully..', and 'Process finished with exit code 0'.

```
Run: FileHandling x
"C:\Program Files\Java\jdk-11.0.2\bin\java.exe" "-javaagent:C:\Program Files\JetB
Append done Successfully..
Process finished with exit code 0
```

Append Operation on File:

