

blinkit

India's Last Minute App

Outlet Location Type

All

Outlet Size

All

Item Type

- ☐ Baking Goods
- ☐ Breads
- ☐ Breakfast
- ☐ Canned
- ☐ Dairy
- ☐ Frozen Foods
- ☐ Fruits and Vegetables
- ☐ Hard Drinks
- ☐ Health and Hygiene
- ☐ Household
- ☐ Meat
- ☐ Others
- ☐ Seafood
- ☐ Snack Foods
- ☐ Soft Drinks
- ☐ Starchy Foods

\$1.20M

TOTAL SALES



\$141

AVG SALES



8523

NO OF ITEM



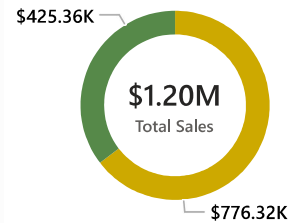
3.9

AVG RATINGS



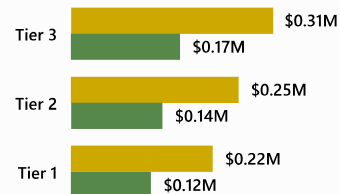
FAT CONTENT

Low Fat Regular

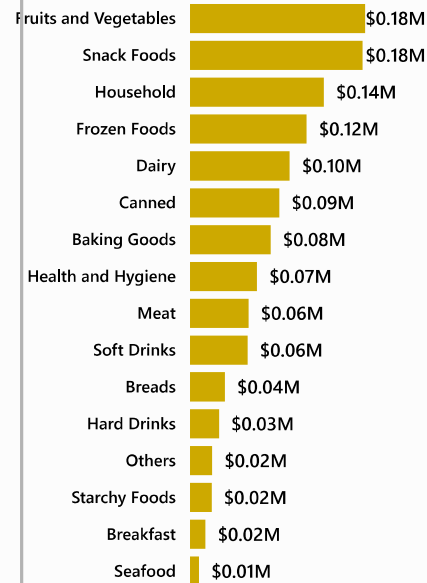


FAT BY OUTLET

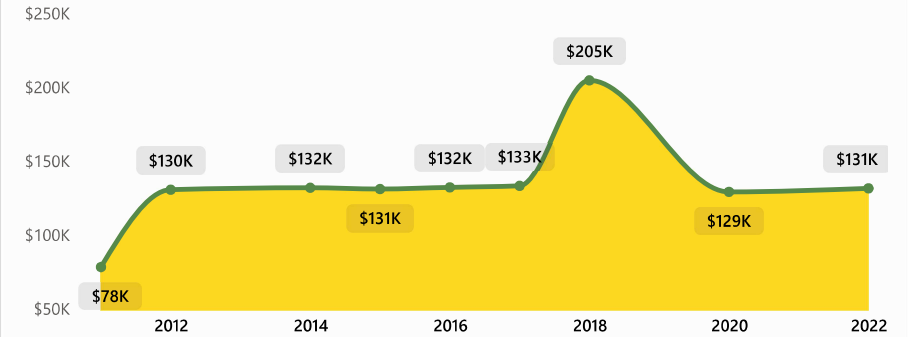
Low Fat Regular



ITEM TYPE

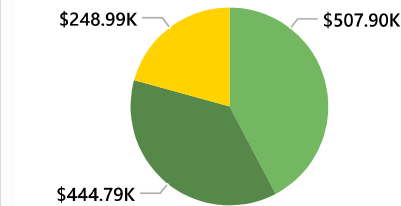


OUTLET ESTABLISHMENT

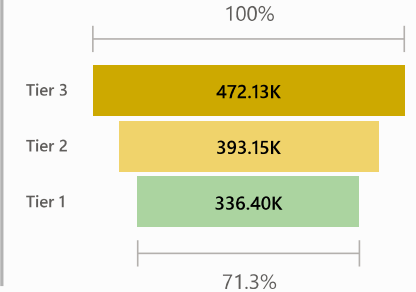


OUTLET SIZE

Medium Small High



OUTLET LOCATION



OUTLET TYPE

Outlet Type	Total Sales	Avg Sales	Avg Ratings	No of Item	Item Visibility
Grocery Store	\$151.94K	\$140	4	1083	0.10
Supermarket Type1	\$787.55K	\$141	4	5577	0.06
Supermarket Type2	\$131.48K	\$142	4	928	0.06
Supermarket Type3	\$130.71K	\$140	4	935	0.06