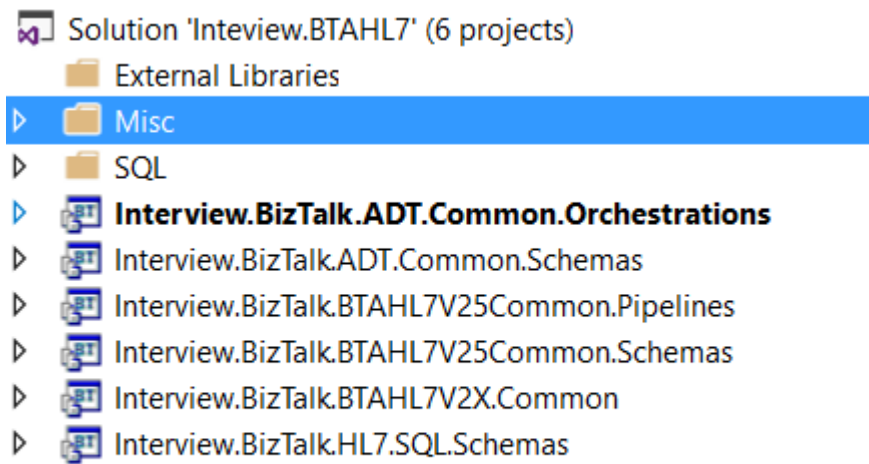
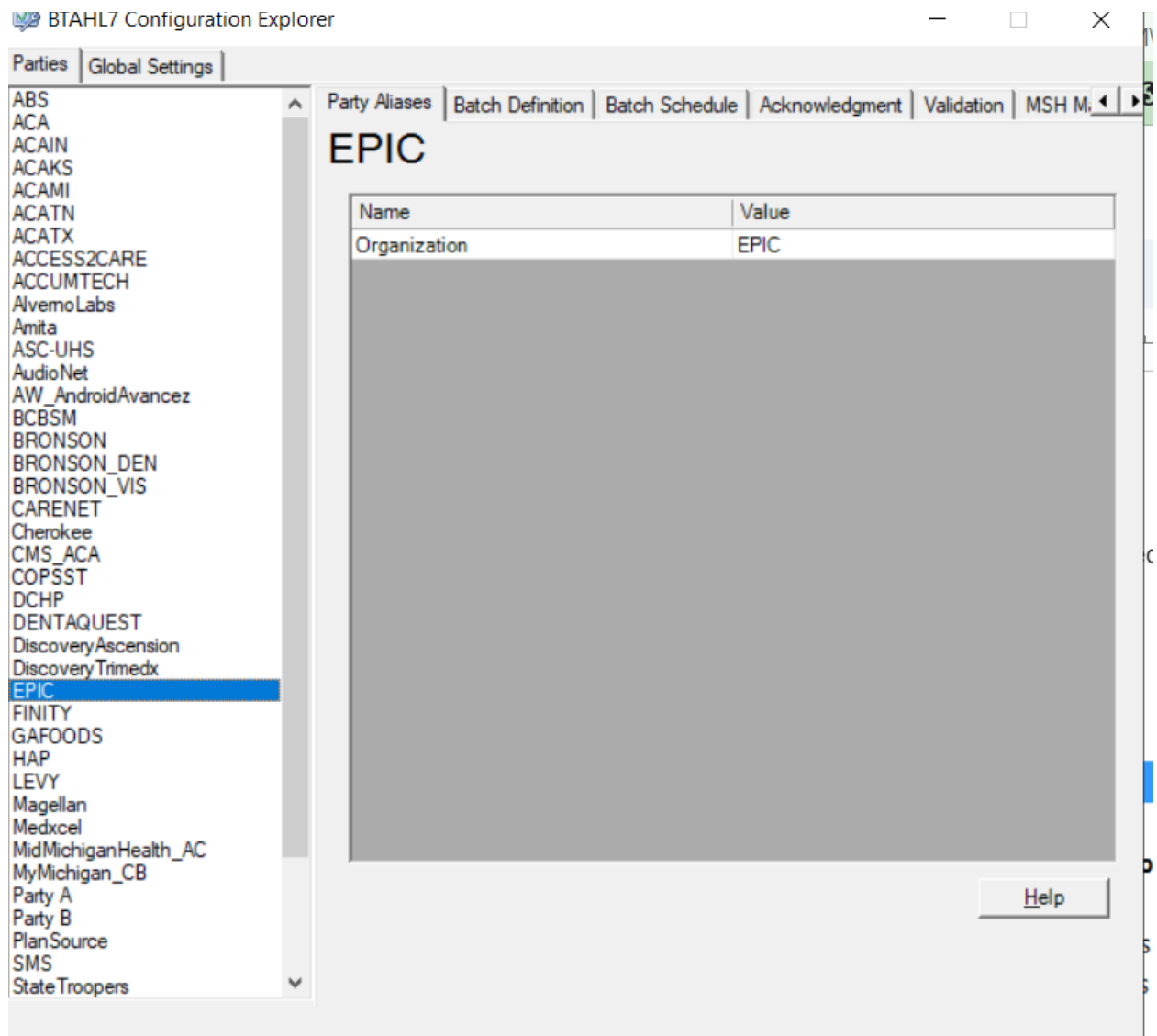


1. Added common HL7 projects ,schemas and developed custom pipelines and Orchestration



2. Configured Sender and receiver parties in BTAHL7ConfigurationExplorer



3. Developed SQL objects and consumed in the BizTalk

```

*/

CREATE PROCEDURE [dbo].[SP_BTS_SET_PATIENT_HL7](
    @Sending_Facility    VARCHAR(50),
    @Message_Type        VARCHAR(10),
    @Patient_ID          VARCHAR(50))

AS
BEGIN



    SET NOCOUNT ON
    SET XACT_ABORT ON

    BEGIN TRY /* BEGIN TRY CATCH */
        BEGIN TRAN
            INSERT INTO [dbo].[Patient](Sending_Facility,Message_Type,Patient_ID,Load_
            VALUES(@Sending_Facility,@Message_Type,@Patient_ID,GETDATE())
        COMMIT TRAN;
    END TRY
    BEGIN CATCH
        IF @@TRANCOUNT > 0 ROLLBACK TRAN;
        BEGIN /* Log Exception */

            declare @Error varchar(100)
            SET @Error = 'Transaction rolled back' +

```

4. Workflow designed for HL7 message processing and database insertion.
5. Deployed BizTalk common HL7 and custom artifacts and created receive and send ports for pick files from the local folder and send to the database.

>  BizTalk HL7 Application
 >  Interview.HL7Test

Name	Status	URI	Transport Type	Receive Port	Receive Handler	Application
RL_Receive_ADT04_File	Enabled	C:\Kapil\Technical...	FILE	RP_Receive_ADT...	BizTalkServerApplic...	Interview.HL7Tes

Name	Status	URI	Transport Type	Handler	Application
SP_HL7_WCF_SQL	Started	mssql://Interview?	WCF-Custom	BizTalkServerApplication	Interview.HL7Test

7 . The test file downloaded from the link below has a few problems that have been corrected and Processed..

<https://blog.interfaceware.com/hl7-message-components/>

60 %

Results

Messages

	Sending_Facility	Message_Type	Patient_ID	Load_DateTime
1	EPICADT	ADT_A04	0493575	2023-05-10 00:43:03.563