

# Test Run Report



## Test Run Overview

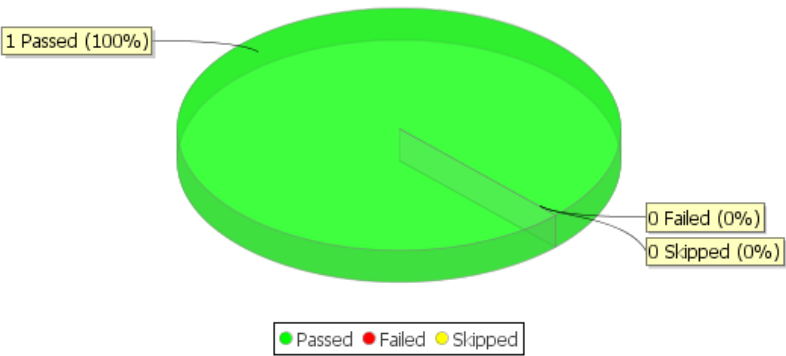
---

Started	01 Jul 2020, 18:05:24
Ended	01 Jul 2020, 18:12:42
Duration (mm:ss)	07:17.321

## Test Results Summary

---

Passed	1
Failed	0
Skipped	0



## Test Case Summary

---

- tests
  - TC 01\_POC.testcase

- successful
- successful

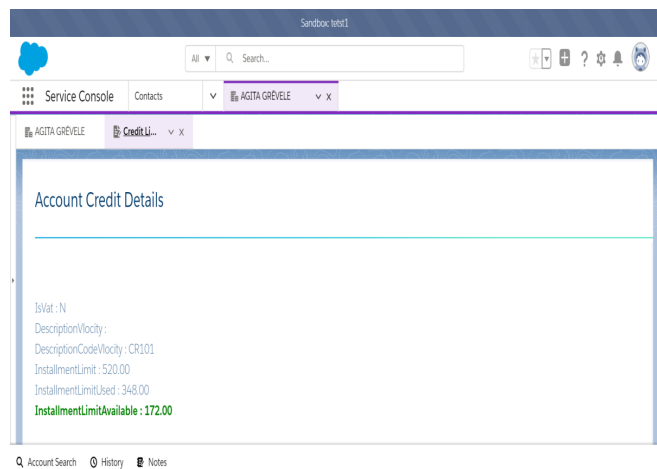
## TC 01\_POC.testcase

### Summary

Started 01 Jul 2020, 18:05:24  
Ended 01 Jul 2020, 18:12:36  
Duration (mm:ss) 07:12.228  
Outcome ● successful

### Output

- Salesforce Connect: Admin (Test) ⌚ 18:05:24(00:00.065)  
Salesforce connection opened successfully. Connection name: Sandbox\_tet, ResultName: Admin, resultScope: Test
- Data Setup ⌚ 18:05:31(00:06.568)  
Loaded 1 rows from Parameter Value Source.
- On Footer page ⌚ 18:05:31(00:06.864)
  - Click the Account Search ⌚ 18:05:55(00:31.134)
- On SF vlocity\_cmt\_\_OmniScriptUniversalPage page with pageobject Vlocity\_cmt\_\_Omni Script Universal Page ⌚ 18:06:00(00:35.340)
  - Set the Account Number field to 11530297 ⌚ 18:06:04(00:39.792)
  - Click the Search Account field ⌚ 18:06:07(00:42.786)
  - Click the Account field ⌚ 18:06:10(00:45.923)
- SOQL Query: select Name from Account where AccountNumber = '{SourceData.AccountNumber}'=>AccountRows ⌚ 18:06:19(00:54.906)
- Set Values: O.AccountName ⌚ 18:06:20(00:56.109)
- Write: {O}=>templates/tet\_testdata.xlsx ⌚ 18:06:23(00:58.747)  
Updated data in excel sheet: Details
- On SF vlocity\_cmt\_\_vlocityCardComponent component in Account view ⌚ 18:06:25(01:00.866)
  - On SF vlocity\_cmt\_\_UniversalCardPage page with pageobject Vlocity\_cmt\_\_universalcardpage ⌚ 18:06:26(01:01.393)
    - Click the Credit Limit button ⌚ 18:06:30(01:05.579)  
Background activity wait successful. Actual duration(seconds): 1.339  
Background activity wait successful. Actual duration(seconds): 0.807
- On SF vlocity\_cmt\_\_OmniScriptUniversalPage page with pageobject Vlocity\_cmt\_\_Omni Script Universal Page ⌚ 18:06:42(01:17.471)
  - Capture Consent Screen ⌚ 18:06:45(01:20.693)



After Screenshot : 2020/07/01 18:06:58

- If: {Values.fields.CaptureConsent.visible = true} ⌚ 18:07:00(01:35.489)
- On SF vlocity\_cmt\_\_OmniScriptUniversalPage page with pageobject Vlocity\_cmt\_\_Omni Script Universal Page ⌚ 18:07:02(01:37.755)

- Reading Installment Limit Available ① 18:07:06(01:41.464)
- Split: ① 18:07:11(01:46.675)  
{InstallmentLimitAvailable.fields.InstallmentLimitAvailable.value}>=>Tokens
- Set Values: O.Creditlimit ① 18:07:11(01:46.725)
- Write: {O}>=>templates/tet\_testdata.xlsx ① 18:07:11(01:46.814)  
Updated data in excel sheet: Details

- On SF vlocity\_cmt\_\_vlocityCardComponent component in Account view ① 18:07:11(01:47.050)

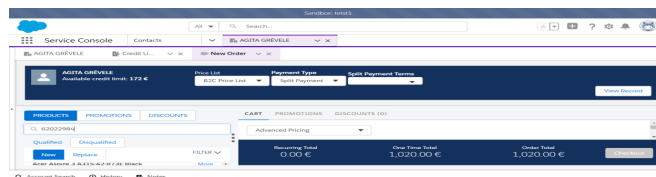
⚠ Failed to navigate to Primary Tab : AGITA GR#VELE. Retrying : Attempt 1

⚠ Failed to navigate to Primary Tab : AGITA GR#VELE. Retrying : Attempt 2

- On SF vlocity\_cmt\_\_UniversalCardPage page with pageobject Vlocity\_cmt\_\_universalcardpage ① 18:07:34(02:09.896)
  - Click the New Order button ① 18:07:38(02:13.458)  
Background activity wait successful. Actual duration(seconds): 0.280  
Background activity wait successful. Actual duration(seconds): 0.279

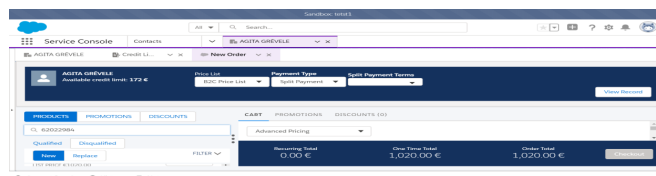
- Sleep for {8} seconds ① 18:07:50(02:25.396)  
Timed sleep successful. Requested duration(seconds): 8, Actual duration(seconds): 8

- On SF vlocity\_cmt\_\_HybridCPQ page with pageobject Vlocity\_cmt\_\_Hybrid CPQ ① 18:07:58(02:33.481)
  - Set the Search field to 62022984 ① 18:08:01(02:36.288)
  - Adding Product ① 18:08:05(02:40.992)
    - With Products List rows {1} ① 18:08:05(02:41.084)
    - Click the Add To Cart button ① 18:08:10(02:45.812)
    - Reading Product Name ① 18:08:15(02:50.986)



After Screenshot : 2020/07/01 18:08:23

- Reading Product Price ① 18:08:25(03:00.331)



After Screenshot : 2020/07/01 18:08:32

- Set Values: O.Cost ① 18:08:34(03:09.249)
- Write: {O}>=>templates/tet\_testdata.xlsx ① 18:08:34(03:09.323)  
Updated data in excel sheet: Details
- Set Values: O.ProductName ① 18:08:34(03:09.514)
- Write: {O}>=>templates/tet\_testdata.xlsx ① 18:08:34(03:09.570)  
Updated data in excel sheet: Details
- Adding Insurance ① 18:08:34(03:09.753)
  - Click the Insurance button ① 18:08:34(03:09.838)
  - Click the Show Actions button ① 18:08:39(03:14.690)  
Background activity wait successful. Actual duration(seconds): 0.282
  - Click the Configure button ① 18:08:44(03:19.922)  
Background activity wait successful. Actual duration(seconds): 0.795
  - Set the Insurance Term select to 12 Months ① 18:08:50(03:25.988)
  - Click the Close button ① 18:08:53(03:28.671)  
Background activity wait successful. Actual duration(seconds): 3.901
- Adding Warranty ① 18:09:00(03:35.273)
  - Click the Warranty button ① 18:09:00(03:35.355)

- Click the Show Actions button  
Background activity wait successful. Actual duration(seconds): 1.836 ⌚ 18:09:05(03:40.362)
- Click the Configure button  
Background activity wait successful. Actual duration(seconds): 0.273 ⌚ 18:09:11(03:47.219)
- Set the Warranty Term select to 12 Months ⌚ 18:09:17(03:52.675)
- Click the Close button  
Background activity wait successful. Actual duration(seconds): 0.272 ⌚ 18:09:20(03:55.330)

- Adding Payment terms ⌚ 18:09:23(03:58.313)
  - Click the Payment Terms button  
Background activity wait successful. Actual duration(seconds): 1.341 ⌚ 18:09:23(03:58.410)

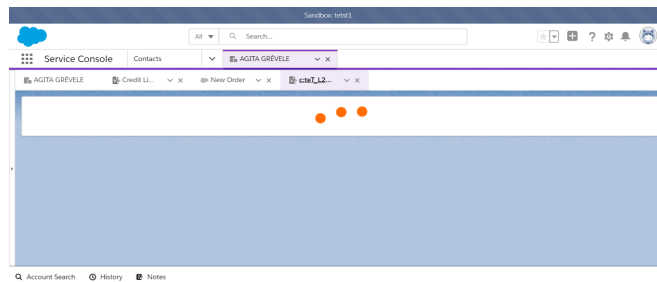
- With Split Payment Terms List rows {4} ⌚ 18:09:29(04:05.061)

- Click the Term Value field ⌚ 18:09:34(04:09.751)

- Click the Checkout button ⌚ 18:09:39(04:14.571)

- On OrderSummary page ⌚ 18:09:51(04:26.743)

- Reading Down Payment ⌚ 18:09:51(04:27.131)



After Screenshot : 2020/07/01 18:09:52

- Set Values: O.DownPaymentMonth ⌚ 18:09:53(04:29.217)

- Write: {O}=>templates/tet\_testdata.xlsx  
Updated data in excel sheet: Details ⌚ 18:09:56(04:31.479)

- On OrderSummary page ⌚ 18:09:56(04:31.660)

- Click the Next  
Background activity wait successful. Actual duration(seconds): 0.264 ⌚ 18:09:56(04:31.905)  
Background activity wait successful. Actual duration(seconds): 6.882

- With SelectDeliveryOptionsList row ⌚ 18:10:04(04:40.078)

- Check the Checkbox ⌚ 18:10:06(04:41.307)

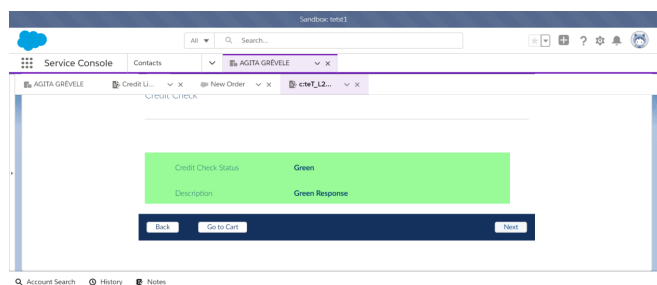
- Click the Next  
Background activity wait successful. Actual duration(seconds): 0.790 ⌚ 18:10:18(04:53.857)  
Background activity wait successful. Actual duration(seconds): 4.328

- Set the Delivery Address to Delivery Address ⌚ 18:10:24(05:00.170)

- Click the Next  
Background activity wait successful. Actual duration(seconds): 0.273 ⌚ 18:10:27(05:02.548)  
Background activity wait successful. Actual duration(seconds): 11.364

- On SF teT\_L2OOrderCheckoutEnglish Aura component ⌚ 18:10:42(05:17.322)

- Read Credit Status ⌚ 18:10:46(05:21.377)

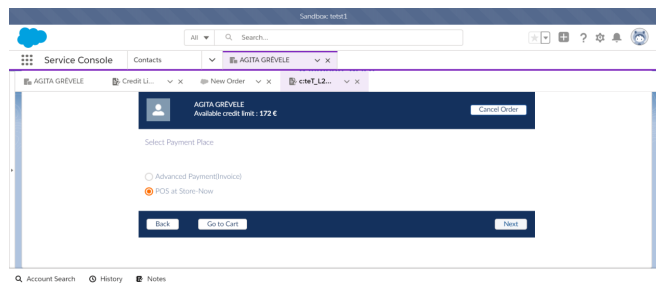


After Screenshot : 2020/07/01 18:10:47

- Set Values: O.CheckCreditStatus ⌚ 18:10:48(05:23.733)

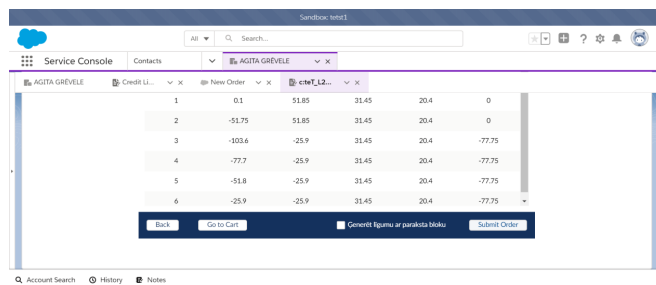
- Write: {O}=>templates/tet\_testdata.xlsx  
Updated data in excel sheet: Details ⌚ 18:10:48(05:23.886)

- On OrderSummary page
  - Click the Next
    - Background activity wait successful. Actual duration(seconds): 0.267
    - Background activity wait successful. Actual duration(seconds): 2.217
  - Click the Next



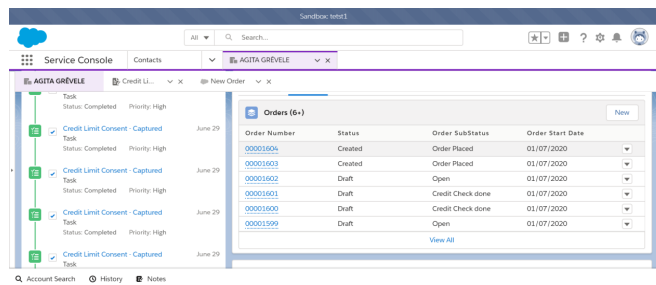
Before Screenshot : 2020/07/01 18:10:55  
 Background activity wait successful. Actual duration(seconds): 0.273  
 Background activity wait successful. Actual duration(seconds): 17.112

- Sleep for {8} seconds
  - Timed sleep successful. Requested duration(seconds): 8, Actual duration(seconds): 8
- On SF vlocity\_cmt\_\_vlocityLWComniWrapper Aura component
  - Click the Payment Schedule button
- On OrderSummary page
  - Click the Submit Order



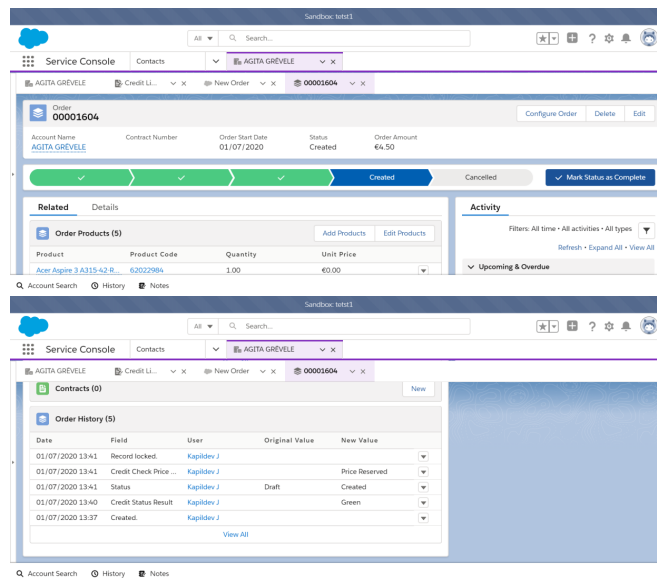
Before Screenshot : 2020/07/01 18:11:33  
 Background activity wait successful. Actual duration(seconds): 0.282  
 Background activity wait successful. Actual duration(seconds): 5.133

- Click the Go To Account
  - Background activity wait successful. Actual duration(seconds): 1.528
- On SF Related List (Account : Orders) component in Account (Consumer) view
  - With Orders rows {1}
    - Populated the row elements.
    - The row locator matched 1 row.
  - Reading Order Number



After Screenshot : 2020/07/01 18:11:55

- Click the Order Number field
- On SF Order View screen
  - Capturing Order Summary Screen



After Screenshot : 2020/07/01 18:12:28

- Set Values: O.OrderNumber
- Write: {O}=>templates/tet\_testdata.xlsx  
Updated data in excel sheet: Details

Salesforce Connection closed successfully. Name: Admin

① 18:12:36(07:11.929)

① 18:12:36(07:12.041)