

01234

LO
90

Deep Blue Water

Username

Password

Login

new here?

Register

22:00

40
30

Deep Blue water

Temp

Wind
Speed


Visibilit

Water
Temp

Wave
height

Currents

Tide



Dive
Planner

check
list

Sitt

Checkliste Screen

11:24

Check List

equipment


- | | | |
|----------------------------------|----------------------------------|--|
| <input type="checkbox"/> Mask | <input type="checkbox"/> Tank | <input checked="" type="checkbox"/> Fins |
| <input type="checkbox"/> wetsuit | <input type="checkbox"/> Glasses | |

Safety

- | | | |
|-----------------------------------|------------------------------|--------------------------------|
| <input type="checkbox"/> Dive Flg | <input type="checkbox"/> FAK | <input type="checkbox"/> Watch |
| <input type="checkbox"/> E-Signal | <input type="checkbox"/> Com | |

Documentation

personal



Dive Planner

Where?

? Drop Down

? search bar, ? map?

When?

TT.MM.YY

200M

20min





☐ Recreational

☒ Technical

creat
E-List

CL

44°
23°



12:00

Settings

Profile



Theme



Notification



Logout

