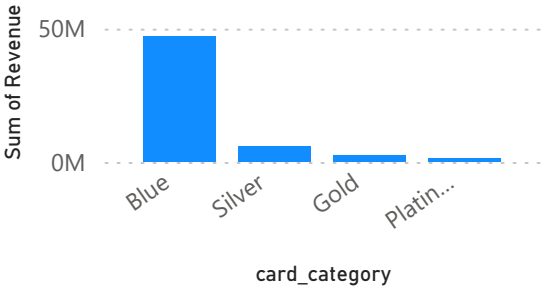


Sum of Revenue by card\_category



week_num2	Previous_week_revenue	current_week_revenue	wow_revenue
53	933134	1201601	28.8%
52	1070439	933134	-12.8%
51	1026549	1070439	4.3%
50	980152	1026549	4.7%
49	1008777	980152	-2.8%
48	1047120	1008777	-3.7%
47	1078915	1047120	-2.9%
46	1094927	1078915	-1.5%
45	1063063	1094927	3.0%
44	934631	1063063	13.7%
43	1080205	934631	-13.5%
42	982974	1080205	9.9%
41	994114	982974	-1.1%
40	994184	994114	-0.0%
39	1117638	994184	-11.0%

# Credit Card Transaction Report

Revenue	Amount	Total Interest	Count
57M	46M	8.0M	667K

card_category	Sum of Revenue	Sum of total_trans_amt	Sum of interest_earned
Blue	47188612	37840749	66,14,172.62
Gold	2533682	2091362	3,84,755.16
Platinum	1135608	953314	1,61,629.05
Silver	5659109	4647596	8,21,922.98
Total	56517011	45533021	79,82,479.81

Q4Q3Q2Q1

LowMedHigh

week\_start\_date

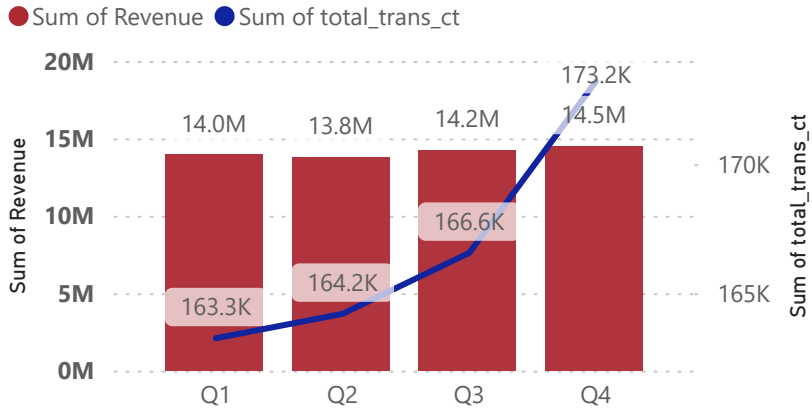
All

F

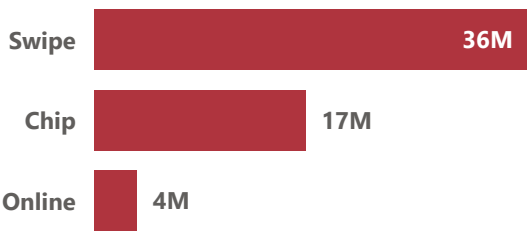
M

GoldSilverBluePlatinum

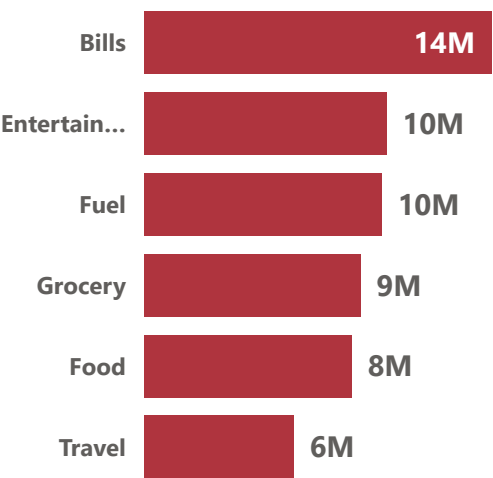
QTR Revenue and Total trans Count



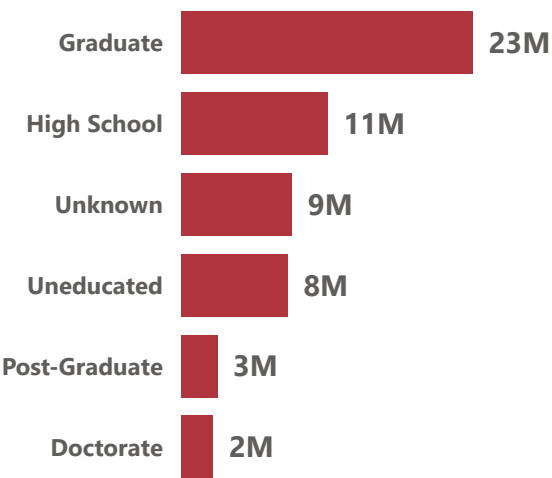
Revenue by customer\_job



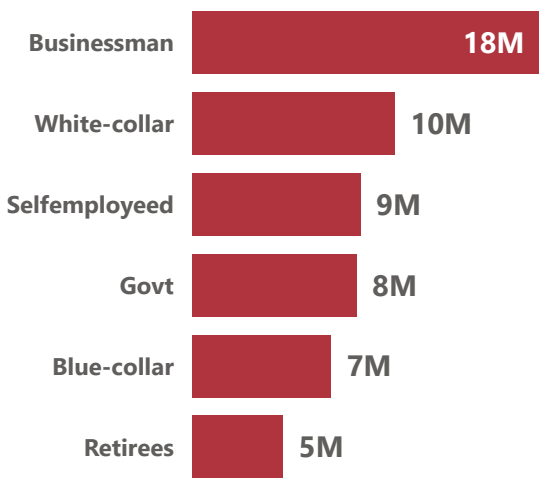
Revenue by exp\_type



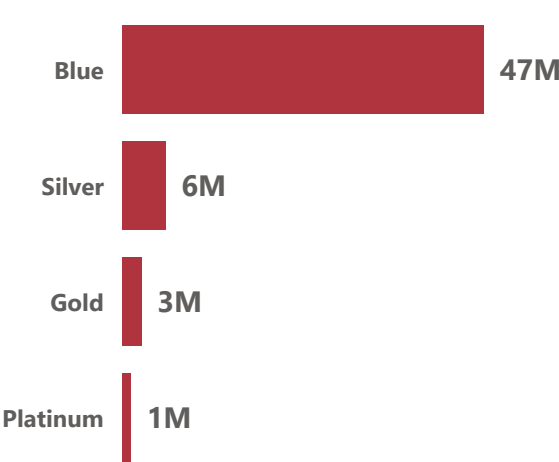
Revenue by education\_level



Revenue by customer\_job



Revenue by card\_category



# Credit Card Customer Report

Revenue

57M

Income

588M

Total Interest

8.0M

CSS

3.19

M

31M

F

26M

Q4

Q3

Q2

Q1

Gold

Silver

Blue

Platinum

week\_start\_date

All

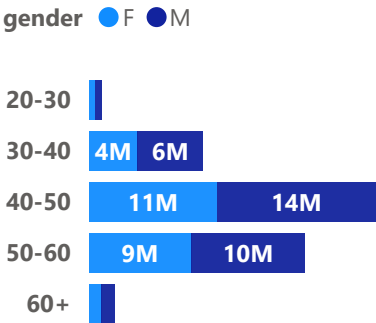
Swipe

Online

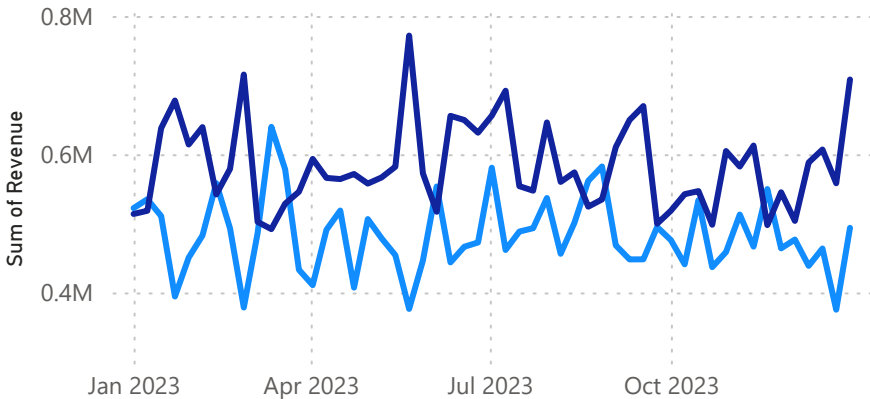
Chip

customer_job	Sum of Revenue	Sum of interest_earned	Sum of income
Blue-collar	7040606	9,67,751.42	73516911
Businessman	17697472	25,84,604.01	190350431
Govt	8335534	11,82,230.84	90834727
Retirees	4617448	6,41,692.22	49619308
Selfemployed	8542826	11,41,510.40	77659931
White-collar	10283124	14,64,690.92	105618475
Total	56517011	79,82,479.81	587599783

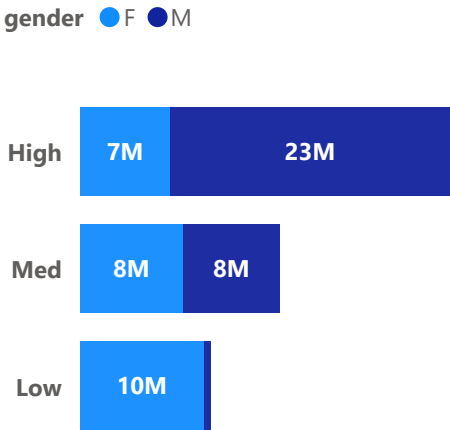
Revenue by Age



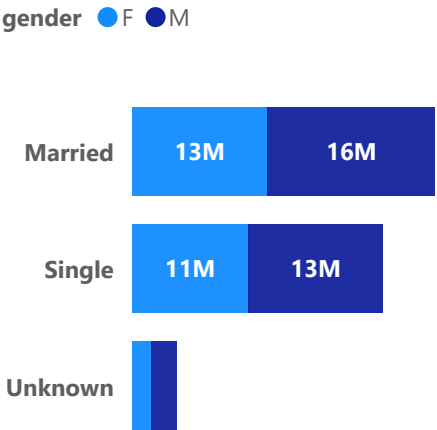
Revenue by Week



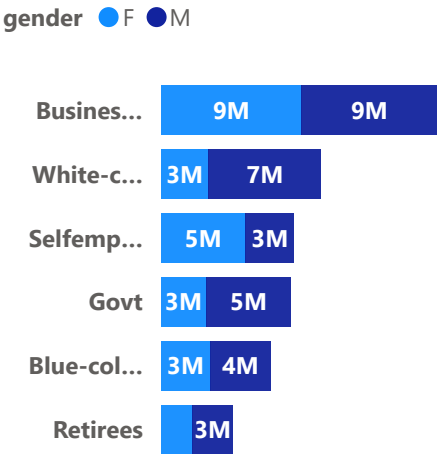
Revenue by Income



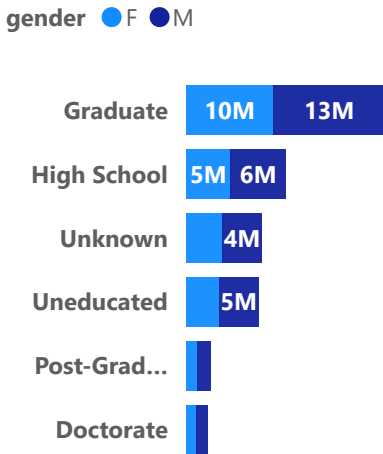
Revenue by Income



Revenue by Customer\_Job



Revenue by Education\_level



Top 5 State

