

# Summary

Archive\_Date

31/01/2018



31/03/2021



Case\_Type

All



Specialty\_Name

All



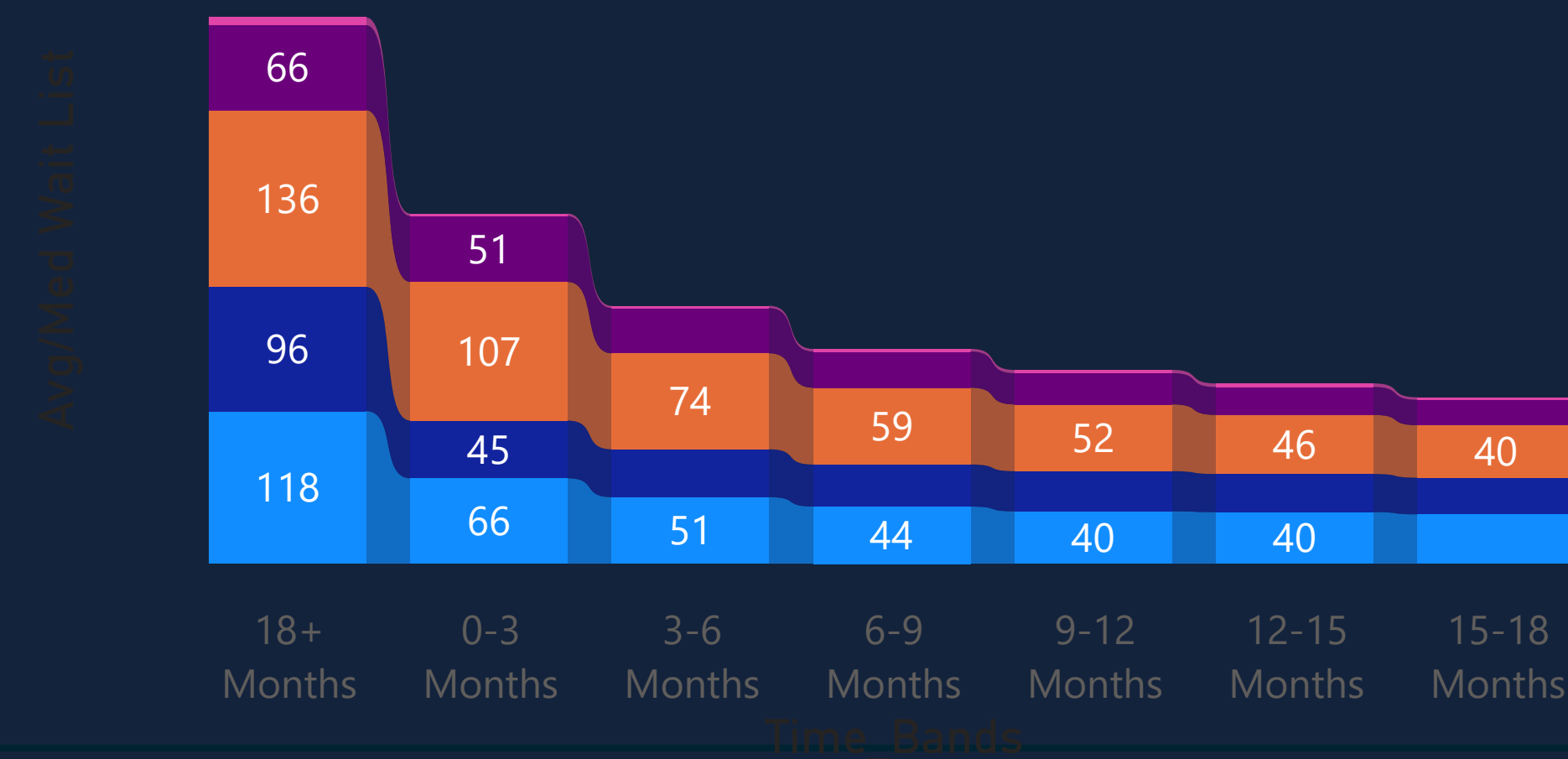
Average

Median

## Key Indicator - Patient Wait List (Average)

### Avg/Med Wait List by Time Bands and Age Profile

Age\_Profile ● 0-15 ● 0-15 ● 16-64 ● 65+ ● No Inputs



### Top 5 Specialty

(Blank)

80.21

Ophthalmology

36.02

Paed Orthopaedic

34.58

Paediatric Respiratory Medicine

36.19

Pain Relief

### Avg/Med by Case Type

11.74894... (10.62%)

18.6... (1...)

54

Overall

Case\_Type

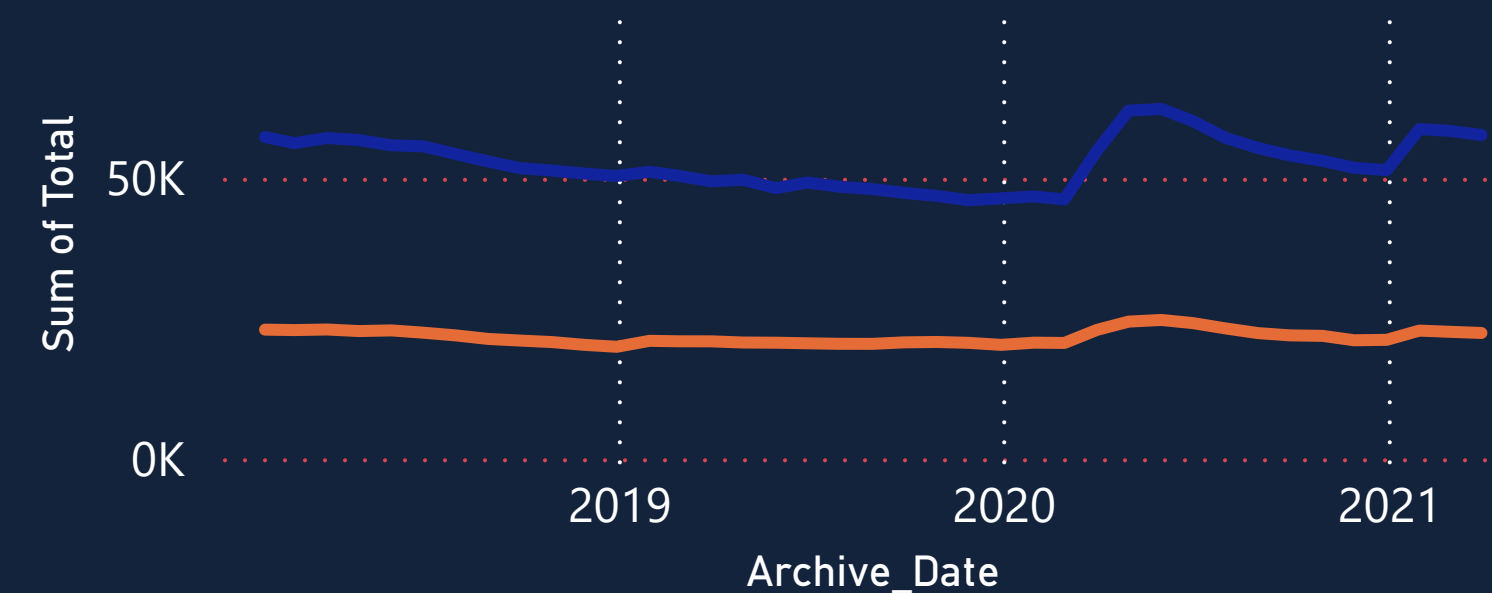
● Outpatient

● Day Case

● Inpatient

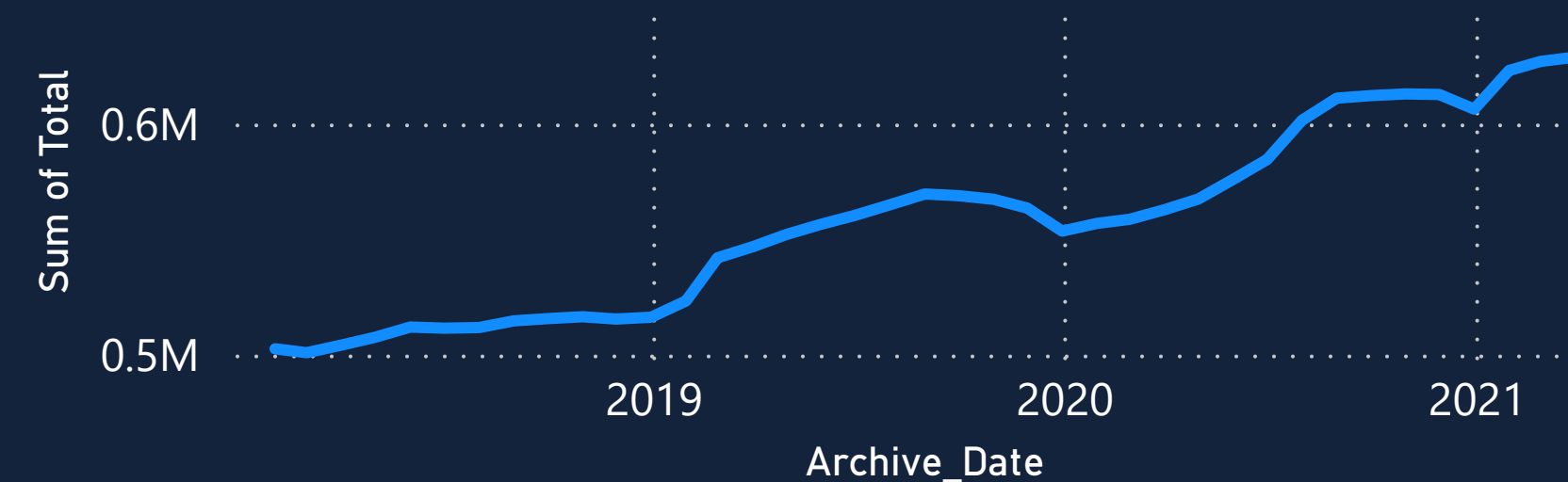
80.2107... (72.49%)

Case\_Type ● Day Case ● Inpatient



### Sum of Total by Archive\_Date and Case\_Type

Case\_Type ● Outpatient



# Detailed View



Archive\_Date

31/01/2018

31/03/2021



Case\_Type

All

Specialty\_Name

All

Age\_Profile

All

Time\_Bands

All

| Archive_Date               | Day Case | Inpatient | Outpatient | Total    |
|----------------------------|----------|-----------|------------|----------|
| <div>31 January 2018</div> |          | 57267     | 22937      | 502482   |
|                            |          |           |            | 502482   |
| <div>0-15</div>            |          |           |            | 82148    |
| 0-3 Months                 |          |           |            | 22613    |
| 12-15 Months               |          |           |            | 6225     |
| 15-18 Months               |          |           |            | 5224     |
| 18+ Months                 |          |           |            | 13869    |
| 3-6 Months                 |          |           |            | 13959    |
| 6-9 Months                 |          |           |            | 11275    |
| 9-12 Months                |          |           |            | 8983     |
| <div>16-64</div>           |          |           |            | 309766   |
| 0-3 Months                 |          |           |            | 91877    |
| 12-15 Months               |          |           |            | 22436    |
| 15-18 Months               |          |           |            | 18875    |
| 18+ Months                 |          |           |            | 44280    |
| 3-6 Months                 |          |           |            | 56096    |
| 6-9 Months                 |          |           |            | 42899    |
| 9-12 Months                |          |           |            | 33303    |
| <div>65+</div>             |          |           |            | 110543   |
| 0-3 Months                 |          |           |            | 33516    |
| 12-15 Months               |          |           |            | 7583     |
| 15-18 Months               |          |           |            | 6650     |
| 18+ Months                 |          |           |            | 15238    |
| Total                      | 2059882  | 845348    | 21735739   | 24640969 |