



BANK LOAN REPORT | SUMMARY

Total Loan Application

38.6K

MTD

4.3K

MoM

6.9%

Total Funded Amount

\$435.8M

MTD

\$54.0M

MoM

13.0%

Total Amount Received

\$473.1M

MTD

\$58.1M

MoM

15.8%

Avg Interest Rate

12.05%

MTD

12.4%

MoM

3.5%

Avg DTI

13.33%

MTD

13.7%

MoM

2.7%

Summary

Overview

Details

Purpose

All

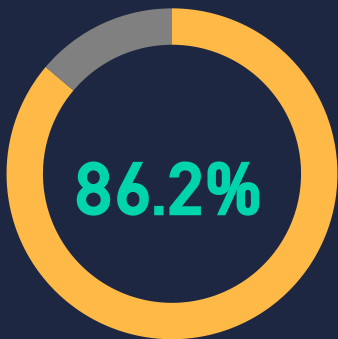
Grade

All

State

All

GOOD LOAN ISSUED



Good Loan Application

33K

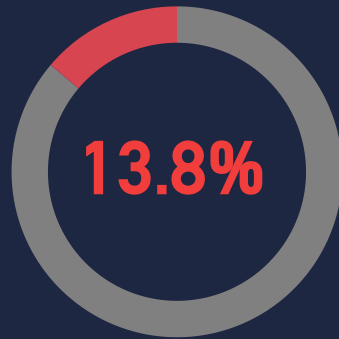
Good Loan Funded Amount

370M

Good Loan Total Received

436M

BAD LOAN ISSUED



Bad Loan Application

5K

Bad Loan Funded Amount

66M

Bad Loan Total Received

37M

LOAN STATUS

loan_status	Total Loan Applications	Total Funded Amount	Total Amount Received	MTD Funded Amount	MTD Amount Received	Avg Interest Rate	Avg DTI
Fully Paid	32145	\$35,13,58,350	\$41,15,86,256	\$4,13,02,025	\$4,78,15,851	11.64%	13.17%
Charged Off	5333	\$6,55,32,225	\$3,72,84,763	\$87,32,775	\$53,24,211	13.88%	14.00%
Current	1098	\$1,88,66,500	\$2,41,99,914	\$39,46,625	\$49,34,318	15.10%	14.72%
Total	38576	\$43,57,57,075	\$47,30,70,933	\$5,39,81,425	\$5,80,74,380	12.05%	13.33%



BANK LOAN REPORT | OVERVIEW

Total Loan Application

38.6K

MTD

4.3K

MoM

6.9%

Total Funded Amount

\$435.8M

MTD

\$54.0M

MoM

13.0%

Total Amount Received

\$473.1M

MTD

\$58.1M

MoM

15.8%

Avg Interest Rate

12.05%

MTD

12.4%

MoM

3.5%

Avg DTI

13.33%

MTD

13.7%

MoM

2.7%

Summary

Overview

Details

Select Measure

Total Loan Applications

Good vs. Bad Loan

All

Grade

All

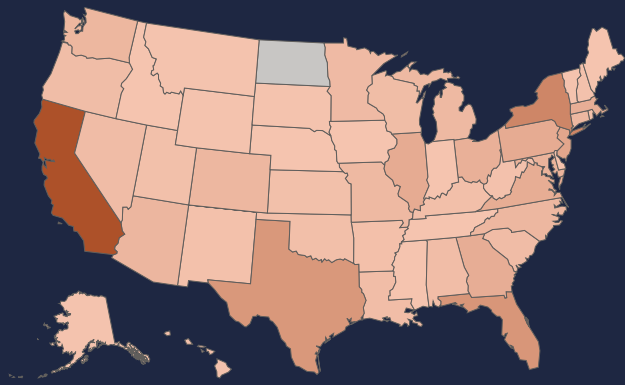
State

All

Total Loan Applications by Month

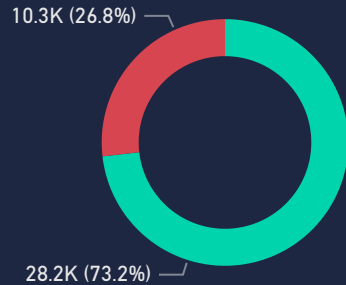


Total Loan Applications by State

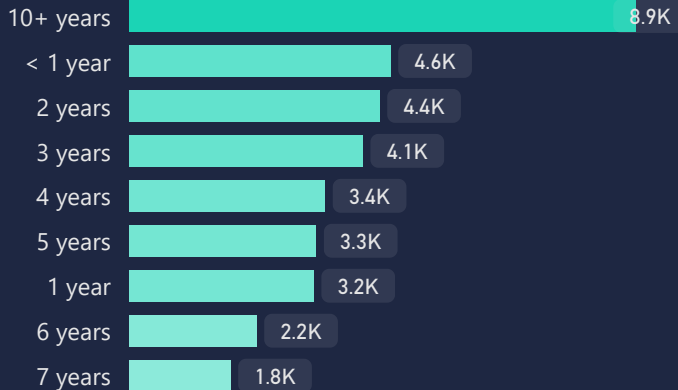


Total Loan Applications by term

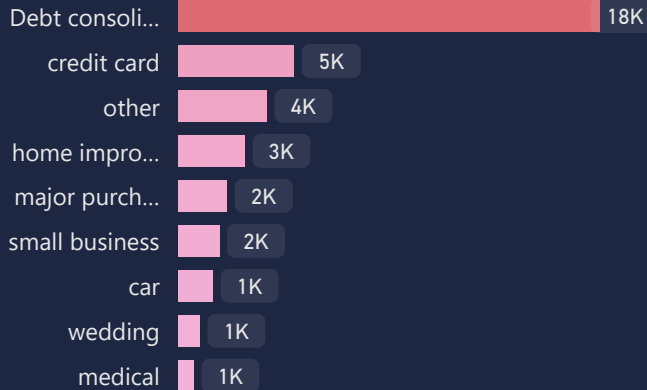
36 months 60 months



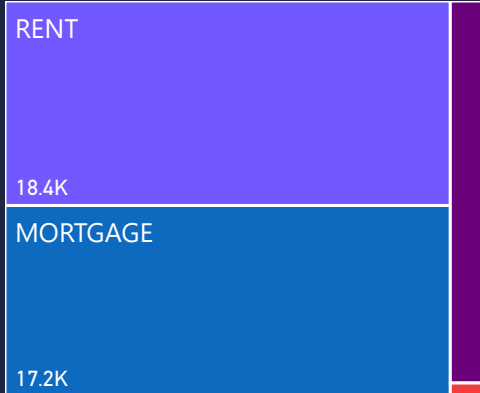
Total Loan Applications by Employee Length



Total Loan Applications by purpose



Total Loan Applications by Home Ownership





BANK LOAN REPORT | DETAILS

Total Loan Application

38.6K

MTD

4.3K

MoM

6.9%

Total Funded Amount

\$435.8M

MTD

\$54.0M

MoM

13.0%

Total Amount Received

\$473.1M

MTD

\$58.1M

MoM

15.8%

Avg Interest Rate

12.05%

MTD

12.4%

MoM

3.5%

Avg DTI

13.33%

MTD

13.7%

MoM

2.7%

Summary

Overview

Details

Good vs. Bad Loan

All



Grade

All



State

All



ID	Purpose	Home Ownership	Grade	Sub Grade	Issue Date	Funded Amount	Interest Rate	Sum of installment	Amount Collection
1077501	credit card	RENT	B	B2	11 December 2021	\$5,000	0.11	162.87	\$5,863
1077430	car	RENT	C	C4	11 February 2021	\$2,500	0.15	59.83	\$1,009
1077175	small business	RENT	C	C5	11 December 2021	\$2,400	0.16	84.33	\$3,006
1076863	other	RENT	C	C1	11 December 2021	\$10,000	0.13	339.31	\$12,232
1075358	other	RENT	B	B5	11 December 2021	\$3,000	0.13	67.79	\$3,513
1075269	wedding	RENT	A	A4	11 December 2021	\$5,000	0.08	156.46	\$5,632
1072053	car	RENT	E	E1	01 January 2021	\$3,000	0.19	109.43	\$3,939
1071795	small business	OWN	F	F2	11 December 2021	\$5,600	0.21	152.39	\$646
1071570	other	RENT	B	B5	11 December 2021	\$5,375	0.13	121.45	\$1,476
1070078	Debt consolidation	OWN	C	C3	11 December 2021	\$6,500	0.15	153.45	\$7,678
1069971	major purchase	MORTGAGE	A	A1	11 December 2021	\$3,600	0.06	109.57	\$3,785
1069908	Debt consolidation	OWN	B	B5	11 December 2021	\$12,000	0.13	402.54	\$13,948
1069866	credit card	RENT	B	B1	11 December 2021	\$3,000	0.10	96.68	\$3,480
1069799	Debt consolidation	MORTGAGE	B	B3	11 December 2021	\$4,000	0.12	132.31	\$4,486
1069759	Debt consolidation	RENT	D	D1	11 December 2021	\$1,000	0.16	35.31	\$1,271
1069742	Debt consolidation	RENT	A	A1	11 December 2021	\$9,200	0.06	280.01	\$9,460
1069740	Debt consolidation	RENT	C	C4	11 December 2021	\$20,250	0.15	484.63	\$27,679
1069710	credit card	OWN	B	B3	11 December 2021	\$10,000	0.12	330.76	\$11,907
1069700	Debt consolidation	RENT	B	B3	11 December 2021	\$10,000	0.12	330.76	\$11,541
1069697	credit card	MORTGAGE	B	B1	11 December 2021	\$15,000	0.10	483.38	\$15,824
1069657	other	RENT	D	D2	11 December 2021	\$5,000	0.17	123.65	\$1,609
1069639	Debt consolidation	RENT	C	C5	11 December 2021	\$7,000	0.16	170.08	\$10,111