

₹142M

Revenue

350K

Sum of Qty

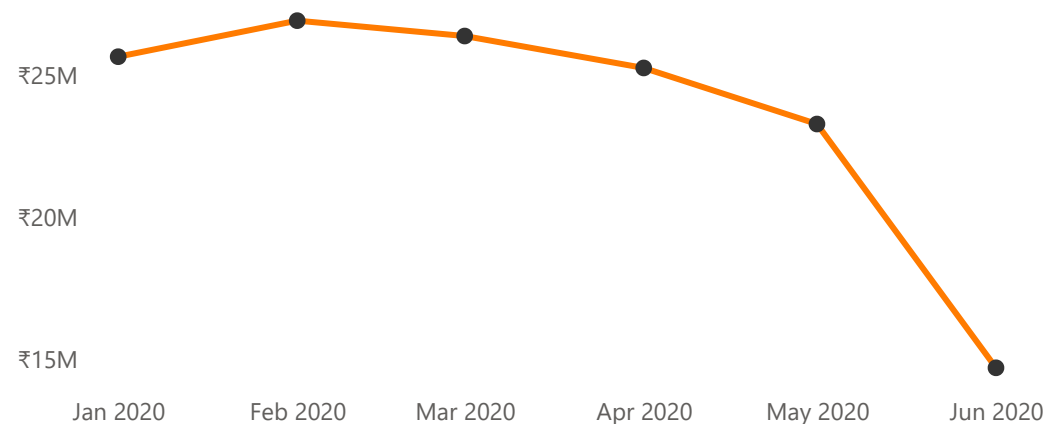
₹2.1M

Total Profit margin

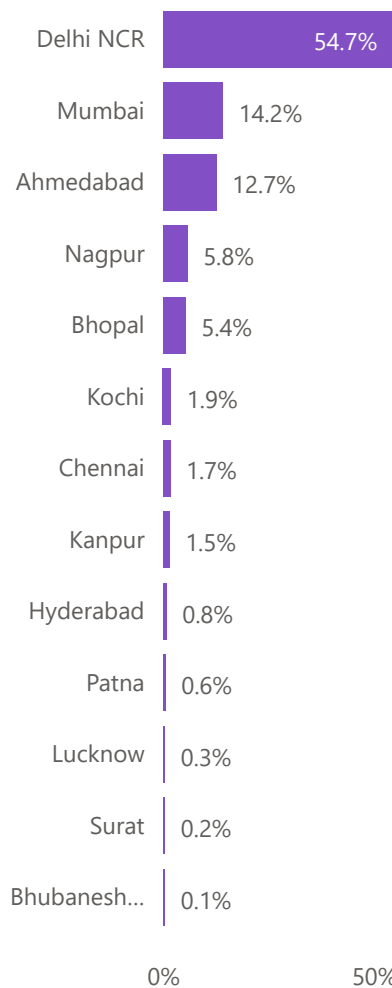
Brick & M... E-Commerce



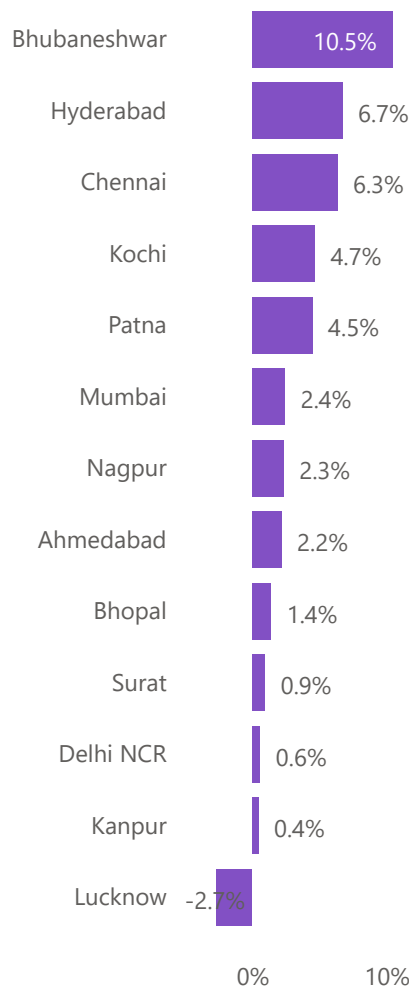
Revenue Trend



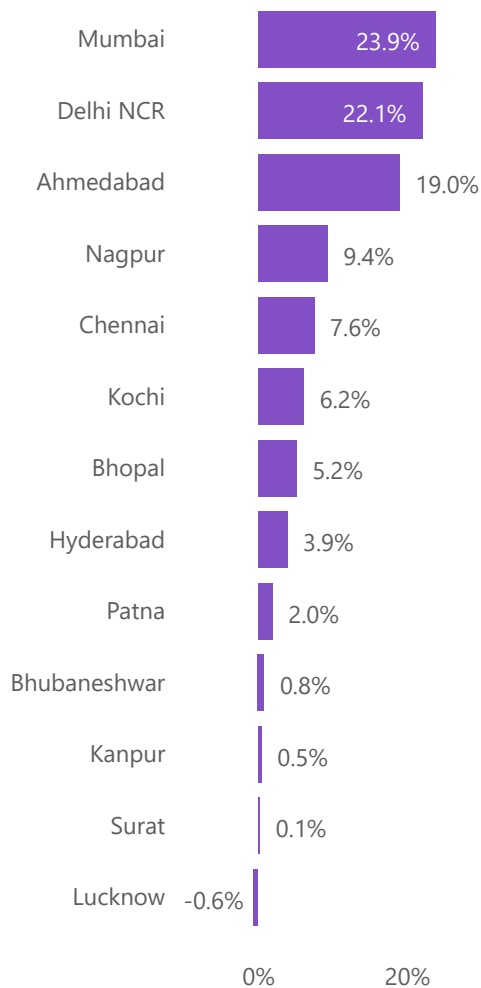
Revenue % By Market



Profit % By Market



Profit Contribution % By Market



custmer_name	Revenue	Revenue Contribution %	Profit margin contribution %	Profit margin %
Acclaimed Stores	₹3,116,384.00	2.2%	6.1%	4.0%
All-Out	₹713,953.00	0.5%	1.6%	4.5%
Atlas Stores	₹2,189,613.00	1.5%	2.1%	2.0%
Control	₹4,182,662.00	2.9%	2.5%	1.2%
Electricalsara Stores	₹65,641,977.00	46.2%	11.9%	0.4%
Electricalsbea Stores	₹50,940.00	0.0%	0.4%	15.6%
Electricalslance Stores	₹142,742.00	0.1%	0.2%	3.5%
Electricalslytical	₹5,537,904.00	3.9%	1.3%	0.5%
Electricalsocity	₹2,520,938.00	1.8%	3.3%	2.7%
Electricalsopedia Stores	₹995,764.00	0.7%	2.9%	5.9%
Total	₹142,224,545.00	100.0%	100.0%	1.4%

₹142M

Revenue

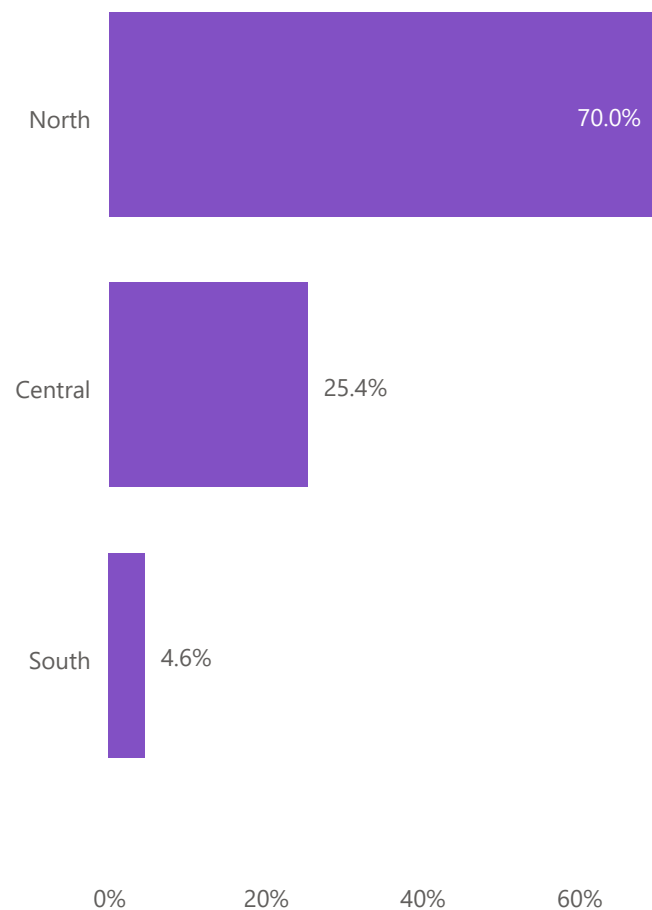
350K

Sum of Qty

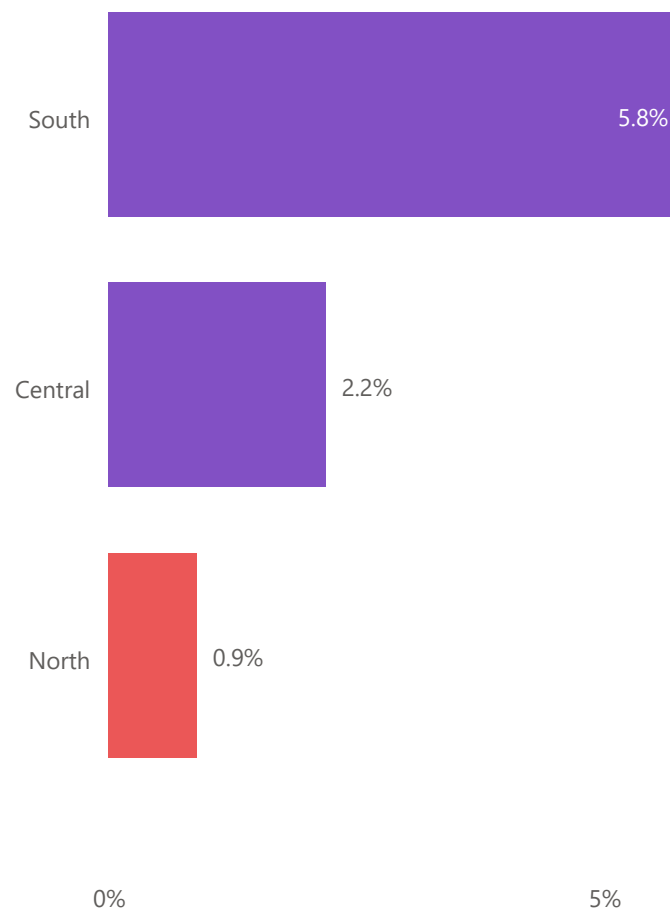
₹2.1M

Total Profit margin

Revenue Contribution % By Zone



Profit Margin % By Zone

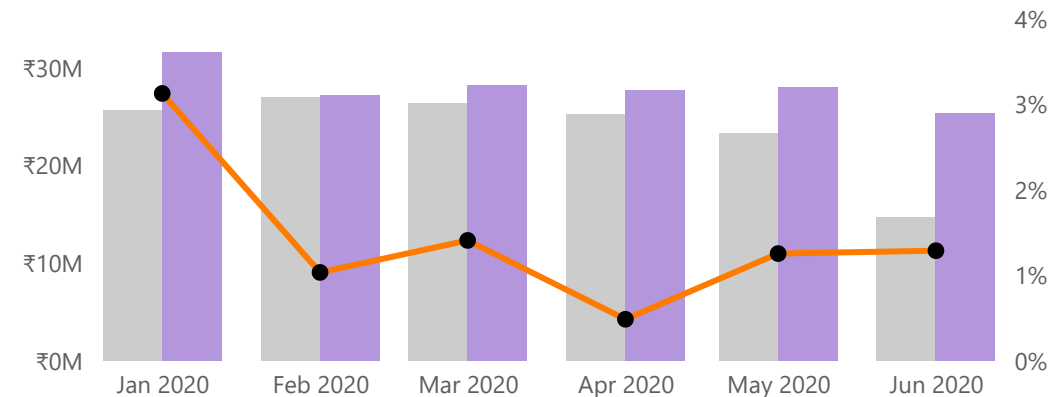


2017	2018	2019	2020		
Jan 2020	Feb 2020	Mar 2020	Apr 2020	May 2020	Jun 2020

2.0%

Revenue Trend

Revenue Revenue LY Profit margin %



custmer_name	Revenue	Revenue Contribution %	Profit margin contribution %	Profit margin %
Acclaimed Stores	₹3,116,384.00	2.2%	6.1%	4.0%
All-Out	₹713,953.00	0.5%	1.6%	4.5%
Atlas Stores	₹2,189,613.00	1.5%	2.1%	2.0%
Control	₹4,182,662.00	2.9%	2.5%	1.2%
Electricalsara Stores	₹65,641,977.00	46.2%	11.9%	0.4%
Electricalsbea Stores	₹50,940.00	0.0%	0.4%	15.6%
Electricalslance Stores	₹142,742.00	0.1%	0.2%	3.5%
Electricalslytical	₹5,537,904.00	3.9%	1.3%	0.5%
Electricalsociety	₹2,520,938.00	1.8%	3.3%	2.7%
Electricalsopedia Stores	₹995,764.00	0.7%	2.9%	5.9%
Total	₹142,224,545.00	100.0%	100.0%	1.4%