

HR ANALYTICS DASHBOARD

Employee Count ATTRITION % ATTRITION ACTIVE EMPLOYEE.. Avg. Age

1,470

237

16.12%

1,233

37

Education
All

ATTRITION GENDER

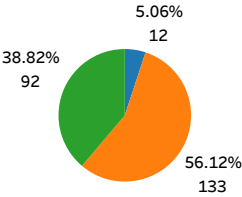
Female

87

Male

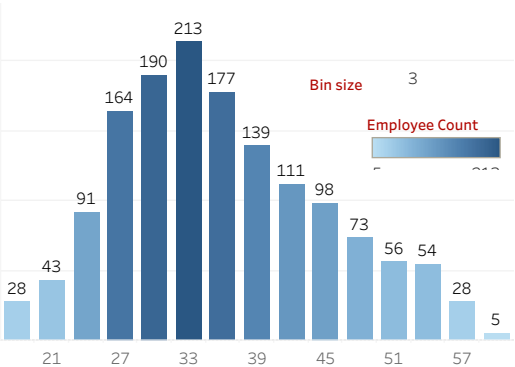
150

Department Attrition



Department
HR
R&D
Sales

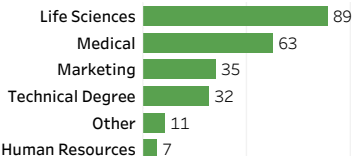
No of Employee by Age Group



Satisfaction Rating

Job Role	Job Satisfaction				Grand T..
	1	2	3	4	
Healthcare ..	26	19	43	43	131
Human Res..	10	16	13	13	52
Laboratory ..	56	48	75	80	259
Manager	21	21	27	33	102
Manufactur..	26	32	49	38	145
Research Di..	15	16	27	22	80
Research Sc..	54	53	90	95	292
Sales Execu..	69	54	91	112	326
Sales Repre..	12	21	27	23	83
Grand Total	289	280	442	459	1,470

Education Field wise Attrition



Attrition Rate by Gender for Different Age Group

