

# blinkit

India's Last Minute App

Outlet Location Type

All

Outlet Size

All

Item Type

All

\$1.20M

TOTAL SALES



\$141

AVG SALES



8523

NO OF ITEMS



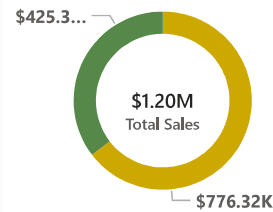
3.9

AVG RATING



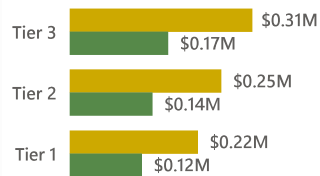
## FAT CONTENT

Low Fat Regular

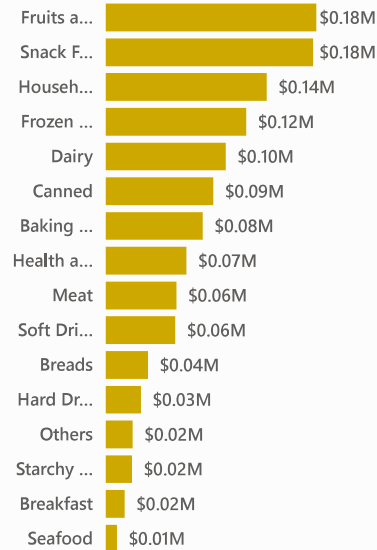


## FAT BY OUTLET

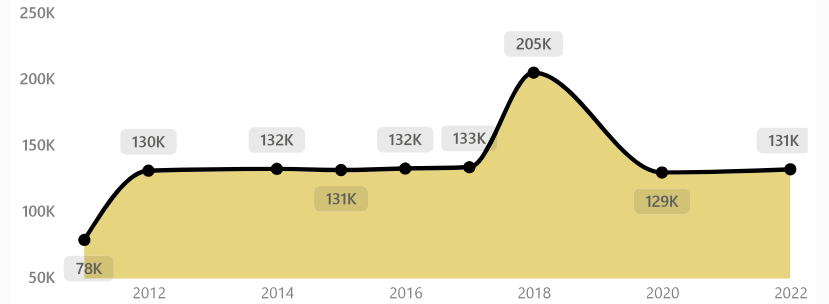
Low Fat Regular



## ITEM TYPE

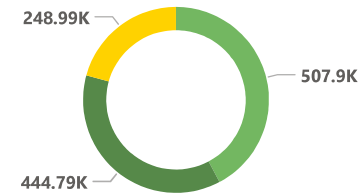


## OUTLET ESTABLISHMENT

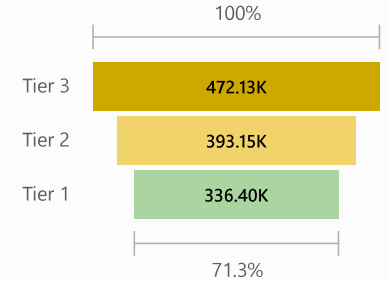


## OUTLET SIZE

Medium Small High



## OUTLET LOCATION



## OUTLET TYPE

Outlet Type	Sum of Sales	No of Items	Avg Sales	Avg Rating	Item Visibility
Supermarket Type1	787.55K	5577	\$141	3.92	0.06
Grocery Store	151.94K	1083	\$140	3.93	0.10
Supermarket Type3	130.71K	935	\$140	3.91	0.06
Supermarket Type2	131.48K	928	\$142	3.93	0.06