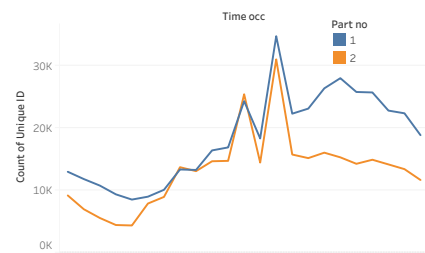


77th Street, Central and Southwest were the areas with the most crimes, while Hollenbeck and Foothill were the safest.

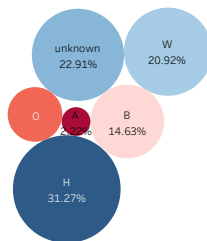
Distribution over Time



The crime rates were the highest between 11 am and 2 pm, with serious crimes (part 1) more prevalent than non serious ones (part 2) and peaking again in the evening.

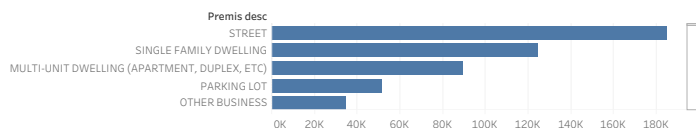
Analyzing Crimes for informed strategies to secure LA

Distribution according to victim descent



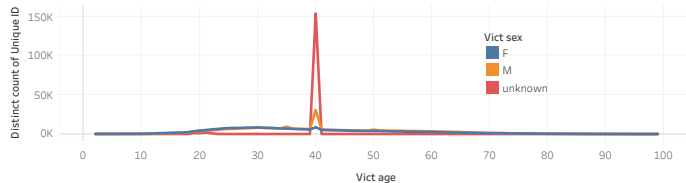
Hispanics were the most targeted victims in all cities, even in the ones with the least crime rates overall such as Hollenbeck, while Black people were the most targeted in the Areas with the highest crime rates (Central, 77th). Asians were most targeted in Olympic and Central.

Crimes according to Premis type



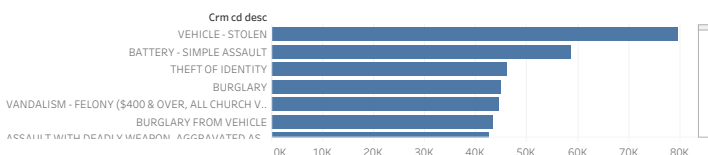
Crimes can happen anywhere from private to public places, with streets being the premis with the most crimes.

Distribution According to Age



Most victims' genders were not accounted for, which makes the gender data inaccurate and non insightful. Also, the bias towards the age 40 is due to replacing nulls with the mean age.

Crime Code



The most common types of crimes per day are vehicle thefts, simple assaults, identity thefts, vandalism etc.