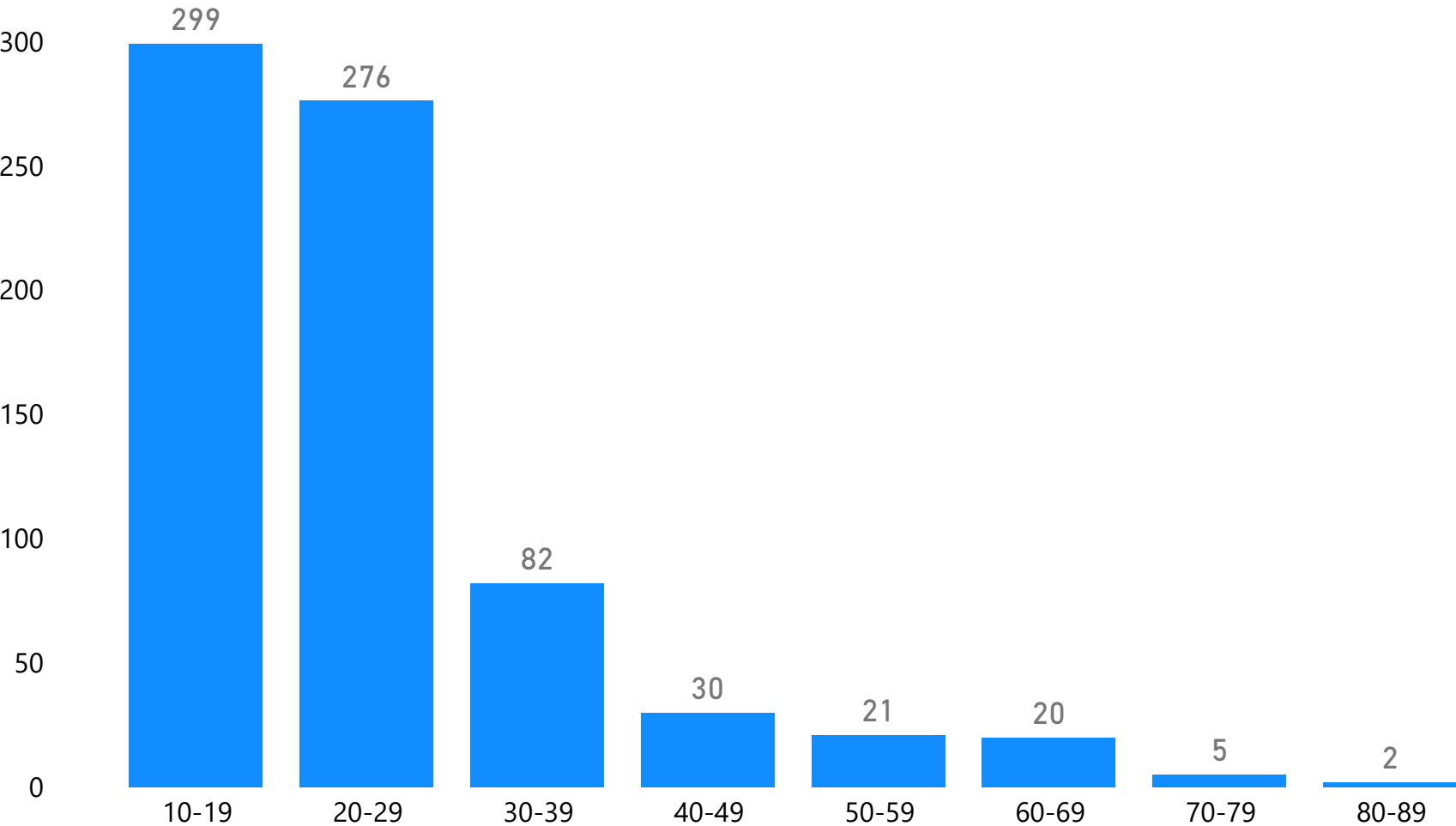


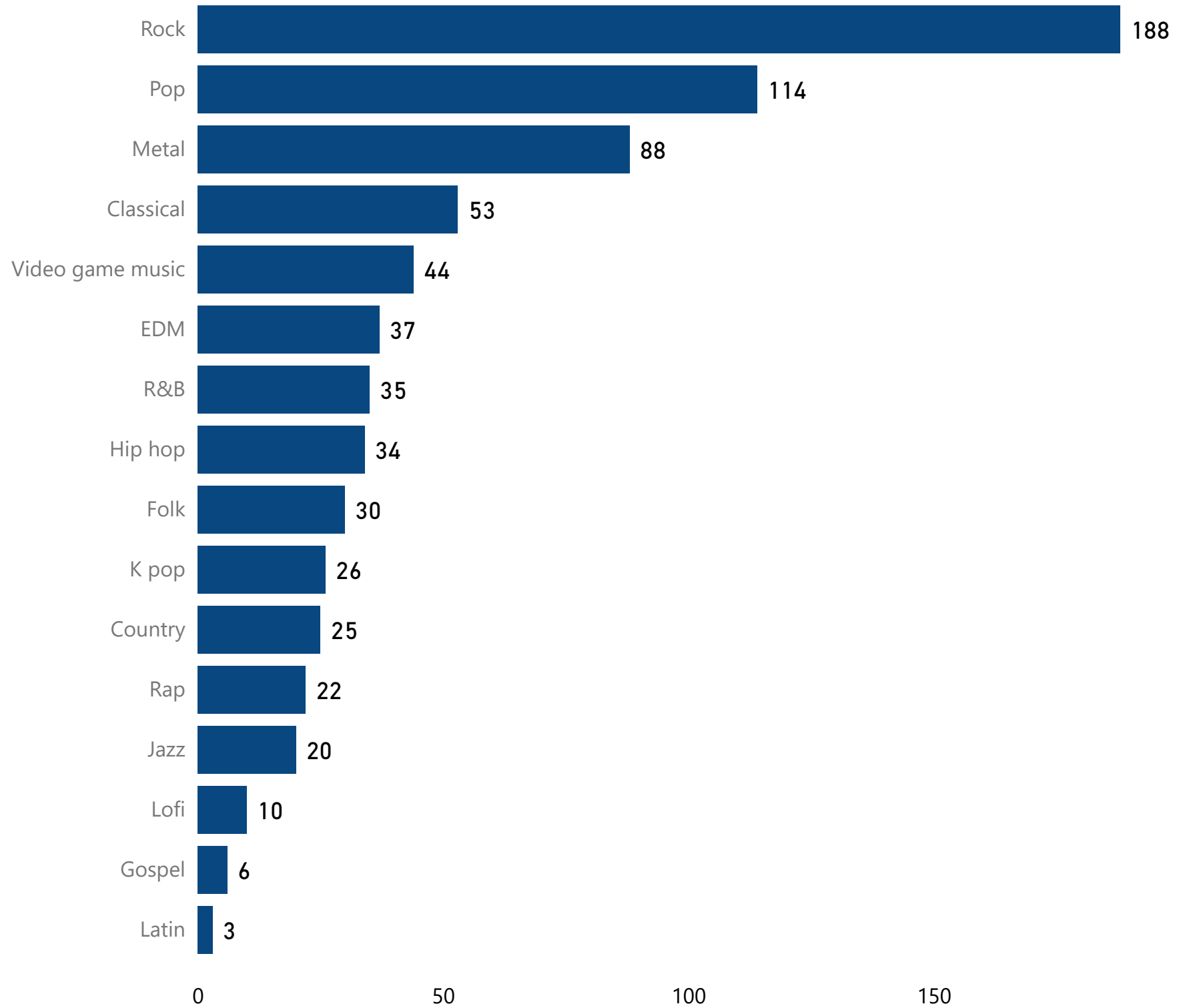
# Mental Health & Music Relationship

Genre Count  
**16**

Age Group By No of Listeners



Top Fav genre

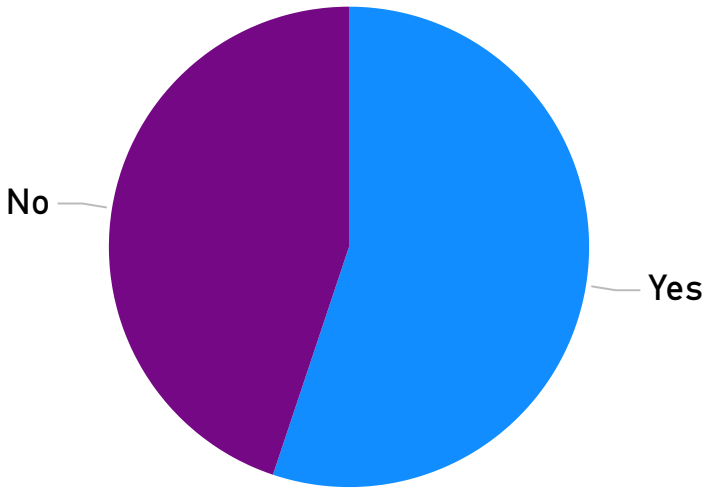


# Mental Health & Music Relationship

## Primary Streaming Service

Primary streaming service	10-19	20-29	30-39	40-49	50-59	60-69	70-79	80-89	Total
Apple Music	22	20	4	2	1	2			51
I do not use a streaming service.	15	29	9	6	6	2	3	1	71
Other streaming service	18	13	5	6	5	3			50
Pandora	1	1	2		1	5	1		11
Spotify	212	176	51	11	2	3	1	1	457
YouTube Music	31	36	11	5	6	5			94
Total	299	275	82	30	21	20	5	2	734

## Music Listened in Foreign Langauages



## Fav Genre By Age-Group

Fav genre	10-19	20-29	30-39	40-49	50-59	60-69	70-79	80-89	Total
Latin	3								3
Gospel	1				1	3	1		6
Lofi	3	6	1						10
Jazz	7	10	1	1	1				20
Rap	15	6						1	22
Country	8	11	4	1				1	25
K pop	21	4	1						26
Folk	7	15	5	3					30
Hip hop	15	14	4		1				34
R&B	20	10			3	1	1		35
EDM	16	16	4	1					37
Video game music	20	19	4	1					44
Classical	26	12	7	3	2	2		1	53
Metal	25	40	16	7					88
Pop	56	43	5	4	5		1		114
Rock	56	70	30	10	8	13	1		188
Total	299	276	82	30	21	20	5	2	735

## Primary Streaming Count

