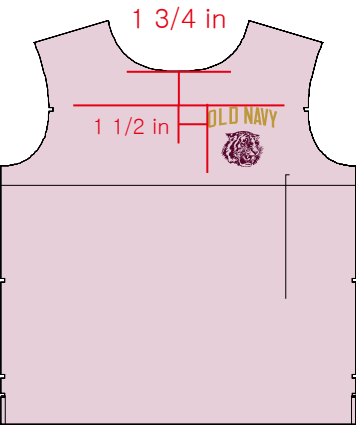
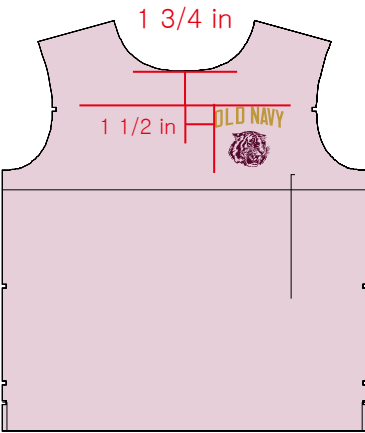


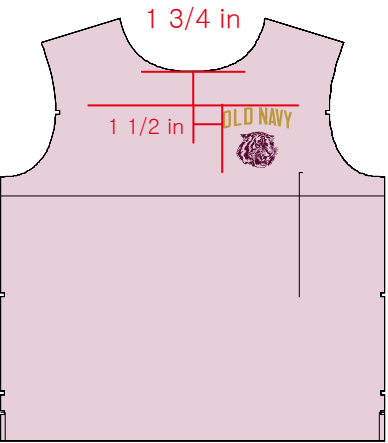
S/# - 449812 FRONT
A/W - OW9FA804CC1



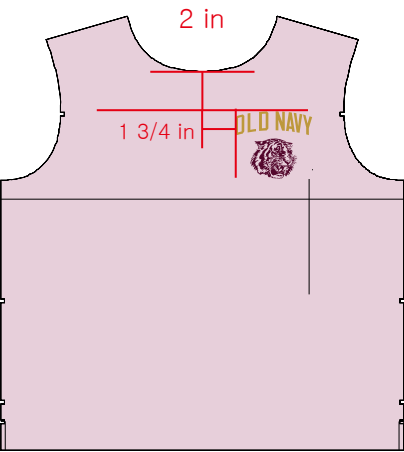
XXS
90%



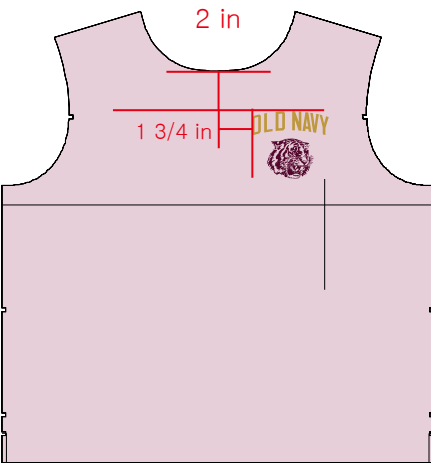
XS
90%



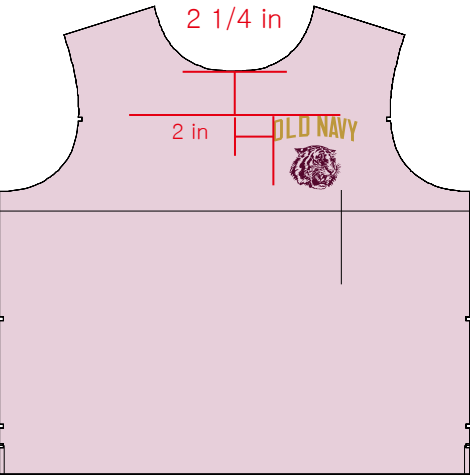
S
90%



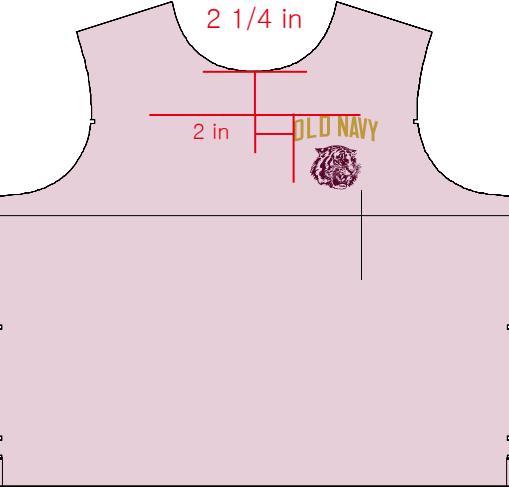
M
100%



L
100%



XL
110%



XXL
110%

	XXS/XS/S	M/L	XL/XXL
From CF "neck SEAM" to "top of artwork"	1 3⁄4"	2"	2 1⁄4"
From "CF" Wearer's left	1 1⁄2"	1 3⁄4"	2"
Art size	90% W : 3.6" H : 3.15"	100% W : 4" H : 3.5"	110% W : 4.4" H : 3.85"

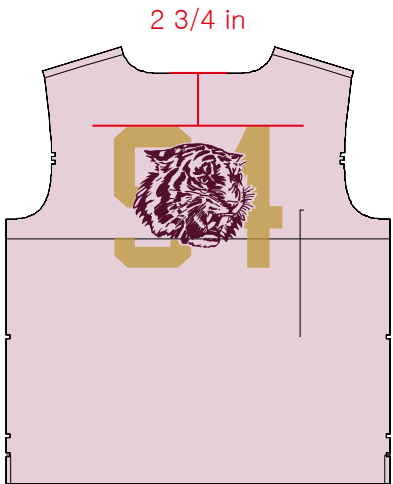
S/# - 449812 BACK
A/W - OW9FA804CC1



XXS
90%




XS
90%




S
90%



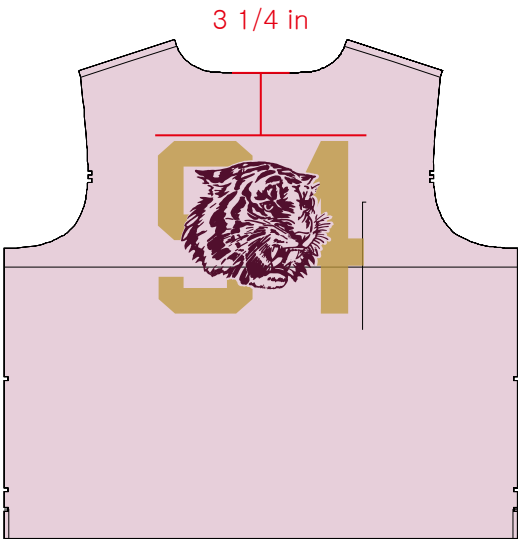
M
100%



L
100%



XL
110%



XXL
110%

	XXS/XS/S	M/L	XL/XXL
From CF “NECK SEAM” to ”top of artwork”	2 3/4”	3”	3 1/4”
Art size	90% W : 8.775” H : 7.35”	100% W : 9.75” H : 8.17”	110% W : 10.72” H : 9”