



Executive Dashboard

Select Year

2016 2017 2018

SUMMARY for 2016

\$2,709,484

Sum of Revenue

2,663

Total Units

635

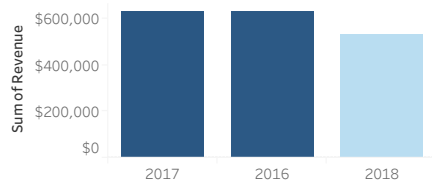
Distinct count of Order Id

625

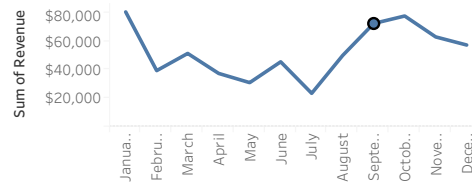
Distinct count of Customers

Profitability at a glance for CA Region

Revenue/ Year



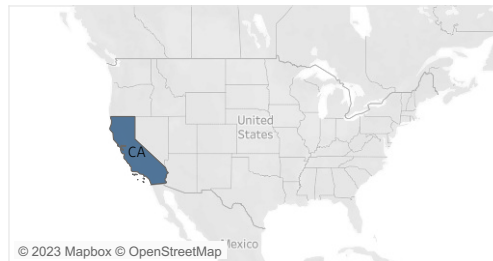
Revenue/ Month



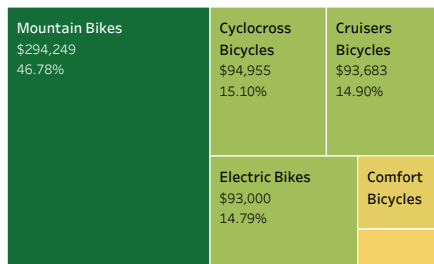
Revenue/ Store



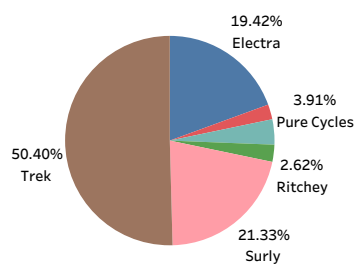
Revenue/ State



Revenue /Category



Revenue/Brand



Top Customers

Revenue Per Sales Rep

