

# Credit Card and Transaction Report

Revenue

57M

Interest

8M

Transaction  
Amount

46M

No. of Transaction

667K

Week\_Start\_Date

All

Q4

Q3

Q2

Q1

F

M

Mid

Low

High

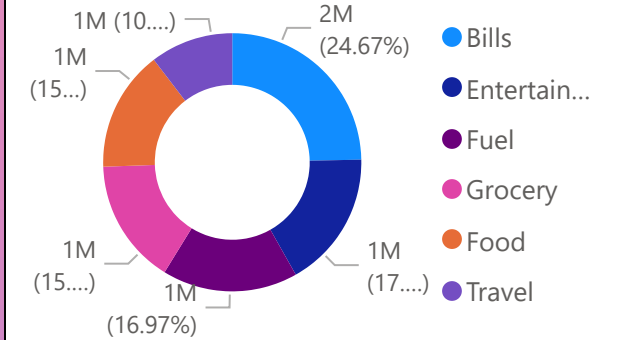
Gold

Silver

Blue

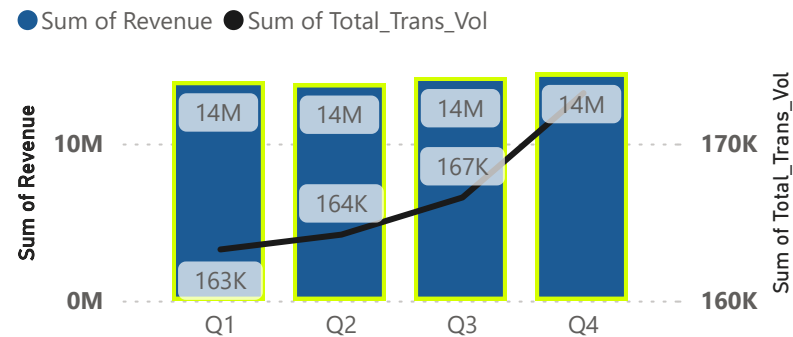
Platinum

## Sum of Interest Earned by Exp Type

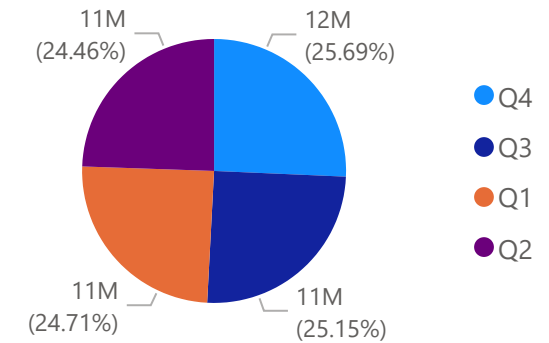


Card_Category	Sum of Revenue	Sum of Total_Trans_Amt	Sum of Interest_Earned
Blue	47188612	37840749	661417
Gold	2533682	2091362	38475
Platinum	1135608	953314	16162
Silver	5659109	4647596	82192
Total	56517011	45533021	798248

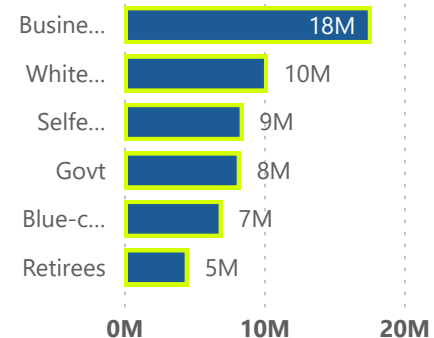
## QTR Revenue and Total Trans Count



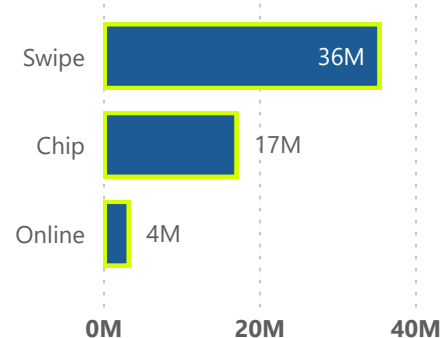
## Total transaction by Qtr



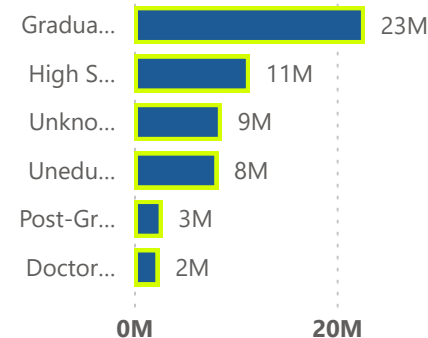
## Revenue by Customer Job



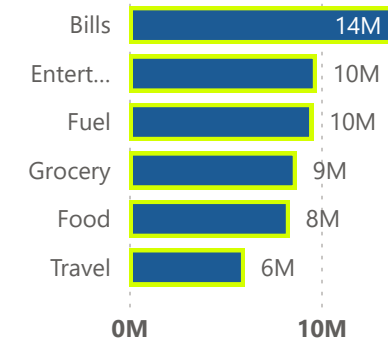
## Revenue by Use chip



## Revenue by Education



## Revenue by Exp Type



## Revenue by card category

