

HR ANALYTICS DASHBOARD

Department

Human Resou...

Research & D...

Sales

gender

Male

Female

143

80

Count of employees

Attrition Count

Attrition Rate

Average Age

Average income

Years employees

1312

223

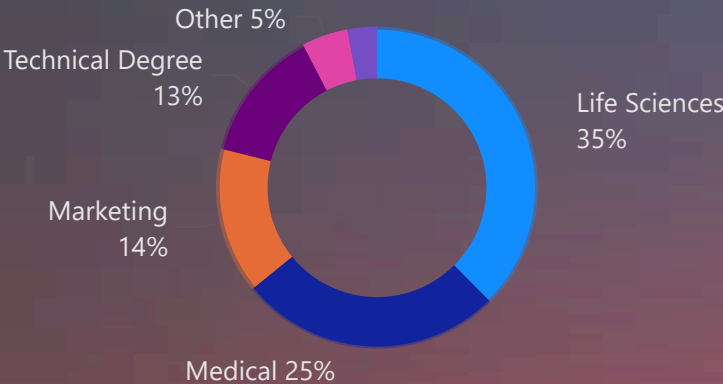
17.0%

36


5.8K

5.3

Attrition by EducationField



Attrition by AgeGroup

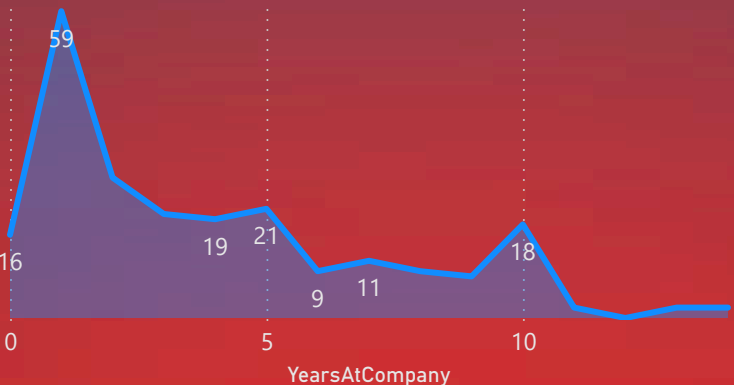


JobRole	1	2	3	4	Total
Healthcare Representative	2	2	1	2	7
Human Resources	4	2	3	2	11
Laboratory Technician	19	8	21	13	61
Manager	1	1	1	0	3
Manufacturing Director	2	2	4	1	9
Research Director	0	0	0	0	0
Research Scientist	13	10	15	9	47
Sales Executive	15	8	16	13	52
Sales Representative	7	10	9	7	33
Total	63	43	70	47	223

Attrition by salary



Attrition by yearsat



Attrition by jobrole

