

10.23M

Revenue

104.47

Average of adr

8.69K

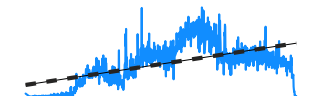
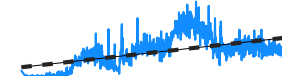
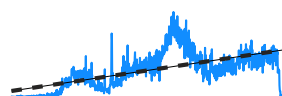
required_car_parking_spaces

367.78K

Total Nights

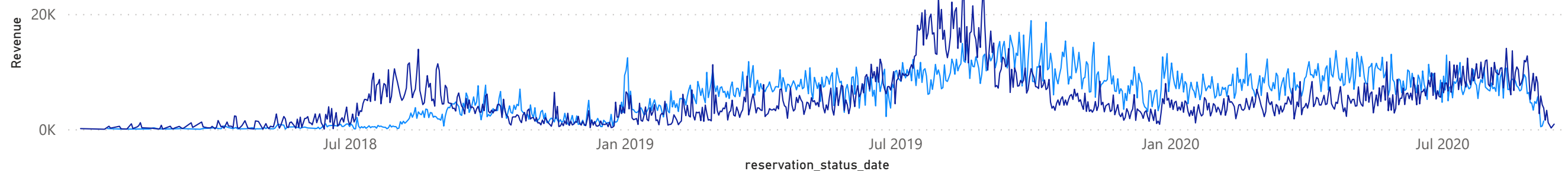
25.81%

Average of Discount



Revenue by reservation_status_date and hotel

hotel ● City Hotel ● Resort Hotel



Revenue by hotel

Year	Revenue	required_car_parking_spaces	Parking Percentage
2018	12,27,653.51	1,283.00	2.49%
City Hotel	4,25,283.05	185.00	0.95%
Resort Hotel	8,02,370.46	1,098.00	3.43%
2019	54,90,161.46	5,161.00	2.50%
City Hotel	30,35,949.01	1,384.00	1.29%
Resort Hotel	24,54,212.44	3,777.00	3.80%
2020	35,12,222.13	2,248.00	2.05%
City Hotel	20,23,758.28	532.00	0.88%
Resort Hotel	14,88,463.84	1,716.00	3.51%
Total	1,02,30,037.09	8,692.00	2.36%

Year, Quarter, Month, Day

All

