

A1567 Cheese Borek - tray

A1567



– Ingredients



658 g	Dough – Cheese Borek
1 tray (88 pcs)	Cheese Mix – Borek



A1567 Cheese Borek - tray


A1567

Scale: Tray 88 pcs

Step	Ingredients	Procedure	Equipment
Step 0	Dough – Cheese Borek (658 g)	Weigh 658 g of the prepared Cheese Borek dough.	
Step 1	Dough – Cheese Borek (from Step 0)	Place the dough in the rolling machine. Roll until it becomes a very thin layer.	

Step 2	Cheese Mix – Borek (1 tray, 88 pcs)	Place the Cheese Mix balls on the dough, spacing each ball 3 cm apart.	
Step 3	Dough – Cheese Borek (from Step 1)	Fold the dough to cover the Cheese Mix balls.	

Step 4		Use the special cutter to remove excess dough from the top.	
Step 5		Ensure each portion has the Cheese Mix ball covered and is square-shaped.	

Step 6	Portioned Cheese Borek	Arrange a tray with 24 pieces ready for storage.	
--------	------------------------	--	---