

# T20 Analysis

Best 12 T20 Squad

Power Hitters

Anchors

Finishers

All Rounders

Specialist Fast Bowlers


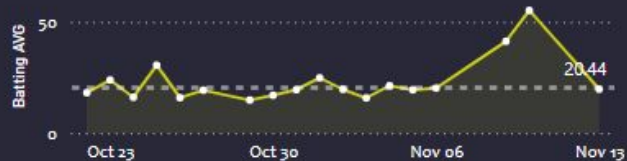
## Power Hitters / Openers

Qualifier

Super 12

Select Player(s) by clicking the player's name to see their individual or combined strength.

Name	Team	Batting Style	Innings Batted	Runs	Balls Faced	Batting S/R	Batting AVG	Batting Position	Boundary %
Rilee Rossouw	South Africa	Left hand Bat	4	141	83	169.88	35.25	3.00	63.83%
Alex Hales	England	Right hand Bat	6	212	144	147.22	42.40	2.00	64.15%
Quinton de Kock	South Africa	Left hand Bat	5	124	77	161.04	31.00	2.00	75.81%
Jos Buttler	England	Right hand Bat	6	225	156	144.23	45.00	1.00	61.33%



Power Hitters

Anchors

Finishers

All Rounders

Specialist Fast Bowlers


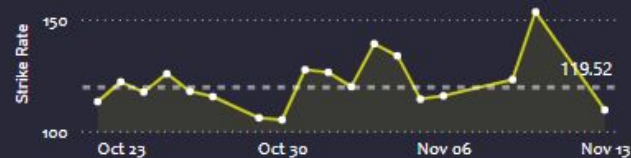
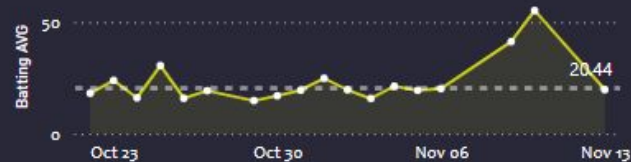
## Anchors/ Middle Order

Qualifier

Super 12

Select Player(s) by clicking the player's name to see their individual or combined strength.

Name	Team	BattingStyle	Innings Batted	Runs	Balls Faced	Batting S/R	Batting g AVG	Batting Position	Boundary %
Virat Kohli	India	Right hand Bat	6	296	217	136.41	98.67	3.00	50.00%
Suryakumar Yadav	India	Right hand Bat	6	239	126	189.68	59.75	4.00	66.11%
Glenn Phillips	New Zealand	Right hand Bat	5	201	127	158.27	40.20	4.00	61.69%
Lorcan Tucker	Ireland	Right hand Bat	4	128	100	128.00	42.67	3.00	50.00%



Power Hitters

Anchors

Finishers

All Rounders

Specialist Fast Bowlers


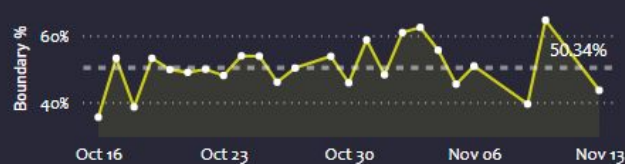
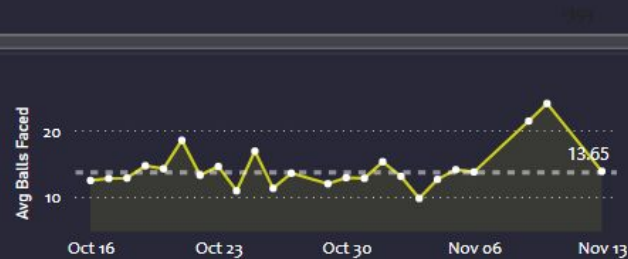
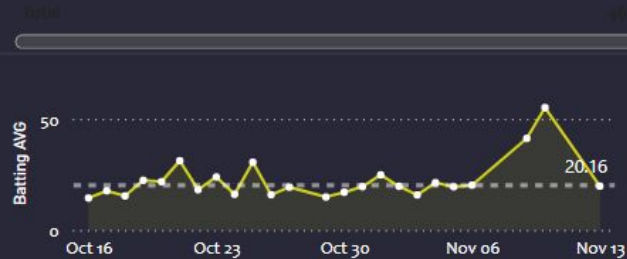
## Finishers / Lower Order Anchors

Qualifier

Super 12

Select Player(s) by clicking the player's name to see their individual or combined strength.

Name	Team	BattingStyle	Innings Batted	Runs	Balls Faced	Batting S/R	Batting g AVG	Batting Position	Boundary %
▲									
Curtis Campher	Ireland	Right hand Bat	6	126	77	163.64	25.20	6.00	47.62%
Glenn Maxwell	Australia	Right hand Bat	4	118	73	161.64	39.33	5.00	67.80%
Glenn Phillips	New Zealand	Right hand Bat	5	201	127	158.27	40.20	4.00	61.69%
Liton Das	Bangladesh	Right hand Bat	5	127	89	142.70	25.40	3.00	58.27%



Power Hitters

Anchors

Finishers

All Rounders

Specialist Fast Bowlers

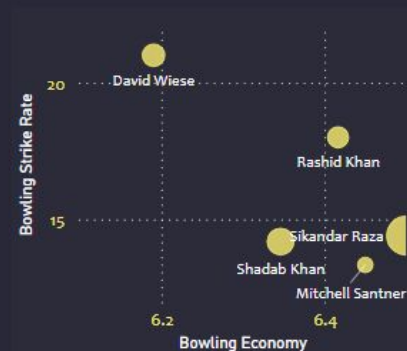
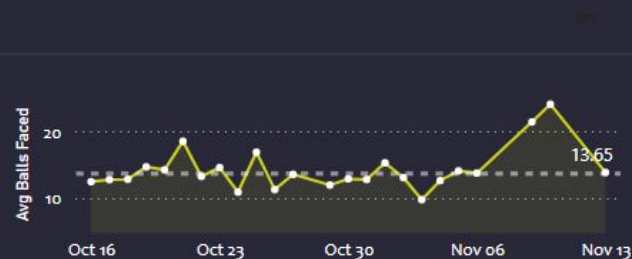
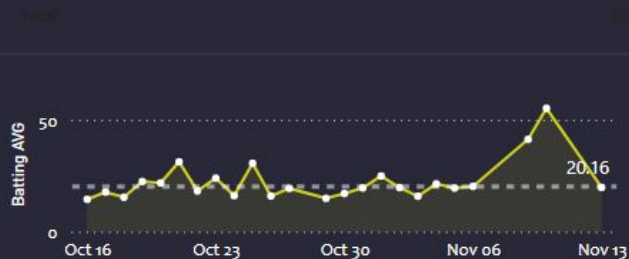
All Rounders / Lower Middle Order

Qualifier

Super 12

Select Player(s) by clicking the player's name to see their individual or combined strength.

Name	Team	BattingStyle	Innings Batted	Runs	Balls Faced	Batting S/R	Batting AVG	Batting Position	Boundary %
▲									
Mitchell Santner	New Zealand	Left hand Bat	3	<div><div></div></div> 27	16	168.75	27.00	7.00	44.44%
Rashid Khan	Afghanistan	Right hand Bat	3	<div><div></div></div> 57	32	178.13	28.50	8.00	70.18%
Shadab Khan	Pakistan	Right hand Bat	6	<div><div></div></div> 98	58	168.97	24.50	6.00	59.18%
Sikandar Raza	Zimbabwe	Right hand Bat	8	<div><div></div></div> 219	148	147.97	27.38	5.00	59.36%





Power Hitters

Anchors

Finishers

All Rounders

Specialist Fast Bowlers

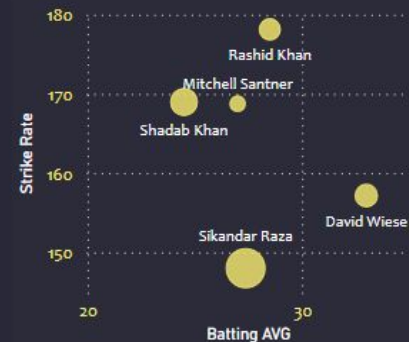
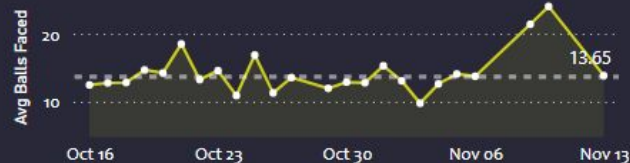
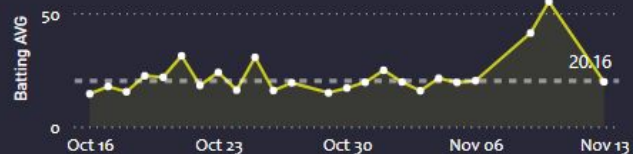
All Rounders / Lower Middle Order

Qualifier

Super 12

Select Player(s) by clicking the player's name to see their individual or combined strength.

Name	Team	BattingStyle	Innings Batted	Runs	Balls Faced	Batting S/R	Batting g AVG	Batting Position	Boundary %
▲									
Anrich Nortje	South Africa	Right hand Bat	2	<div><div></div></div> 5	6	83.33	5.00	10.00	80.00%
Sam Curran	England	Left hand Bat	2	<div><div></div>12</div>	14	85.71	12.00	7.00	50.00%
Shaheen Shah Afridi	Pakistan	Left hand Bat	3	<div><div></div>22</div>	12	183.33	11.00	9.00	63.64%
Tim Southee	New Zealand	Right hand Bat	2	<div><div></div>5</div>	3	166.67	0.00	9.00	80.00%



Select your Final 12

- ☐ Aaron Finch
- ☐ Aayan Afzal Khan
- ☐ Adam Zampa
- ☐ Adil Rashid
- ☐ Afif Hossain
- ☐ Ahmed Raza
- ☐ Aiden Markram
- ☐ Akeal Hosein
- ☐ Alex Hales
- ☐ Alishan Sharafu
- ☐ Alzarri Joseph
- ☐ Andy Balbirnie
- ☒ Anrich Nortje
- ☐ Arshdeep Singh
- ☐ Aryan Lakra
- ☐ Ashton Agar
- ☐ Asif Ali
- ☐ Axar Patel
- ☐ Azmatullah Omarzai

Name	Team	Playing Role	Batting Style	Bowling Style	Batting AVG	Batting S/R	Bowling Economy	Bowling Strike Rate	Bowling AVG
Marcus Stoinis	Australia	Batting Allrounder	Right hand Bat	Right arm Medium	42.00	161.54	9.67	54.00	87.00
Sikandar Raza	Zimbabwe	Batting Allrounder	Right hand Bat	Right arm Offbreak	27.38	147.97	6.50	14.40	15.60
Shadab Khan	Pakistan	Allrounder	Right hand Bat	Legbreak	24.50	168.97	6.35	14.18	15.00
Shaheen Shah Afridi	Pakistan	Bowler	Left hand Bat	Left arm Fast	11.00	183.33	6.16	13.73	14.09
Sam Curran	England	Allrounder	Left hand Bat	Left arm Medium fast	12.00	85.71	6.53	10.46	11.38
Anrich Nortje	South Africa	Bowler	Right hand Bat	Right arm Fast	5.00	83.33	5.37	9.55	8.55
Glenn Phillips	New Zealand	Wicketkeeper Batter	Right hand Bat	Right arm Offbreak	40.20	158.27			
Jos Buttler	England	Wicketkeeper Batter	Right hand Bat		45.00	144.23			
Rilee Rossouw	South Africa	Top order Batter	Left hand Bat	Right arm Offbreak	35.25	169.88			
Virat Kohli	India	Top order Batter	Right hand Bat	Right arm Medium	98.67	136.41			
Total	Australia	Allrounder	Left hand Bat		37.36	149.61	6.47	13.09	14.12