

# Personal Blog on IBM Cloud Static Web Apps

## Problem Definition

The project's objective is to create a personal travel blog hosted on IBM Cloud Static Web Apps. The primary goal is to share travel experiences, tips, and captivating photos to inspire others to explore the world and create unforgettable memories. To achieve this, we need to address the following key components:

- 1. Content Planning** : Plan the blog's structure, which includes sections for travel stories, tips, photos, and possibly a map showcasing the places visited.
- 2. Content Creation** : Write engaging travel narratives, share useful travel tips, and curate captivating photos from various journeys.
- 3. Website Design**: Design an aesthetically pleasing and user-friendly layout for the blog using HTML, CSS, and possibly JavaScript for interactive elements.
- 4. IBM Cloud Setup** : Create an IBM Cloud account and set up a Static Web App to host the blog.
- 5. Content Management**: Select an appropriate content management system (CMS) or static site generator to facilitate easy updates and management of the blog.

## Content Planning

**Objective:** Organize the blog's structure to engage and inspire readers.

- 1. Sections**: Create dedicated sections for different types of content, such as travel stories, tips, photos, and possibly a map.
- 2. Categorization**: Organize content by destinations, themes, or experiences to make it easier for users to find relevant information.
- 3. Engagement**: Include interactive elements like comments or social media sharing buttons to encourage user interaction.

## Content Creation

**Objective** : Produce high-quality and captivating content that resonates with the audience.

- 1. Storytelling** : Craft compelling travel narratives that immerse readers in the experiences, emotions, and culture of the destinations visited.
- 2. Useful Tips**: Share practical and valuable travel tips, such as budget-saving hacks, travel itineraries, and packing advice.
- 3. Visual Appeal**: showcase captivating photos that complement the stories and provide a visual representation of the journey.

## Website Design

**Objective:** Create an appealing and user-friendly blog layout.

- 1. Aesthetics** : Design an aesthetically pleasing interface with a visually appealing color scheme, typography, and graphics.

**2. User Experience :** Ensure easy navigation with intuitive menus and clear content hierarchy.

**3. Responsiveness :** Make the blog responsive to various devices (desktop, tablet, mobile) for an optimal user experience.

**4. Interactivity:** Implement interactive elements like slideshows, image galleries, and possibly maps for an engaging experience.

## **IBM Cloud Setup**

**Objective:** Host the blog on IBM Cloud for reliability and scalability.

**1. Account Creation:** Register an account on IBM Cloud if not already done.

**2. Static Web App Creation :** Set up a Static Web App using IBM Cloud's infrastructure, ensuring proper domain configuration.

**3. Continuous Deployment:** Implement continuous deployment to streamline the process of updating the blog.

## **Content Management**

**Objective :** Choose a suitable CMS or static site generator for efficient content management.

**1. CMS Selection:** Evaluate content management systems like Word Press, or static site generators like Jekyll or Hugo to determine the best fit.

**2. Content Updates:** Establish a content update workflow to ensure ease of adding new stories, photos, and tips.

**3. Version Control:** Implement version control, such as Git, to track changes and collaborate with other contributors.

## **Problem Statement**

Identify the problem you aim to solve: the need for a user-friendly platform to document and update your travel experiences.

### **1. Platform Selection**

\* Explain why you choose IBM Cloud Static Web Apps as your hosting platform !.

\*Mention its key features and benefits for a travel blog.

### **2. Design and Features**

\* Describe the design elements of your blog, including the layout, color scheme, and typography.

\* List the essential features such as user-friendly navigation, responsive design, and integration of captivating photos.

### **3. Content Strategy**

\* Discuss your approach to creating engaging travel content.

\* Outline your content categories, such as travel itineraries, destination guides,

and personal travel stories.

- \* Explain how you plan to incorporate captivating photos and multimedia elements.

#### **4. User Experience**

- \* Detail the user experience you aim to provide, including easy navigation, quick loading times, and mobile-friendliness.

- \* Mention any interactive features or user engagement strategies.

#### **5. Content Management**

- \* Explain how you will use IBM Cloud Static Web Apps to easily update your blog.

- \* Describe the content management workflow, including creating and publishing new posts.

#### **Implementation**

- \* Provide a step-by-step guide on how you set up your travel blog on IBM Cloud Static Web Apps.

- \* Include any code snippets or configurations you used

#### **Promotion and Outreach**

- \* Share your strategy for promoting your travel blog, such as using social media, SEO optimization, and guest posting.

#### **Step 1: Planning Your Travel Blog**

Before diving into code, it's essential to have a clear plan for your travel blog. Consider the following aspects: - Define your blog's niche and target audience. - Decide on a name and domain for your blog. - Outline the structure and main sections of your website (e.g., homepage, blog posts, about page, contact page, etc.). - Choose a color scheme and overall design style that aligns with your blog's theme.

#### **Step 2: Setting Up Your Development Environment**

Make sure you have a code editor (such as Visual Studio Code, Sublime Text, or Notepad++) installed on your computer. You'll also need a web browser for testing your website.

#### **Step 3: HTML Structure**

Start building your website by creating the HTML structure. Here's a basic template to get you started:

```
index - Notepad
File Edit Format View Help

<!-- ===== A Global Affair ===== -->
<section id="why-us" class="why-us">
  <div class="container" data-aos="fade-up">

    <div class="section-header">
      <h2> A Global Affair </h2>
    </div>

    <div class="row g-0" data-aos="fade-up" data-aos-delay="200">

      <div class="col-xl-5 img-bg" style="background-image: url('assets/img/why-us-bg.jpg')"></div>
      <div class="col-xl-7 slides position-relative">

        <div class="slides-1 swiper">
          <div class="swiper-wrapper">

            <div class="swiper-slide">
              <div class="item">
                <h3 class="mb-3"> C O O R G </h3>
                <h4 class="mb-3">Namdroling Monastery Golden Temple.</h4>
                <p>It is the largest teaching institute in the world for Nyingmapa&mdash;a lineage of Tibetan Buddhism. Huge golden statues of Buddha in the prayer hall, unique Tibetan thangka paintings across the temple walls and a beautiful garden adorn the monastery complex.</p>
              </div>
            </div><!-- End slide item -->

            <div class="swiper-slide">
              <div class="item">
                <h3 class="mb-3"> V A L P A R A I </h3>
                <h4 class="mb-3">Seventh Heaven.</h4>
              </div>
            </div>
          </div>
        </div>
      </div>
    </div>
  </div>
</section>
```

## Step 5: Creating Content

Now, you can start adding content to your website. Create blog posts, upload captivating photos, and write engaging travel stories. Use HTML to structure your content and add images:

```
<!-- ===== A Global Affair ===== -->
```

```
<section id="why-us" class="why-us">
```

```
<div class="container" data-aos="fade-up">
```

```
<div class="section-header">
```

```
<h2> A Global Affair </h2>
```

```
</div>
```

```
<div class="row g-0" data-aos="fade-up" data-aos-delay="200">
```

```
<div class="col-xl-5 img-bg" style="background-image: url('assets/img/why-us-bg.jpg')"></div>
```

```
<div class="col-xl-7 slides position-relative">
```

```
<div class="slides-1 swiper">
```

```
<div class="swiper-wrapper">
```

```
<div class="swiper-slide">
```

```
<div class="item">
```

```
<h3 class="mb-3"> C O O R G </h3>
```

```
<h4 class="mb-3">Namdroling Monastery Golden Temple.</h4>
```

```
<p>It is the largest teaching institute in the world for Nyingmapa&mdash;a lineage of Tibetan Buddhism. Huge golden statues of Buddha in the prayer hall, unique Tibetan thangka paintings across the temple walls and a beautiful garden adorn the monastery complex.</p>
```

```
</div>
```

```
</div><!-- End slide item -->
```

```
<div class="swiper-slide">

<div class="item">

<h3 class="mb-3">V A L P A R A I </h3>

<h4 class="mb-3">Seventh Heaven.</h4>

<p>Is Valparai worth visiting? Yes absolutely! The beauty of this hill station, nestled amidst the Western Ghats, is further accentuated by lush forests of teak that house tigers and wild elephants, beautiful waterfalls, temples, luxuriant tea plantations, and the yearlong cool and pleasant climate.</p>

</div>

</div><!-- End slide item -->

<div class="swiper-slide">

<div class="item">

<h3 class="mb-3">M Y S O R E </h3>

<h4 class="mb-3">Mysore Palace</h4>

<p>The Mysore Palace, also known as the Amba Vilas Palace, is a historic and iconic palace located in the city of Mysore in the state of Karnataka, India. It is one of the most famous tourist attractions in India and is known for its stunning architecture, rich history, and cultural significance.</p>

</div>

</div><!-- End slide item -->

<div class="swiper-slide">

<div class="item">

<h3 class="mb-3">C H I K K A M A G A L U R U </h3>

<h4 class="mb-3">Western Ghats of Karnataka</h4>

<p>Chikmagalur is a beautiful hill station located in the state of Karnataka, India. It is known for its lush greenery, coffee plantations, and scenic landscapes.</p>

</div>

</div><!-- End slide item -->

</div>

<div class="swiper-pagination"></div>

</div>

<div class="swiper-button-prev"></div>

<div class="swiper-button-next"></div>

</div>

</div>
```

</div>

</section><!-- A Global Affair Section -->

## Step 6: Testing and Refinement

Open your HTML file in a web browser to see how your website looks. Make adjustments to your HTML and CSS as needed. Ensure that your website is responsive and works well on different screen sizes.

## Step 7: Hosting Your Website

To make your website accessible on the internet, you'll need a domain and hosting service. You can choose from various hosting providers, purchase a domain, and upload your HTML and CSS files to your hosting account.

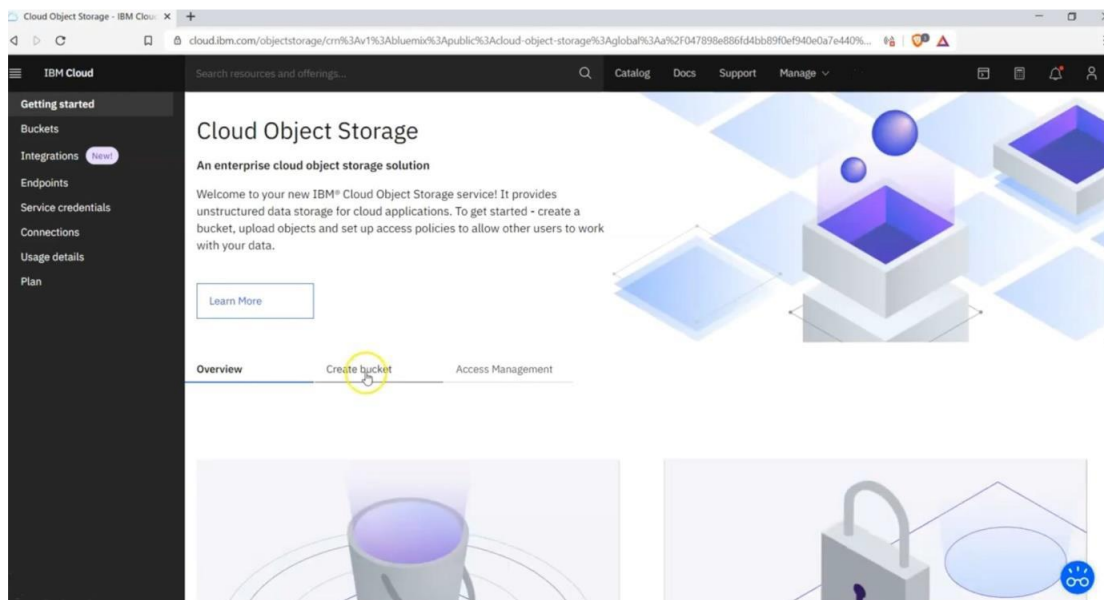
## Step 8: Maintenance and Updates

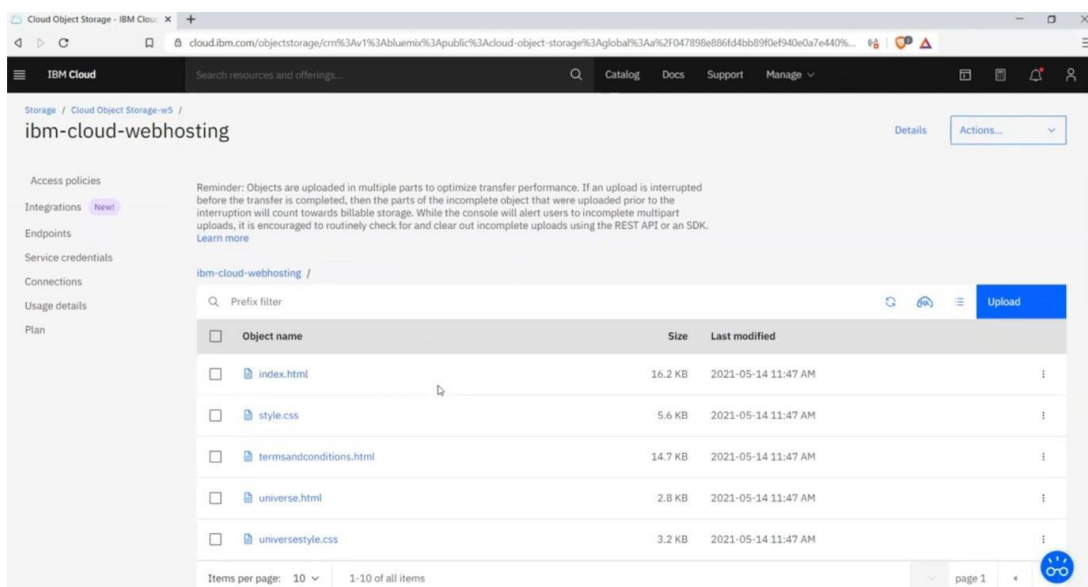
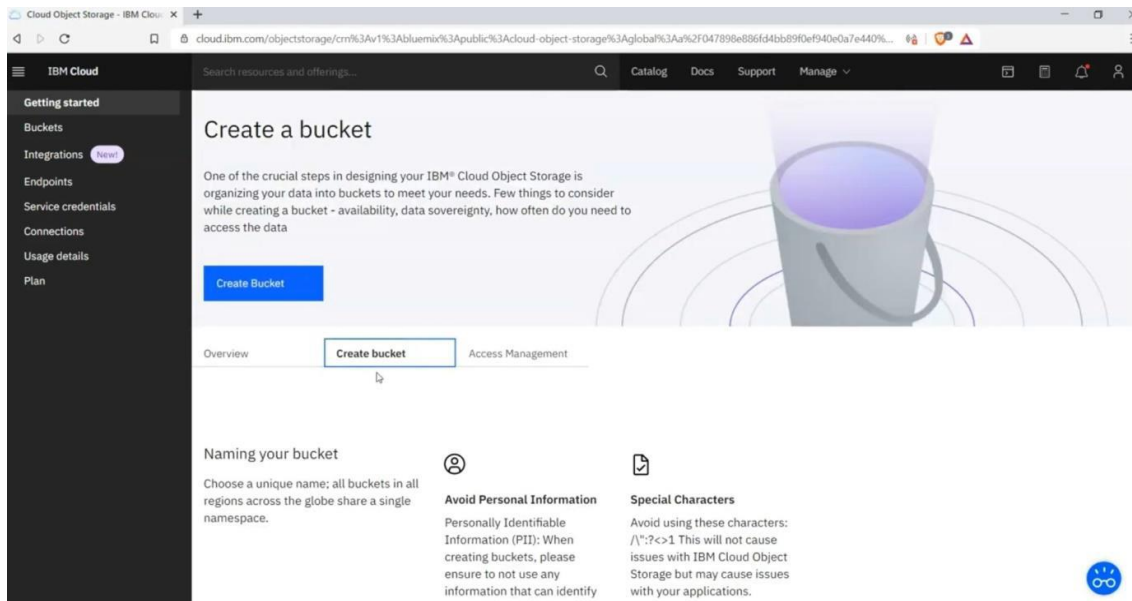
Regularly update your blog with new content and make improvements based on user feedback and your evolving design preferences.

### 1. Create a Static Web App:

- In the IBM Cloud console, navigate to the "Resource List" or "Create Resource" section and search for "Static Web App."
- Create a new Static Web App and follow the prompts to set it up. You'll be asked to provide information about your app, such as its name, description, and region.

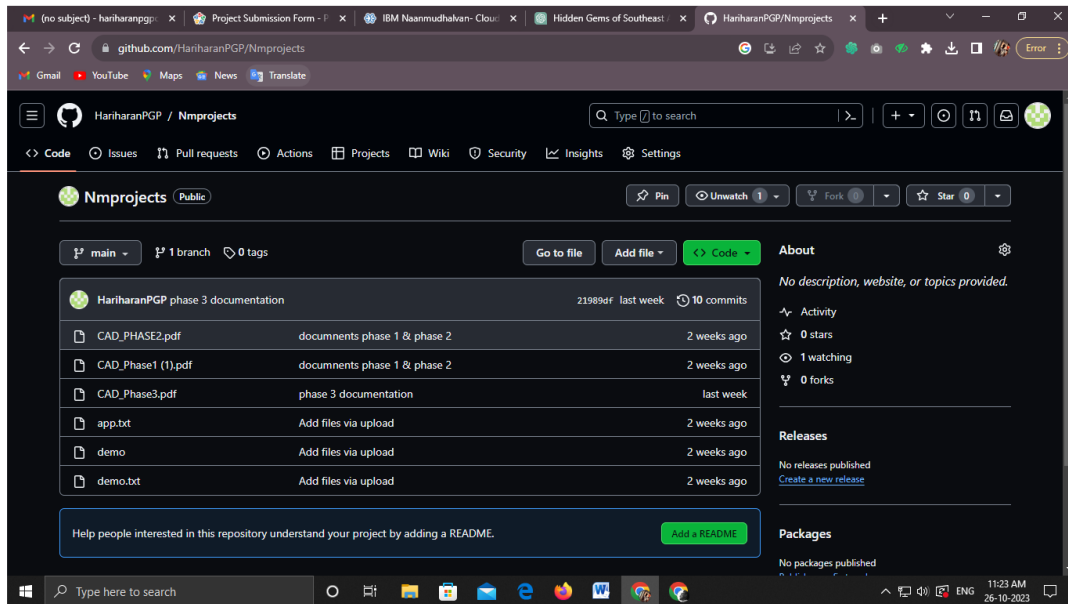
### Creation of bucket:





## 2. Set Up the Repository:

- Choose your preferred repository hosting service (e.g., GitHub, GitLab, Bitbucket) and connect it to your IBM Cloud account.
- Select the repository where you'll store your blog's source code (HTML, CSS, and other assets).



### 3. Set Up the Build Pipeline:

- Configure the build pipeline settings. You can use a static site generator like Jekyll or Hugo to make managing your blog content easier. You'll need to convert your HTML content into template files.
- Create the necessary build scripts and specify the build configuration. This may involve configuring build commands and specifying output directories.





## A Global Affair



### VALPARAI

Seventh Heaven.

Is Valparai worth visiting? Yes absolutely! The beauty of this hill station, nestled amidst the Western Ghats, is further accentuated by lush forests of teak that house tigers and wild elephants, beautiful waterfalls, temples, luxuriant tea plantations, and the yearlong cool and pleasant climate.

## Explore


Exploring new places and embarking on personal travel adventures can be a transformative and enriching experience. To capture the essence of your wanderlust and the unique experiences you encounter.

## Features Of Travel

- Easy Image Capturing
- Days Integration
- Mobile Integration
- Social Media Integration
- Photo Integration
- Mobile Optimization
- Payment Integration
- Weather Forecasting

## JAKH The Ultimate Choice For Your Tavel

Here is The Journey Begins From Our Platforms



## Recent Blog Posts



Tue, OCTOBER 06 / Anush Ramankutty

### COORG

Namdroling Monastery's main entrance is an attractive four story tower with a wheel portraying symbols of Buddhism. The main attractions inside the temple are the statues of Lord Buddha in the centre with statues of Lord Amitayus and Lord Padmasambhava on either sides...

[Read More →](#)



Fri, OCTOBER 06 / Hariharan

### VALPARAI

Valparai is a hill station in the south Indian state of Tamil Nadu. Nallamudi Viewpoint has vistas of the Anamalai hills in the Western Ghats, and surrounding tea estates. To the northwest, in Kerala, Parambikulam Tiger Reserve is a forested area...

[Read More →](#)



Tue, July 27 / Jaya Krishnan

### MYSORE

Mysore Palace was the Building Built By British...

[Read More →](#)



Tue, Sep 16 / Mario Douglas

### CHIKMAGALUR

Chikmagalur is a hill station in Karnataka, a state in southwest India. To the north is Baba Budangiri, a mountain range in the Western Ghats, with 3 large caves said to be holy. Trails through forests and grasslands lead up to Mullayanagiri Peak...

[Read More →](#)

## JAKH

The world is a book, and those who do not travel read only one page.



### Useful Links

- Home
- About us
- Terms of service
- Privacy policy

### Our Services

- Web Design
- Web Development
- Product Management
- Marketing
- Graphic Design

### Contact Us

Karur  
TamilNadu, IN 639004  
INDIA

Phone: +91 5589 55488 55  
Email: anushgpcet@gmail.com

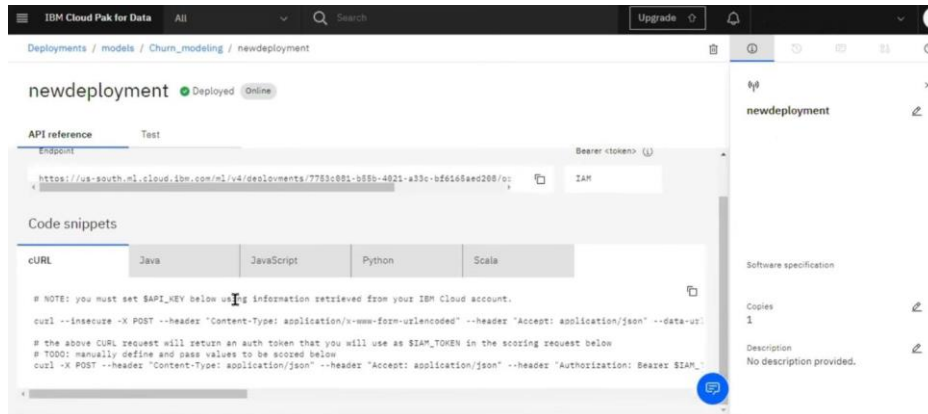


#### 4. Deployment Options:

- Choose your deployment options. IBM Cloud will provide various deployment options, including deploying to a specific environment, custom domains, and security settings.

#### 5. Deploy Your Website:

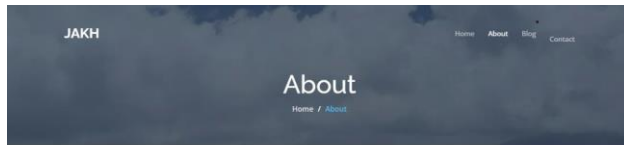
- After configuring all the settings, initiate the deployment process. IBM Cloud will build and deploy your static website based on the repository and build pipeline settings you've configured.



#### 6. Test and Monitor:

- Once your blog is deployed, test it to ensure everything is working as expected.

- Monitor your website for any issues, and make any necessary updates to your repository to reflect changes on your blog.



## Exploring the Hidden Gems of Southeast Asia

Our journey through Southeast Asia promises a diverse range of experiences, from adventure to relaxation, history to nature. We hope our blog inspires you to embark on your own Southeast Asian adventure and uncover the hidden gems waiting to be explored.

- Coorg Is Place To Visit About One Time In Your Life.
- Valparai is a hill station in the south Indian state of Tamil Nadu. Nallamudi Viewpoint has vistas of the Anaimalai Hills in the Western Ghats.
- Mysore (or Mysuru), a city in India's southwestern Karnataka state, was the capital of the Kingdom of Mysore from 1399 to 1947.

## A Global Affair

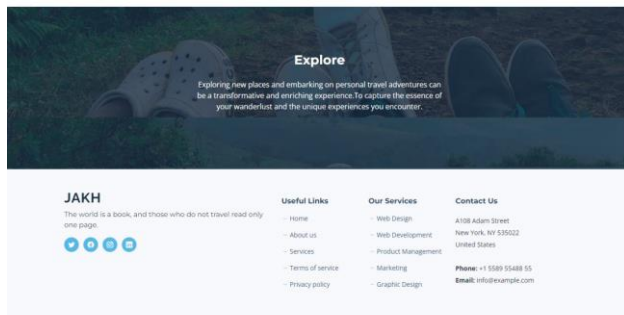


### COORG

Namdroling Monastery Golden Temple.

It is the largest teaching institute in the world for Nyingmapa—a lineage of Tibetan Buddhism. Huge golden statues of Buddha in the prayer hall, unique Tibetan thangka paintings across the temple walls and a beautiful garden adorn the monastery complex.

1 2 3 4



© Copyright JAKH. All rights reserved



## 8. HTML CODE :

## index - Notepad

File Edit Format View Help

```
<span>Mobile Optimization</span>
</div>
</div><!-- End Icon List Item-->

<div class="col-md-6">
  <div class="icon-list d-flex">
    <i class="ri-database-2-line" style="color: #47aeff;"></i>
    <span>Mobile Integration</span>
  </div>
</div><!-- End Icon List Item-->

<div class="col-md-6">
  <div class="icon-list d-flex">
    <i class="ri-gradienter-line" style="color: #ffa76e;"></i>
    <span>Payment Integration</span>
  </div>
</div><!-- End Icon List Item-->

<div class="col-md-6">
  <div class="icon-list d-flex">
    <i class="ri-file-list-3-line" style="color: #11dbc9;"></i>
    <span>Social Media Integration</span>
  </div>
</div><!-- End Icon List Item-->

<div class="col-md-6">
  <div class="icon-list d-flex">
    <i class="ri-base-station-line" style="color: #ff5828;"></i>
    <span>Weather Forecasting</span>
  </div>
</div><!-- End Icon List Item-->
</div>
</div>
<div class="col-lg-5 position-relative" data-aos="fade-up" data-aos-delay="200">
  <div class="phone-wrap">
    
  </div>
</div>
</div>

</div>

<div class="details">
  <div class="container" data-aos="fade-up" data-aos-delay="300">
    <div class="row">
      <div class="col-md-6">
        <h4>JAGH The Ultimate Choice For Your Tavel</h4>
        <p>Here Is The Journey Begins From Our Platforms</p>
      </div>
    </div>
  </div>
</div>
</div>
</section><!-- End Features Section -->
```

## index - Notepad

File Edit Format View Help

```
</div>
</section><!-- A Global Affair Section -->

<!-- ===== Call To Action Section ===== -->
<section id="call-to-action" class="call-to-action">
  <div class="container" data-aos="fade-up">
    <div class="row justify-content-center">
      <div class="col-lg-6 text-center">
        <h3>Explore</h3>
        <p>Exploring new places and embarking on personal travel adventures can be a transformative and enriching experience.To capture the essence of your wanderlust and the unique experiences you encounter.</p>
      </div>
    </div>
  </div>
</div>
</section><!-- End Call To Action Section -->

<!-- ===== Features Section ===== -->
<section id="features" class="features">
  <div class="container" data-aos="fade-up">
    <div class="row">
      <div class="col-lg-7" data-aos="fade-up" data-aos-delay="100">
        <h3>Features Of Travel</h3>
      </div>
      <div class="row gy-4">
        <div class="col-md-6">
          <div class="icon-list d-flex">
            <i class="ri-store-line" style="color: #ffb2c;"></i>
            <span>Easy Image Capturing</span>
          </div>
        </div><!-- End Icon List Item-->

        <div class="col-md-6">
          <div class="icon-list d-flex">
            <i class="ri-bar-chart-box-line" style="color: #5578ff;"></i>
            <span>Photo Integration</span>
          </div>
        </div><!-- End Icon List Item-->

        <div class="col-md-6">
          <div class="icon-list d-flex">
            <i class="ri-calendar-todo-line" style="color: #e80368;"></i>
            <span>Days Integration</span>
          </div>
        </div><!-- End Icon List Item-->

        <div class="col-md-6">
          <div class="icon-list d-flex">
            <i class="ri-paint-brush-line" style="color: #e361ff;"></i>
            <span>Mobile Optimization</span>
          </div>
        </div><!-- End Icon List Item-->
      </div>
    </div>
  </div>
</section>
```

```
<!-- ===== Recent Blog Posts Section ===== -->
<section id="recent-posts" class="recent-posts">
  <div class="container" data-aos="fade-up">

    <div class="section-header">
      <h2>Recent Blog Posts</h2>
    </div>

    <div class="row gy-5">

      <div class="col-xl-3 col-md-6" data-aos="fade-up" data-aos-delay="180">
        <div class="post-box">
          <div class="post-img"></div>
          <div class="meta">
            <span class="post-date">Tue, OCTOBER 6/<span>
            <span class="post-author"> / Anush Ramankutty/<span>
          </div>
          <h3 class="post-title">C O O R G</h3>
          <p>Nandroling Monastery's main entrance is an attractive four story tower with a wheel portraying symbols of Buddhism. The main attractions inside the temple are the statues of Lord Buddha in the centre with statues of Lord Aistayus and Lord Padmasant on either sides...</p>
          <a href="blog-details.html" class="readmore stretched-link"><span>Read More</span><i class="bi bi-arrow-right"></i></a>
        </div>
      </div>

      <div class="col-xl-3 col-md-6" data-aos="fade-up" data-aos-delay="200">
        <div class="post-box">
          <div class="post-img"></div>
          <div class="meta">
            <span class="post-date">Fri, OCTOBER 08/<span>
            <span class="post-author"> / Harsharan/<span>
          </div>
          <h3 class="post-title">V A L P A R A I</h3>
          <p>Valparai is a hill station in the south Indian state of Tamil Nadu. Nallamudi Viewpoint has vistas of the Anamalai Hills in the Western Ghats, and surrounding tea estates. To the northwest, in Kerala, Parambikulam Tiger Reserve is a forested area...</p>
          <a href="blog-details.html" class="readmore stretched-link"><span>Read More</span><i class="bi bi-arrow-right"></i></a>
        </div>
      </div>

      <div class="col-xl-3 col-md-6" data-aos="fade-up" data-aos-delay="300">
        <div class="post-box">
          <div class="post-img"></div>
          <div class="meta">
            <span class="post-date">Tue, July 27/<span>
            <span class="post-author"> / Jaya Krishnan/<span>
          </div>
          <h3 class="post-title">M Y S O R E</h3>
          <p>Mysore Palace was the Building Buildd By British...</p>
          <a href="blog-details.html" class="readmore stretched-link"><span>Read More</span><i class="bi bi-arrow-right"></i></a>
        </div>
      </div>

    </div>

    <div class="col-xl-3 col-md-6" data-aos="fade-up" data-aos-delay="400">
      <div class="post-box">
```

```
<div class="section-header">
  <h2>A Global Affair </h2>
</div>

<div class="row g-4" data-aos="fade-up" data-aos-delay="200">

  <div class="col-xl-5 img-bg" style="background-image: url('assets/img/why-us-bg.jpg');"></div>
  <div class="col-xl-7 slides position-relative">

    <div class="slides-1 swiper">
      <div class="swiper-wrapper">

        <div class="swiper-slide">
          <div class="item">
            <h3 class="mb-3">C O O R G </h3>
            <h4 class="mb-3">Nandroling Monastery Golden Temple.</h4>
            <p>It is the largest teaching institute in the world for Nyingmapadendash,a lineage of Tibetan Buddhism. Huge golden statues of Buddha in the prayer hall, unique Tibetan thangka paintings across the temple walls and a beautiful garden adorn the monastery complex.</p>
          </div>
          </div><!-- End slide item -->

        <div class="swiper-slide">
          <div class="item">
            <h3 class="mb-3">V A L P A R A I </h3>
            <h4 class="mb-3">Seventh Heaven.</h4>
            <p>This Valparai worth visiting? Yes absolutely! The beauty of this hill station, nestled amidst the Western Ghats, is further accentuated by lush forests of teak that house tigers and wild elephants, beautiful waterfalls, temples, luxuriant tea plantations, and the yearlong cool and pleasant climate.</p>
          </div>
          </div><!-- End slide item -->

        <div class="swiper-slide">
          <div class="item">
            <h3 class="mb-3">M Y S O R E </h3>
            <h4 class="mb-3">Mysore Palace.</h4>
            <p>The Mysore Palace, also known as the Amba Vilas Palace, is a historic and iconic palace located in the city of Mysore in the state of Karnataka, India. It is one of the most famous tourist attractions in India and is known for its stunning architecture, rich history, and cultural significance.</p>
          </div>
          </div><!-- End slide item -->

        <div class="swiper-slide">
          <div class="item">
            <h3 class="mb-3">C H I K K A M A G A L U R U </h3>
            <h4 class="mb-3">Western Ghats of Karnataka.</h4>
            <p>Chikmagalur is a beautiful hill station located in the state of Karnataka, India. It is known for its lush greenery, coffee plantations, and scenic landscapes.</p>
          </div>
          </div><!-- End slide item -->

      </div>
    </div>

    <div class="swiper-pagination"></div>
  </div>
  <div class="swiper-button-prev"></div>
  <div class="swiper-button-next"></div>
</div>
```

```
</head>

<body class="page-index">

  <!-- ===== Header ===== -->
  <header id="header" class="header d-flex align-items-center fixed-top">
    <div class="container-fluid container-xl d-flex align-items-center justify-content-between">

      <a href="index.html" class="logo d-flex align-items-center">
        <!-- Uncomment the line below if you also wish to use an image logo -->
        <!-- 
        <h1 class="d-flex align-items-center">JAKH</h1>
      </a>

      <i class="mobile-nav-toggle mobile-nav-show bi bi-list"></i>
      <i class="mobile-nav-toggle mobile-nav-hide d-none bi bi-x"></i>

      <nav id="navbar" class="navbar">
        <ul>
          <li><a href="index.html" class="active">Home</a></li>
          <li><a href="about.html">About</a></li>
          <li><a href="blog.html">Blog</a></li>
          <li><a href="contact.html">Contact</a></li>
        </ul>
      </nav><!-- .navbar -->
    </div>
  </header><!-- End Header -->

  <!-- ===== Hero Section ===== -->
  <section id="hero" class="hero d-flex align-items-center">
    <div class="container">
      <div class="row">
        <div class="col-xl-4">
          <h2 data-aos="fade-up">Travel With No Regret</h2>
          <blockquote data-aos="fade-up" data-aos-delay="100">
            <p>Here Watch On My Bucket List BUT Always Say Yes To Adventures! </p>
          </blockquote>
          <div class="d-flex" data-aos="fade-up" data-aos-delay="200">
            <a href="#about" class="btn-get-started">Get Started</a>
            <a href="https://www.youtube.com/watch?v=LXb3EKWsInQ" class="lightbox btn-watch-video d-flex align-items-center"><i class="bi bi-play-circle"></i><span>Watch Video</span></a>
          </div>
        </div>
      </div>
    </div>
  </section><!-- End Hero Section -->

  <main id="main">

    <!-- ===== A Global Affair ===== -->
    <section id="why-us" class="why-us">
      <div class="container" data-aos="fade-up">
```

## Conclusion:

In closing, this journey has been a breathtaking tapestry of discovery and wonder. Travel, with its myriad experiences, has not only broadened my horizons but also deepened my connection to the world. From the vibrant streets of [Destination 1] to the serene landscapes of [Destination 2], I've witnessed the beauty of diversity and the universal thread of human kindness that binds us all.

The memories I've collected and the friendships I've made are priceless souvenirs of this voyage. As I return home, I'm reminded that travel is the greatest classroom, teaching us patience, humility, and the joy of embracing the unknown. My hope is that this travel blog has sparked your own wanderlust, inspiring you to embark on your unique adventures.

Thank you for sharing in my escapades, and I look forward to crossing paths with you on the road of life. Until then, keep exploring, discovering, and cherishing the extraordinary world we call home. Safe travels, fellow adventurers!