





Filter by Property id

All

Filter by City

All

Filter by Status

All

Filter by Platform

All

Filter by Month

All

Filter by Week

All

1,709M

Revenue

58%

Occupancy %

3.6

Average Rating

50.44%    Change % Vs PM

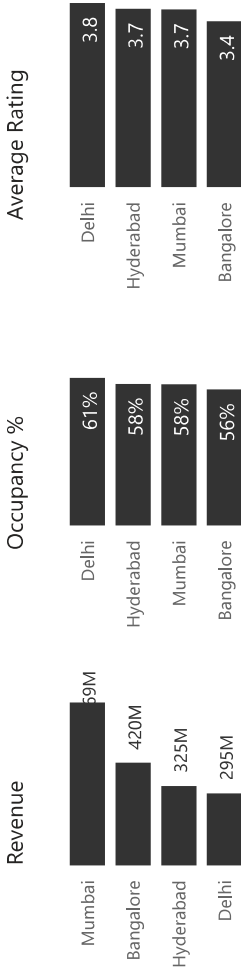
-0.36%

Change % Vs PM

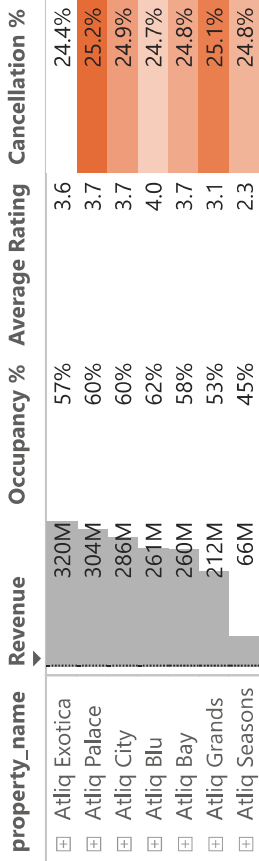
-0.05%

Change % Vs PM

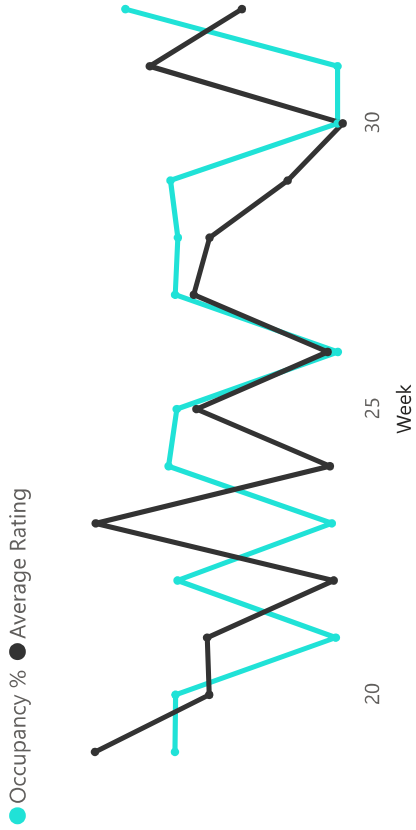
Split by City



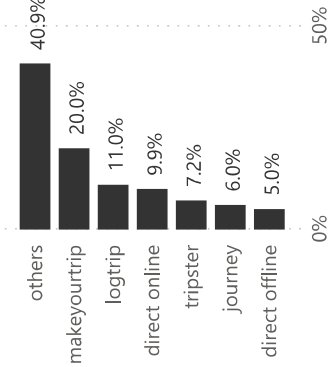
Property by Key Metrics



Trend by Weeks



Booking % by platform



Occupancy % by day type

