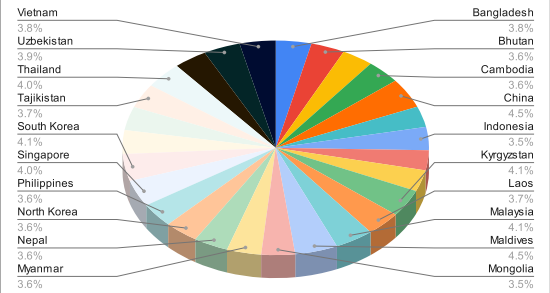
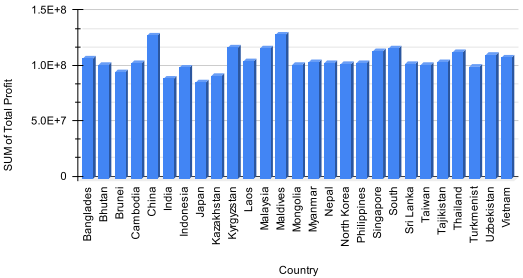
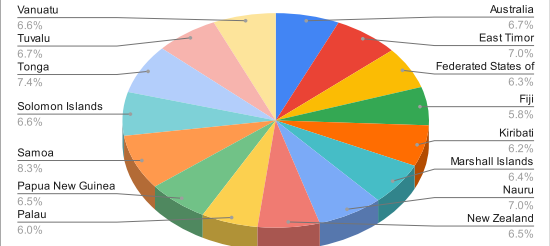
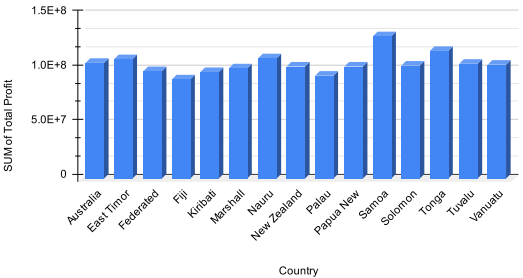


Region	Country	SUM of Units Sold	SUM of Total Profit
Asia	Bangladesh	1374905	108506277.8
	Bhutan	1258842	102771043.1
	Brunei	1220001	95845690.34
	Cambodia	1325765	104154049.8
	China	1563925	129613167.7
	India	1170243	90345318.16
	Indonesia	1383667	100656440.1
	Japan	1235477	86947719.4
	Kazakhstan	1206300	93018978.94
	Kyrgyzstan	1356651	118405467.3
	Laos	1368464	106389540.7
	Malaysia	1451067	117572568.1
	Maldives	1634272	130052986
	Mongolia	1389230	102431369.5
	Myanmar	1309765	104910293.2
	Nepal	1208615	104786927.1
	North Korea	1376140	103786182.9
	Philippines	1394471	104703613.3
	Singapore	1466359	115321422.9
	South Korea	1484524	117485100.9
	Sri Lanka	1334444	103626450.7
	Taiwan	1378224	102683003.5
	Tajikistan	1311376	105422000.4
	Thailand	1464883	114250716.5
	Turkmenistan	1300553	100977360.5
	Uzbekistan	1391247	111898114.8
	Vietnam	1422016	109544700.3
Asia Total		36781426	2886106504
Australia and Oceania	Australia	1380417	105941078.5
	East Timor	1388417	109644441.1
	Federated States of Micronesia	1238198	98936931.61
	Fiji	1320878	90930932.02
	Kiribati	1237890	98005112.5
	Marshall Islands	1320248	100936300
	Nauru	1351457	110319900
	New Zealand	1334413	103080714.4
	Palau	1257917	94528646.89
	Papua New Guinea	1301244	103044154.2
	Samoa	1571773	130245785.3
	Solomon Islands	1295008	103581196.3
	Tonga	1361576	117109320.1
	Tuvalu	1374196	104931024
	Vanuatu	1341227	104574992
Australia and Oceania Total		20074859	1575810529
Central America and the Caribbean	Antigua and Barbuda	1338469	102961295.5
	Barbados	1309602	100444424.5
	Belize	1300953	102033274.3
	Costa Rica	1231822	109864263.6
	Cuba	1302143	108200820.1
	Dominica	1405496	107238545.4
	Dominican Republic	1465548	110336647.5
	El Salvador	1213854	91798258.28
	Grenada	1513856	117571172
	Guatemala	1347168	110504584
	Haiti	1162910	90096146.46
	Honduras	1433801	109959310.1
	Jamaica	1259734	101038401.6
	Nicaragua	1357026	103553615.5
	Panama	1314972	104389042.4
	Saint Kitts and Nevis	1446622	113459140.6
	Saint Lucia	1448297	113873824.3
	Saint Vincent and the Grenadines	1203252	91290434.67
	The Bahamas	1378149	112791626.4
	Trinidad and Tobago	1559938	109792664.4
Central America and the Caribbean Total		26993612	2111197492
Europe	Albania	1497223	117650536
	Andorra	1353651	106266064.6
	Armenia	1226808	96571755.31

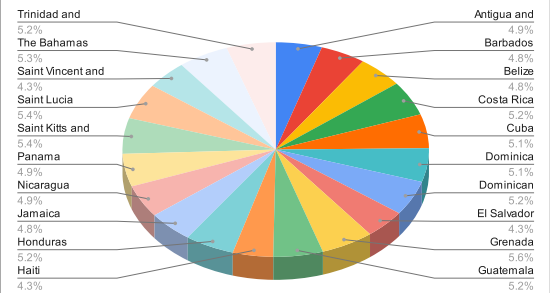
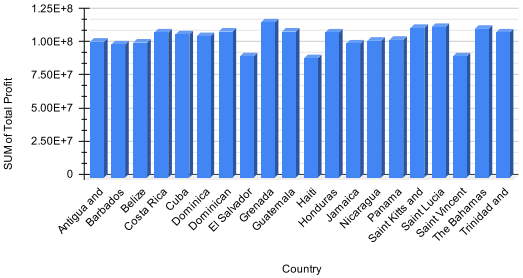
SUM of Total Profit vs. Country



SUM of Total Profit vs. Country



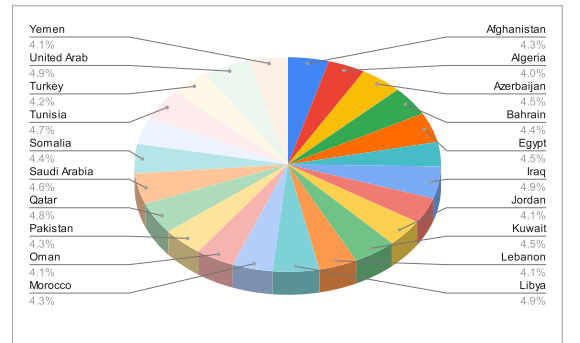
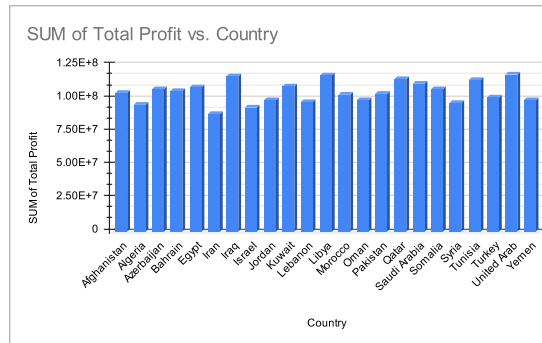
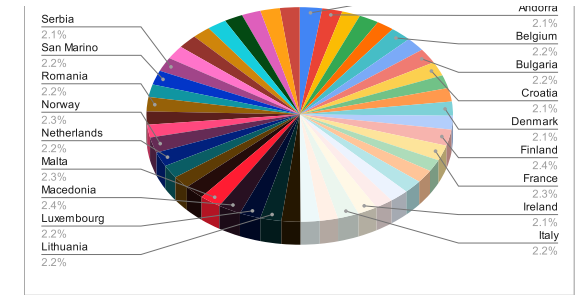
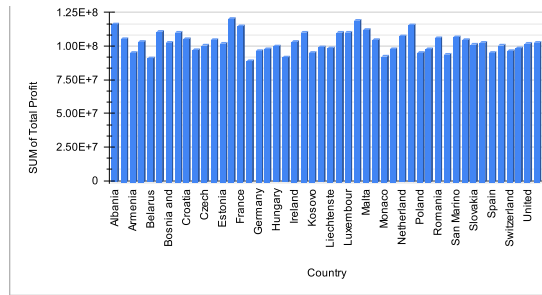
SUM of Total Profit vs. Country



SUM of Total Profit vs. Country



	Austria	1341279	104774817
	Belarus	1237520	92165626.38
	Belgium	1416525	112075954.4
	Bosnia and Herzegovina	1271698	103802461.1
	Bulgaria	1412784	11310325.6
	Croatia	1290332	106319359.9
	Cyprus	1288450	98518518.09
	Czech Republic	1314826	101763238.2
	Denmark	1377914	105792156.9
	Estonia	1335420	103132218.8
	Finland	1571170	121837333.3
	France	1490359	115902402
	Georgia	1197235	89906292.84
	Germany	1301068	97355111.56
	Greece	1276478	99098086.16
	Hungary	1354884	100786106.9
	Iceland	1218912	93079402.83
	Ireland	1384534	104806336.5
	Italy	1435386	111261602
	Kosovo	1256325	96440747.81
	Latvia	1348503	100422172.8
	Liechtenstein	1310255	99585598.59
	Lithuania	1465304	111290366.6
	Luxembourg	1395605	11126529.3
	Macedonia	1435844	120174545.9
	Malta	1482367	113497261.1
	Moldova	1337635	105493890.3
	Monaco	1247698	93880553.77
	Montenegro	1333025	98688957.77
	Netherlands	1459146	108703655.4
	Norway	1415511	116502758.9
	Poland	1301877	96252238.33
	Portugal	1402427	98743109.46
	Romania	1365320	107495978.2
	Russia	1264419	95247188.23
	San Marino	1331191	107579927
	Serbia	1361411	106131901.9
	Slovakia	1298227	102401425.1
	Slovenia	1231884	103873952.8
	Spain	1248336	96185002.25
	Sweden	1218576	101690171.6
	Switzerland	1207430	97495699.91
	Ukraine	1408796	99994563.28
	United Kingdom	1257001	102982597.1
	Vatican City	1324785	103826016.9
Europe Total		64303354	4989882519
Middle East and North Africa			
	Afghanistan	1267968	104056343.4
	Algeria	1353424	95112349.75
	Azerbaijan	1326522	107237288.9
	Bahrain	1308262	105801777.2
	Egypt	1355287	108263147
	Iran	1095357	88061112.96
	Iraq	1462425	116761802.5
	Israel	1241804	93403174.32
	Jordan	1220745	98765124.2
	Kuwait	1380364	108908150.2
	Lebanon	1296637	97582542.8
	Libya	1457936	117571713
	Morocco	1362162	102642774.6
	Oman	1276177	98753844.29
	Pakistan	1273955	103508666.5
	Qatar	1449821	114905505.3
	Saudi Arabia	1488081	111458155.5
	Somalia	1279463	106748182.4
	Syria	1217941	96423795.77
	Tunisia	1403207	114087393.9
	Turkey	1268221	100630459.9
	United Arab Emirates	1482725	118038485.5
	Yemen	1180849	98558636.8



Middle East and North Africa Total		30451153	2407280427
North America	Canada	1415210	112576315.1
	Greenland	1306942	101156923.5
	Mexico	1498526	118182423.2
	United States of America	1384983	110108492.1
North America Total		5605661	442024153.9
Sub-Saharan Africa	Angola	1427894	108490237.1
	Benin	1291689	100111042.2
	Botswana	1339075	103215243.3
	Burkina Faso	1391445	102365300.1
	Burundi	1442330	110888707
	Cameroon	1448663	114729253.5
	Cape Verde	1605986	119180115.5
	Central African Republic	1452946	110421369.7
	Chad	1350184	108140340.8
	Comoros	1152612	91024181.17
	Cote d'Ivoire	1259185	87976426.19
	Democratic Republic of the Congo	1573126	127244137.7
	Djibouti	1363689	112985660.2
	Equatorial Guinea	1393616	103944653
	Eritrea	1325943	102842752
	Ethiopia	1298983	101277197.5
	Gabon	1554672	126067750.9
	Ghana	1406131	110360548.3
	Guinea	1608549	127165450.7
	Guinea-Bissau	1361357	101336483.5
	Kenya	1342356	108262193.6
	Lesotho	1285883	97827901.02
	Liberia	1228160	104164554.1
	Madagascar	1335008	96223609.18
	Malawi	1129028	94461708.45
	Mali	1291079	97891586.28
	Mauritania	1431801	109843982.9
	Mauritius	1330468	107638638.2
	Mozambique	1354679	110375403.2
	Namibia	1517746	121234966.6
	Niger	1189228	95365107.95
	Nigeria	1319795	100570066.1
	Republic of the Congo	1306610	106951481.1
	Rwanda	1373780	116368529
	Sao Tome and Principe	1483341	115526576.9
	Senegal	1304019	94420102.29
	Seychelles	1479989	105573568.2
	Sierra Leone	1407520	108348958
	South Africa	1296430	104519565.4
	South Sudan	1552978	113205720.3
	Sudan	1497106	115343445.7
	Swaziland	1190897	92310679.17
	Tanzania	1352600	106340632.3
	The Gambia	1472021	112921480.6
	Togo	1274130	105013890.4
	Uganda	1362202	101288364.4
	Zambia	1271398	99216719.85
	Zimbabwe	1342557	104659043.4
Sub-Saharan Africa Total		65770884	5115635325
Grand Total		249980949	19527936948

