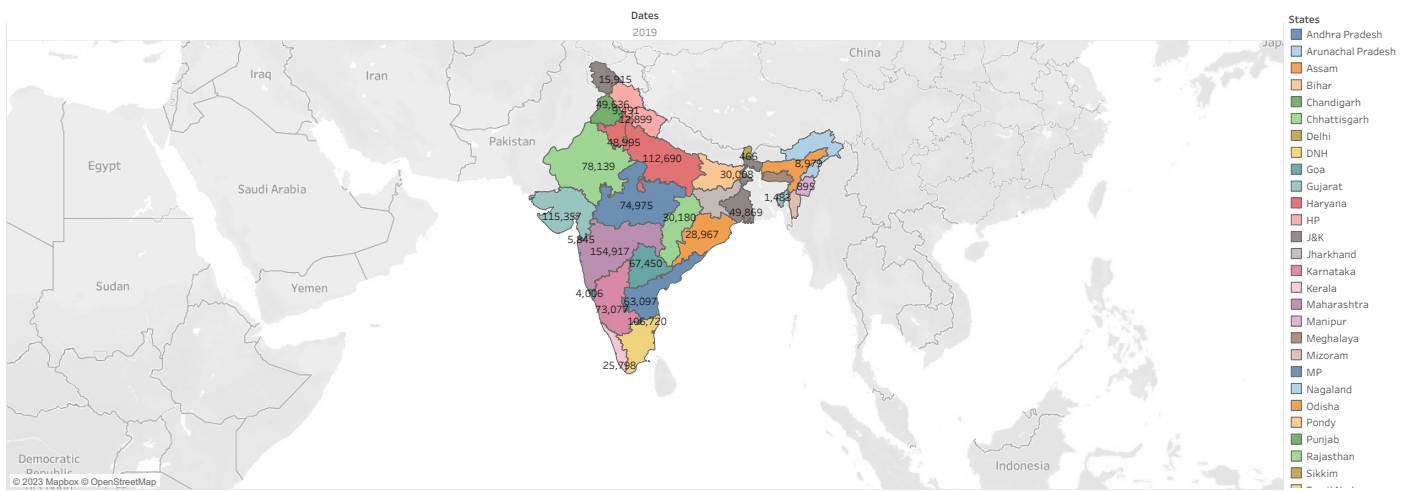


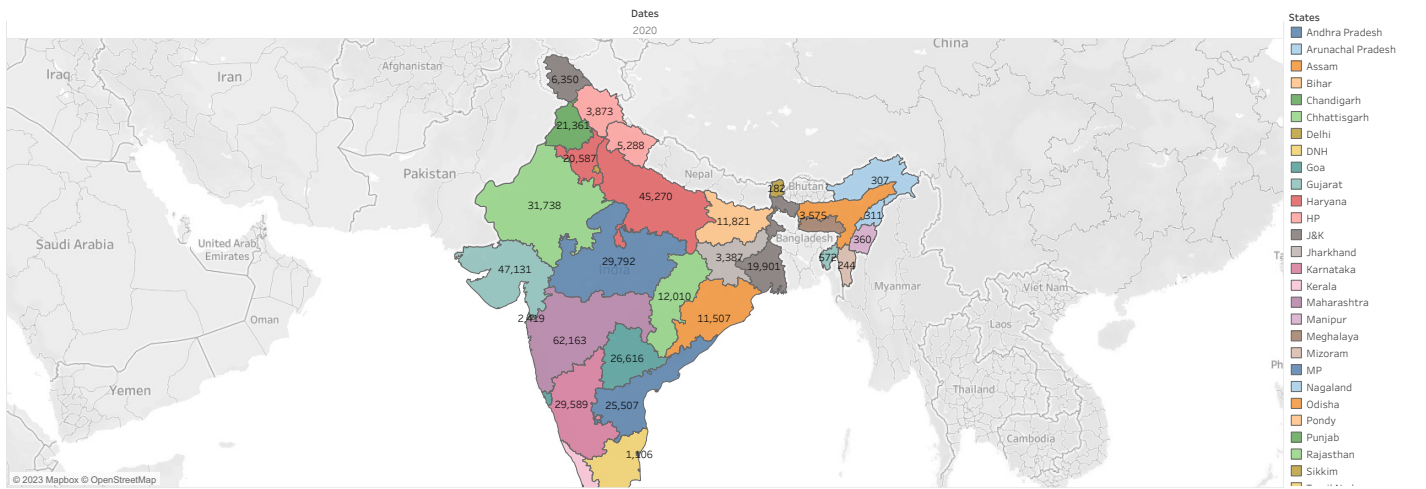
Story on Electricity Consumption in India

| | | | | | | | | | | | |
|-----------------------------------|------------------------------------|--|---|---|--|--------------------------------------|---|------------------------------------|---|---|-----|
| Electricity Consumption by Indi.. | Electricity Consumption by India.. | Bar Plot for Total Electricity Consumpti.. | Region Wise Plot Clearly States Consu.. | Plot defines Top Consumption by India.. | Plot defines Bottom Consumption by India.. | In year 2019 Electricity Consumpti.. | In year 2020 Electricity Consumption in India.. | Electricity Consumption for peri.. | The Most Electricity Consumption is highe.. | Maharashtra has highest usage of Elec.. | I.. |
|-----------------------------------|------------------------------------|--|---|---|--|--------------------------------------|---|------------------------------------|---|---|-----|



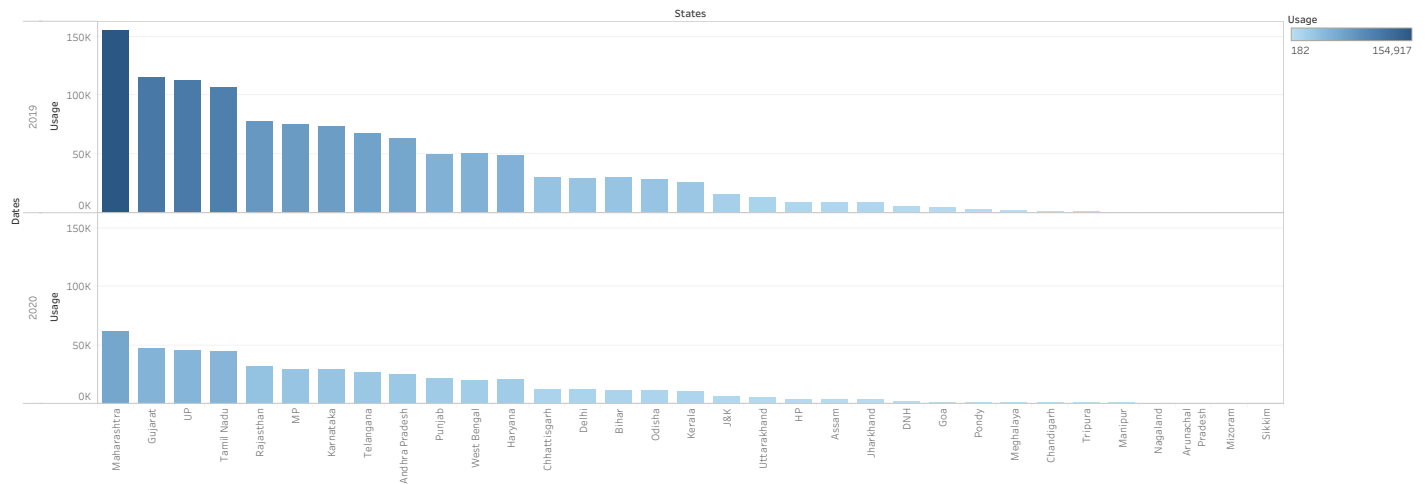
Story on Electricity Consumption in India

| | | | | | | | | | | | |
|-----------------------------------|------------------------------------|--|---|---|--|--------------------------------------|---|------------------------------------|---|---|-----|
| Electricity Consumption by Indi.. | Electricity Consumption by India.. | Bar Plot for Total Electricity Consumpti.. | Region Wise Plot Clearly States Consu.. | Plot defines Top Consumption by India.. | Plot defines Bottom Consumption by India.. | In year 2019 Electricity Consumpti.. | In year 2020 Electricity Consumption in India.. | Electricity Consumption for peri.. | The Most Electricity Consumption is highe.. | Maharashtra has highest usage of Elec.. | I.. |
|-----------------------------------|------------------------------------|--|---|---|--|--------------------------------------|---|------------------------------------|---|---|-----|



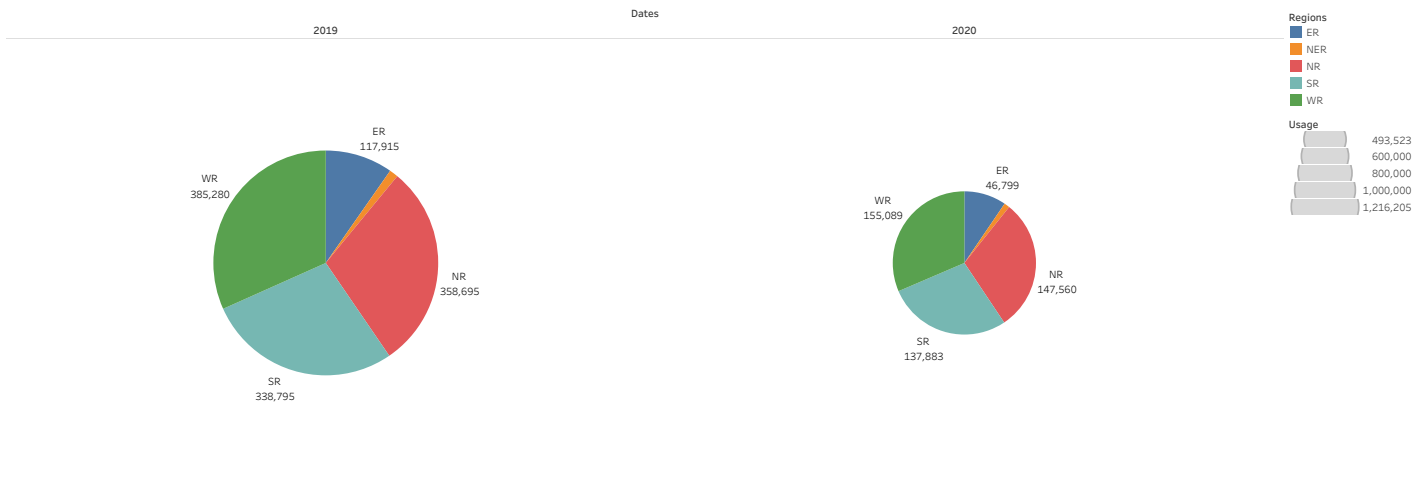
Story on Electricity Consumption in India

| | | | | | | | | | | | |
|-----------------------------------|------------------------------------|--|---|---|--|--------------------------------------|---|------------------------------------|---|---|-----|
| Electricity Consumption by Indi.. | Electricity Consumption by India.. | Bar Plot for Total Electricity Consumpti.. | Region Wise Plot Clearly States Consu.. | Plot defines Top Consumption by India.. | Plot defines Bottom Consumption by India.. | In year 2019 Electricity Consumpti.. | In year 2020 Electricity Consumption in India.. | Electricity Consumption for peri.. | The Most Electricity Consumption is highe.. | Maharashtra has highest usage of Elec.. | I.. |
|-----------------------------------|------------------------------------|--|---|---|--|--------------------------------------|---|------------------------------------|---|---|-----|



Story on Electricity Consumption in India

| | | | | | | | | | | | |
|-----------------------------------|------------------------------------|--|--|---|--|--------------------------------------|--|------------------------------------|---|---|-----|
| Electricity Consumption by Indi.. | Electricity Consumption by India.. | Bar Plot for Total Electricity Consumpti.. | Region Wise Plot Clearly States Consu.. | Plot defines Top Consumption by India.. | Plot defines Bottom Consumption by India.. | In year 2019 Electricity Consumpti.. | In year 2020 Electricity Consumption in India .. | Electricity Consumption for peri.. | The Most Electricity Consumption is highe.. | Maharashtra has highest usage of Elec.. | I.. |
|-----------------------------------|------------------------------------|--|--|---|--|--------------------------------------|--|------------------------------------|---|---|-----|



Story on Electricity Consumption in India



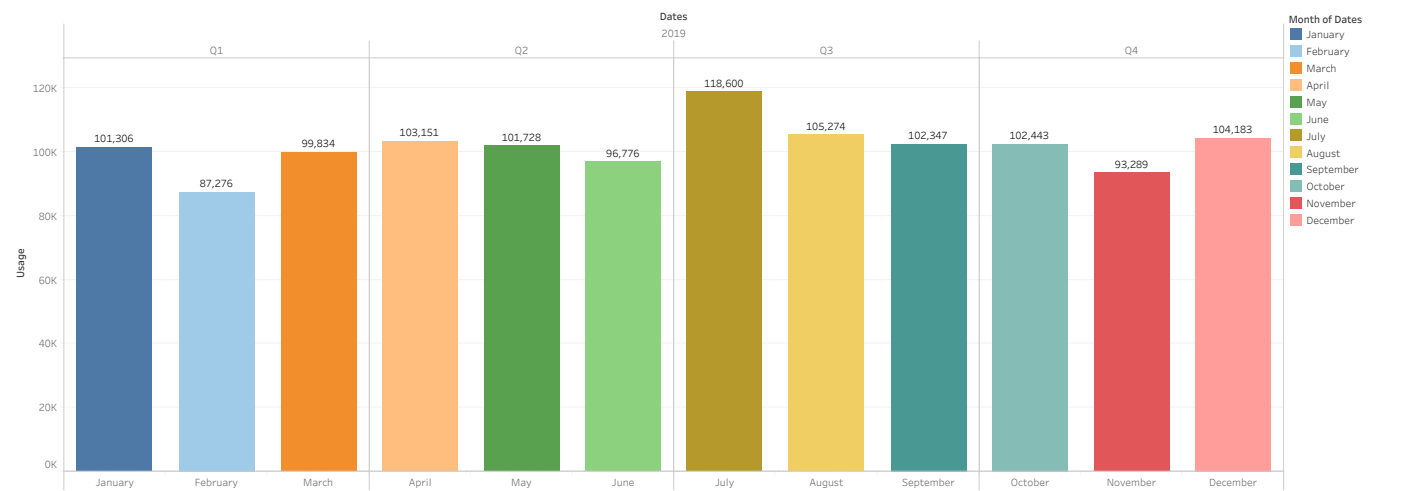
Story on Electricity Consumption in India

| | | | | | | | | | | | |
|-----------------------------------|------------------------------------|--|---|---|--|--------------------------------------|--|------------------------------------|---|---|-----|
| Electricity Consumption by Indi.. | Electricity Consumption by India.. | Bar Plot for Total Electricity Consumpti.. | Region Wise Plot Clearly States Consu.. | Plot defines Top Consumption by India.. | Plot defines Bottom Consumption by India.. | In year 2019 Electricity Consumpti.. | In year 2020 Electricity Consumption in India .. | Electricity Consumption for peri.. | The Most Electricity Consumption is highe.. | Maharashtra has highest usage of Elec.. | I.. |
|-----------------------------------|------------------------------------|--|---|---|--|--------------------------------------|--|------------------------------------|---|---|-----|



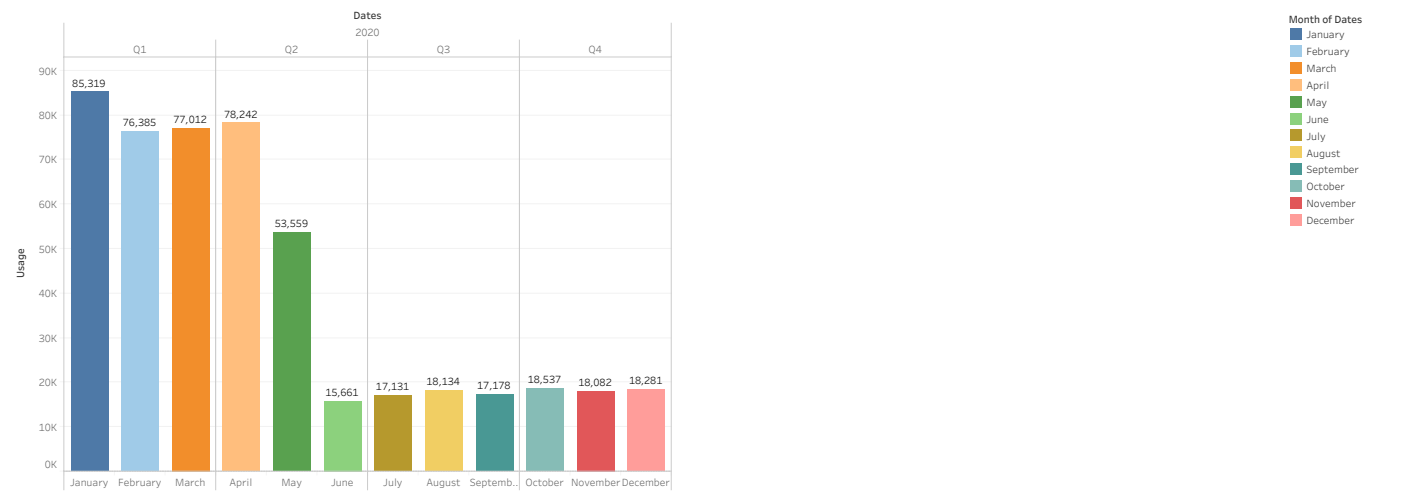
Story on Electricity Consumption in India

| | | | | | | | | | | |
|------------------------------------|--|---|---|--|--------------------------------------|--|------------------------------------|---|---|---|
| Electricity Consumption by India.. | Bar Plot for Total Electricity Consumpti.. | Region Wise Plot Clearly States Consu.. | Plot defines Top Consumption by India.. | Plot defines Bottom Consumption by India.. | In year 2019 Electricity Consumpti.. | In year 2020 Electricity Consumption in India .. | Electricity Consumption for peri.. | The Most Electricity Consumption is highe.. | Maharashtra has highest usage of Elec.. | In Year 2019 in Electricity Consumpti.. |
|------------------------------------|--|---|---|--|--------------------------------------|--|------------------------------------|---|---|---|



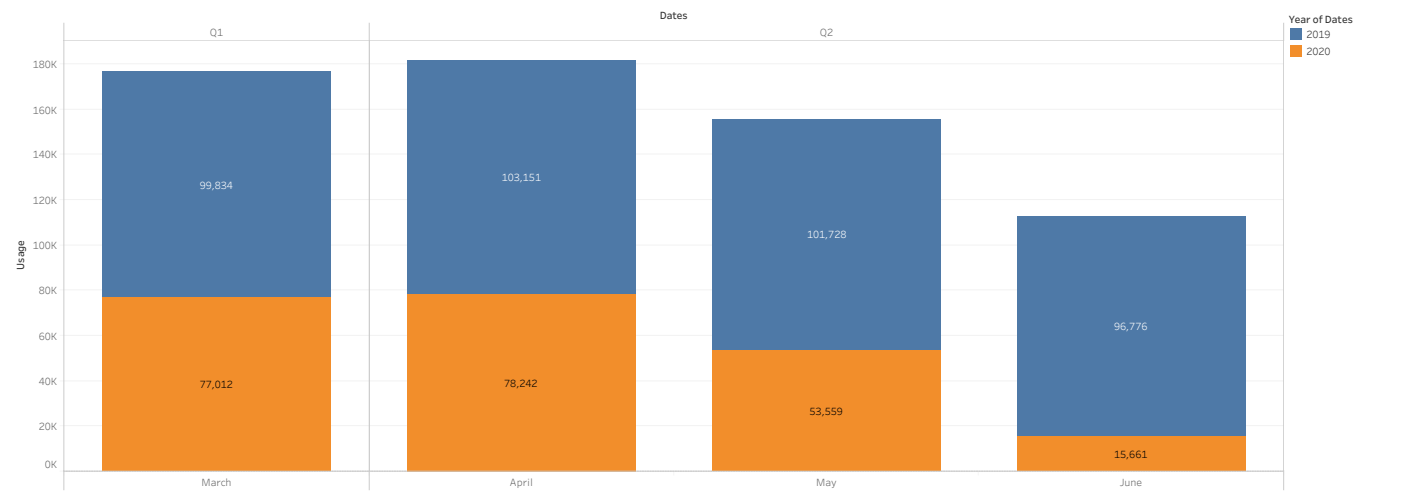
Story on Electricity Consumption in India

| | | | | | | | | | | |
|------------------------------------|--|---|---|--|--------------------------------------|---|------------------------------------|---|---|---|
| Electricity Consumption by India.. | Bar Plot for Total Electricity Consumpti.. | Region Wise Plot Clearly States Consu.. | Plot defines Top Consumption by India.. | Plot defines Bottom Consumption by India.. | In year 2019 Electricity Consumpti.. | In year 2020 Electricity Consumption in India .. | Electricity Consumption for peri.. | The Most Electricity Consumption is highe.. | Maharashtra has highest usage of Elec.. | In Year 2019 in Electricity Consumpti.. |
|------------------------------------|--|---|---|--|--------------------------------------|---|------------------------------------|---|---|---|



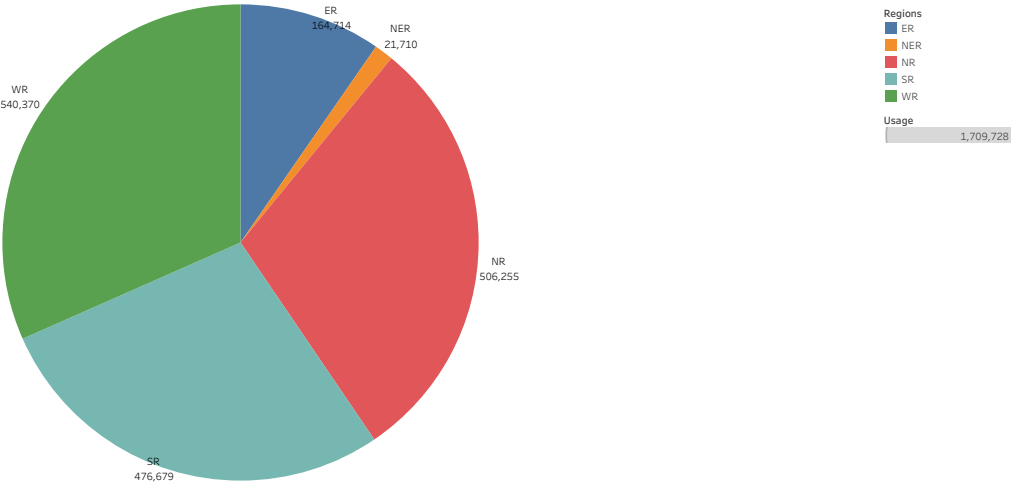
Story on Electricity Consumption in India

| | | | | | | | | | | |
|------------------------------------|--|---|---|--|--------------------------------------|--|------------------------------------|---|---|---|
| Electricity Consumption by India.. | Bar Plot for Total Electricity Consumpti.. | Region Wise Plot Clearly States Consu.. | Plot defines Top Consumption by India.. | Plot defines Bottom Consumption by India.. | In year 2019 Electricity Consumpti.. | In year 2020 Electricity Consumption in India .. | Electricity Consumption for peri.. | The Most Electricity Consumption is highe.. | Maharashtra has highest usage of Elec.. | In Year 2019 in Electricity Consumpti.. |
|------------------------------------|--|---|---|--|--------------------------------------|--|------------------------------------|---|---|---|



Story on Electricity Consumption in India

| | | | | | | | | | | |
|------------------------------------|--|---|---|--|--------------------------------------|--|------------------------------------|---|---|---|
| Electricity Consumption by India.. | Bar Plot for Total Electricity Consumpti.. | Region Wise Plot Clearly States Consu.. | Plot defines Top Consumption by India.. | Plot defines Bottom Consumption by India.. | In year 2019 Electricity Consumpti.. | In year 2020 Electricity Consumption in India .. | Electricity Consumption for peri.. | The Most Electricity Consumption is highe.. | Maharashtra has highest usage of Elec.. | In Year 2019 in Electricity Consumpti.. |
|------------------------------------|--|---|---|--|--------------------------------------|--|------------------------------------|---|---|---|



Story on Electricity Consumption in India

| | | | | | | | | | | | |
|----|------------------------------------|--|---|---|--|--------------------------------------|--|------------------------------------|--|--|---|
| El | Electricity Consumption by India.. | Bar Plot for Total Electricity Consumpti.. | Region Wise Plot Clearly States Consu.. | Plot defines Top Consumption by India.. | Plot defines Bottom Consumption by India.. | In year 2019 Electricity Consumpti.. | In year 2020 Electricity Consumption in India .. | Electricity Consumption for peri.. | The Most Electricity Consumption is high.. | Maharashtra has highest usage of Elec.. | In Year 2019 in Electricity Consumpti.. |
|----|------------------------------------|--|---|---|--|--------------------------------------|--|------------------------------------|--|--|---|



Story on Electricity Consumption in India

| | | | | | | | | | | |
|------------------------------------|--|---|---|--|--------------------------------------|--|------------------------------------|---|---|---|
| Electricity Consumption by India.. | Bar Plot for Total Electricity Consumpti.. | Region Wise Plot Clearly States Consu.. | Plot defines Top Consumption by India.. | Plot defines Bottom Consumption by India.. | In year 2019 Electricity Consumpti.. | In year 2020 Electricity Consumption in India .. | Electricity Consumption for peri.. | The Most Electricity Consumption is highe.. | Maharashtra has highest usage of Elec.. | In Year 2019 in Electricity Consumpti.. |
|------------------------------------|--|---|---|--|--------------------------------------|--|------------------------------------|---|---|---|

