

Story 1

TOTAL WINNERS	TOTAL CRIMINAL CASES	TOTAL VOTES IN LG	GENERAL VOTES DIVIDED BY THEIR EDUCATIONAL QUALI..	TOTAL ELECTORS & TOTAL WINNERS IN EACH CONSTITUENCY	TOTAL POSTAL VOTES IN EACH PARTY	TOP 10 WINNERS STATES
---------------	-------------------------	-------------------	--	--	-------------------------------------	-----------------------------

Total Winners
539

Story 1

TOTAL WINNERS	TOTAL CRIMINAL CASES	TOTAL VOTES IN LG	GENERAL VOTES DIVIDED BY THEIR EDUCATIONAL QUALI..	TOTAL ELECTORS & TOTAL WINNERS IN EACH CONSTITUENCY	TOTAL POSTAL VOTES IN EACH PARTY	TOP 10 WINNERS STATES
---------------	----------------------	-------------------	--	---	----------------------------------	-----------------------

Total Criminal Cases
2,018

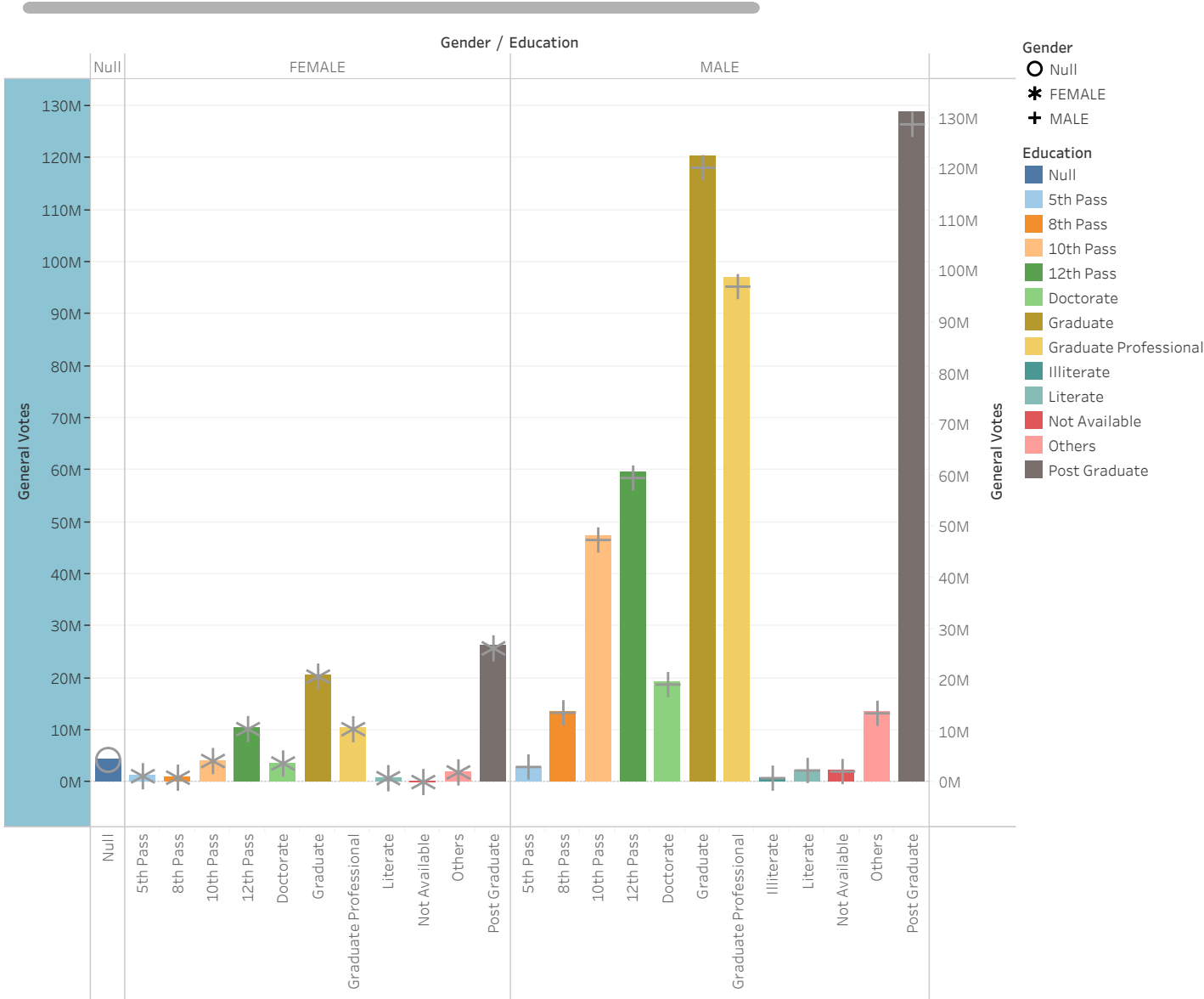
Story 1

TOTAL WINNERS	TOTAL CRIMINAL CASES	TOTAL VOTES IN LG	GENERAL VOTES DIVIDED BY THEIR EDUCATIONAL QUALI..	TOTAL ELECTORS & TOTAL WINNERS IN EACH CONSTITUENCY	TOTAL POSTAL VOTES IN EACH PARTY	TOP 10 WINNERS STATES
---------------	-------------------------	-------------------	--	--	-------------------------------------	-----------------------------

Total Votes
59,42,40,703

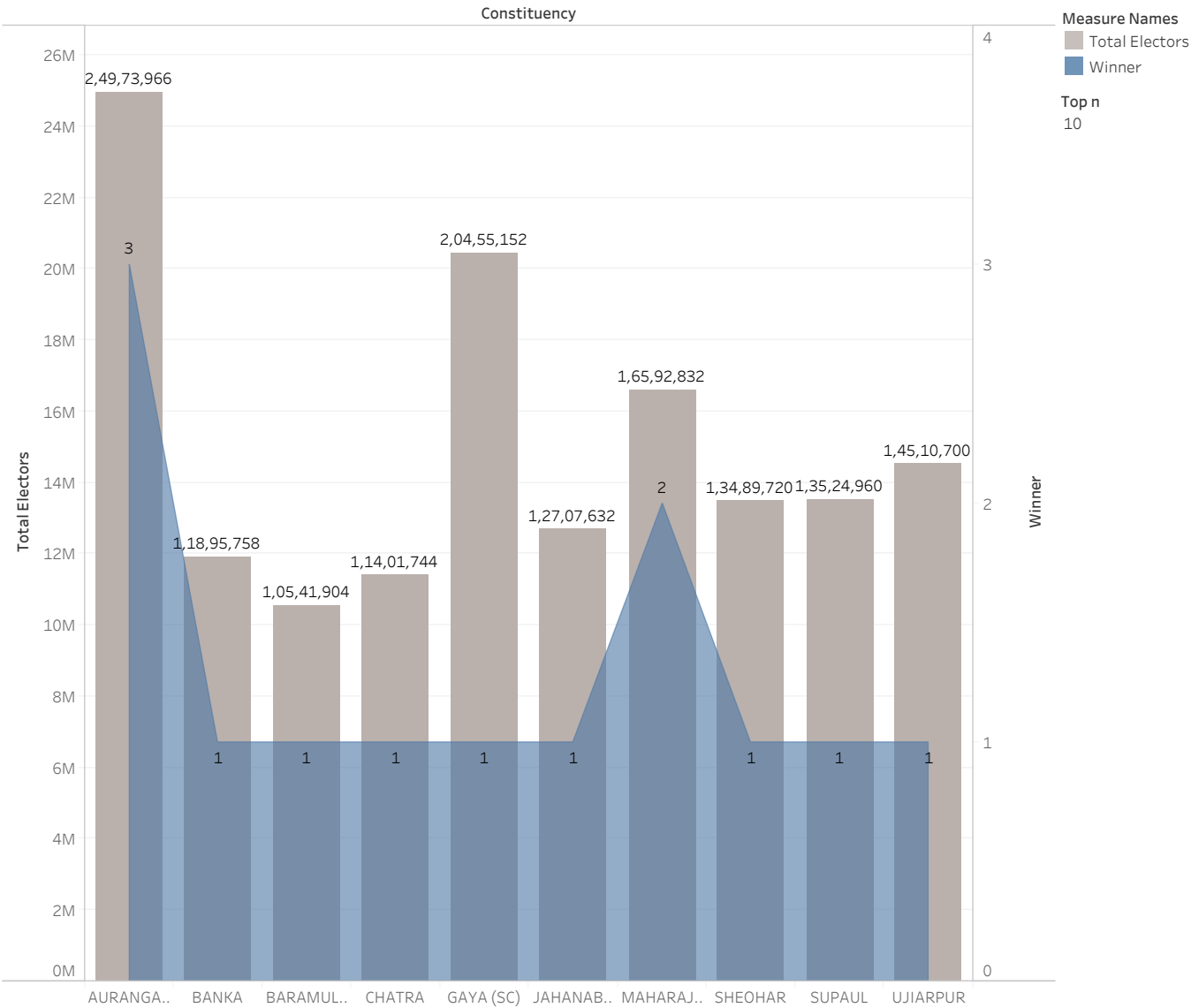
Story 1

TOTAL WINNERS	TOTAL CRIMINAL CASES	TOTAL VOTES IN LG	GENERAL VOTES DIVIDED BY THEIR EDUCATIONAL QUALI..	TOTAL ELECTORS & TOTAL WINNERS IN EACH CONSTITUENCY	TOTAL POSTAL VOTES IN EACH PARTY	TOP 10 WINNERS STATES
---------------	----------------------	-------------------	--	---	----------------------------------	-----------------------



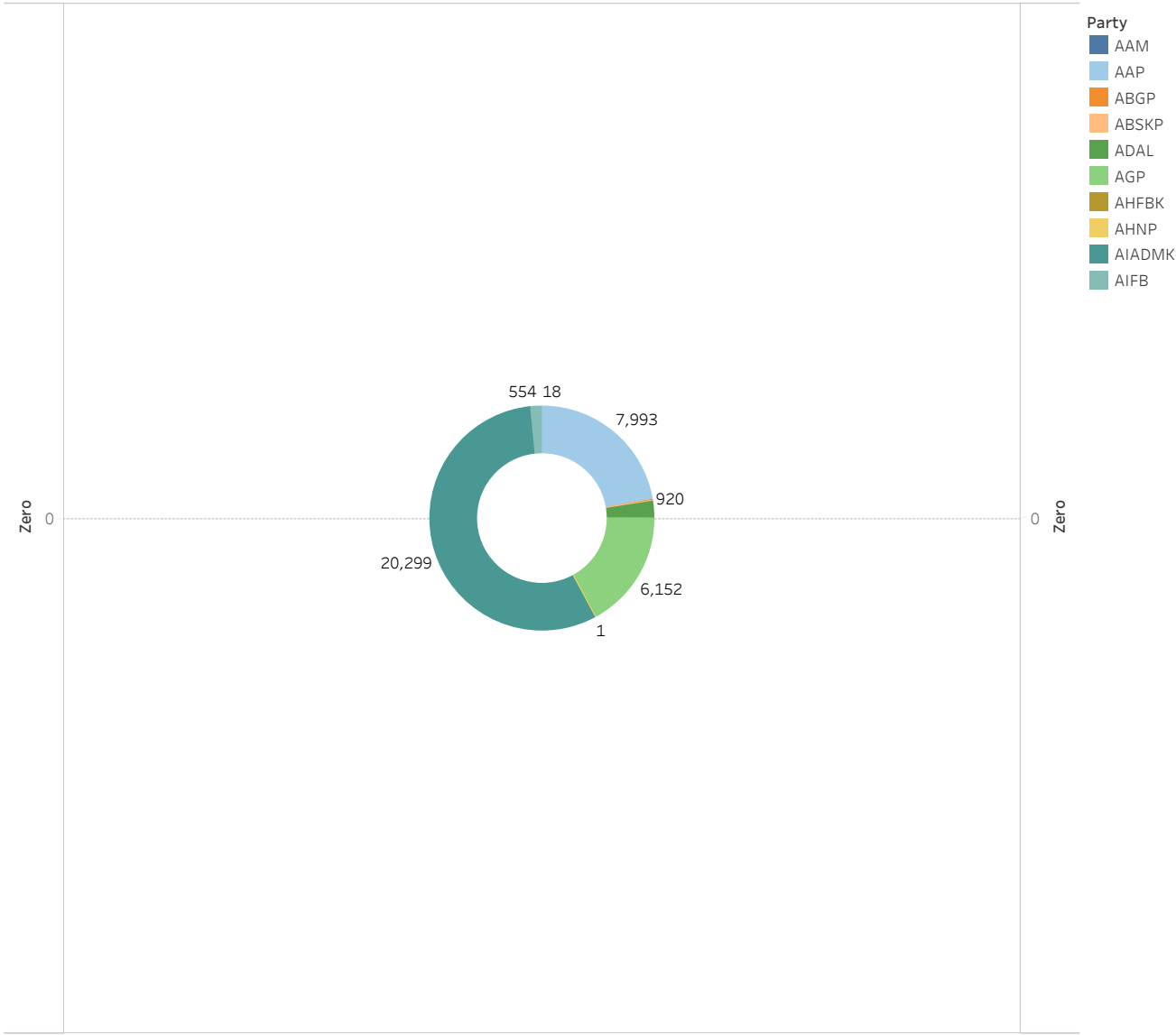
Story 1

TOTAL CRIMINAL CASES	TOTAL VOTES IN LG	GENERAL VOTES DIVIDED BY THEIR EDUCATIONAL QUALI..	TOTAL ELECTORS & TOTAL WINNERS IN EACH CONSTITUENCY	TOTAL POSTAL VOTES IN EACH PARTY	TOP 10 WINNERS STATES	TOTAL POSTAL VOTES & GENERAL VOTES BY STATE W..
----------------------	-------------------	--	---	----------------------------------	-----------------------	---



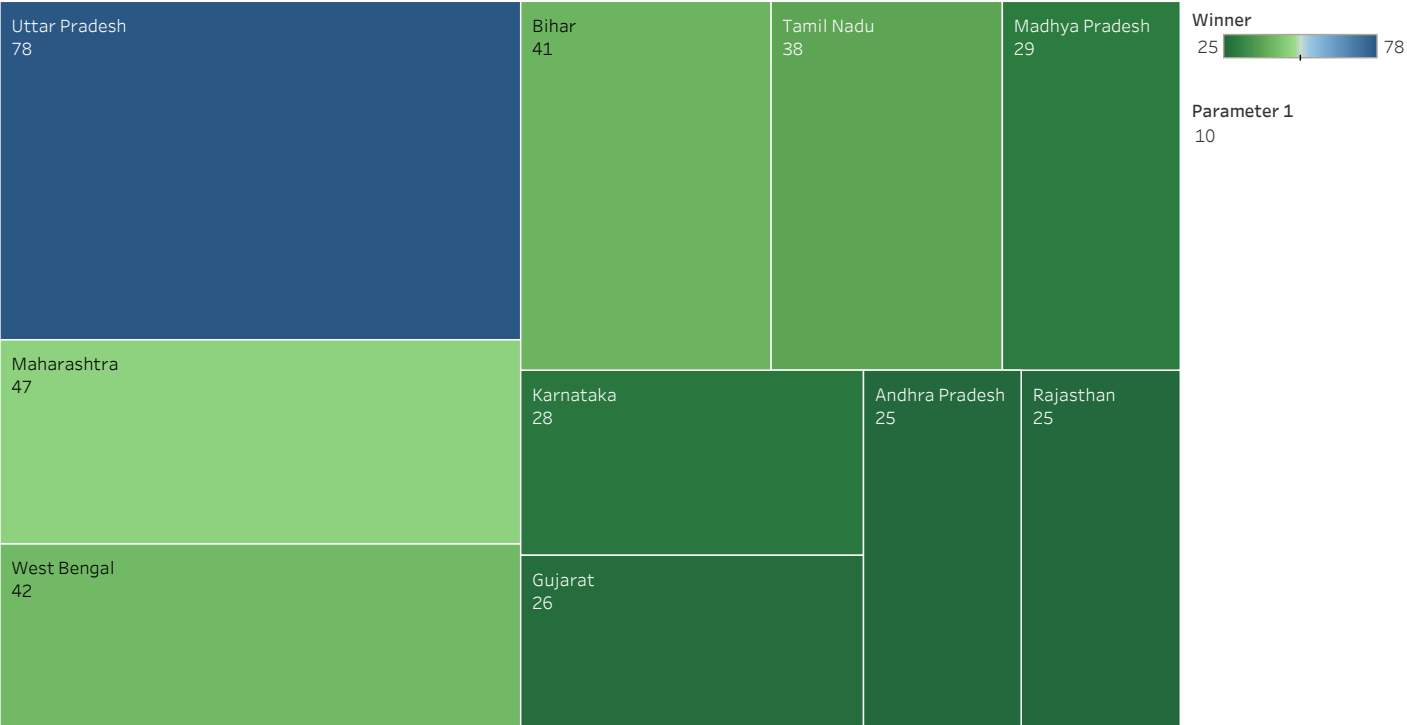
Story 1

TOTAL VOTES IN LG	GENERAL VOTES DIVIDED BY THEIR EDUCATIONAL QUALI..	TOTAL ELECTORS & TOTAL WINNERS IN EACH CONSTITUENCY	TOTAL POSTAL VOTES IN EACH PARTY	TOP 10 WINNERS STATES	TOTAL POSTAL VOTES & GENERAL VOTES BY STATE WISE	CRIMINAL CASES BY STATE WISE
-------------------	--	---	----------------------------------	-----------------------	--	------------------------------



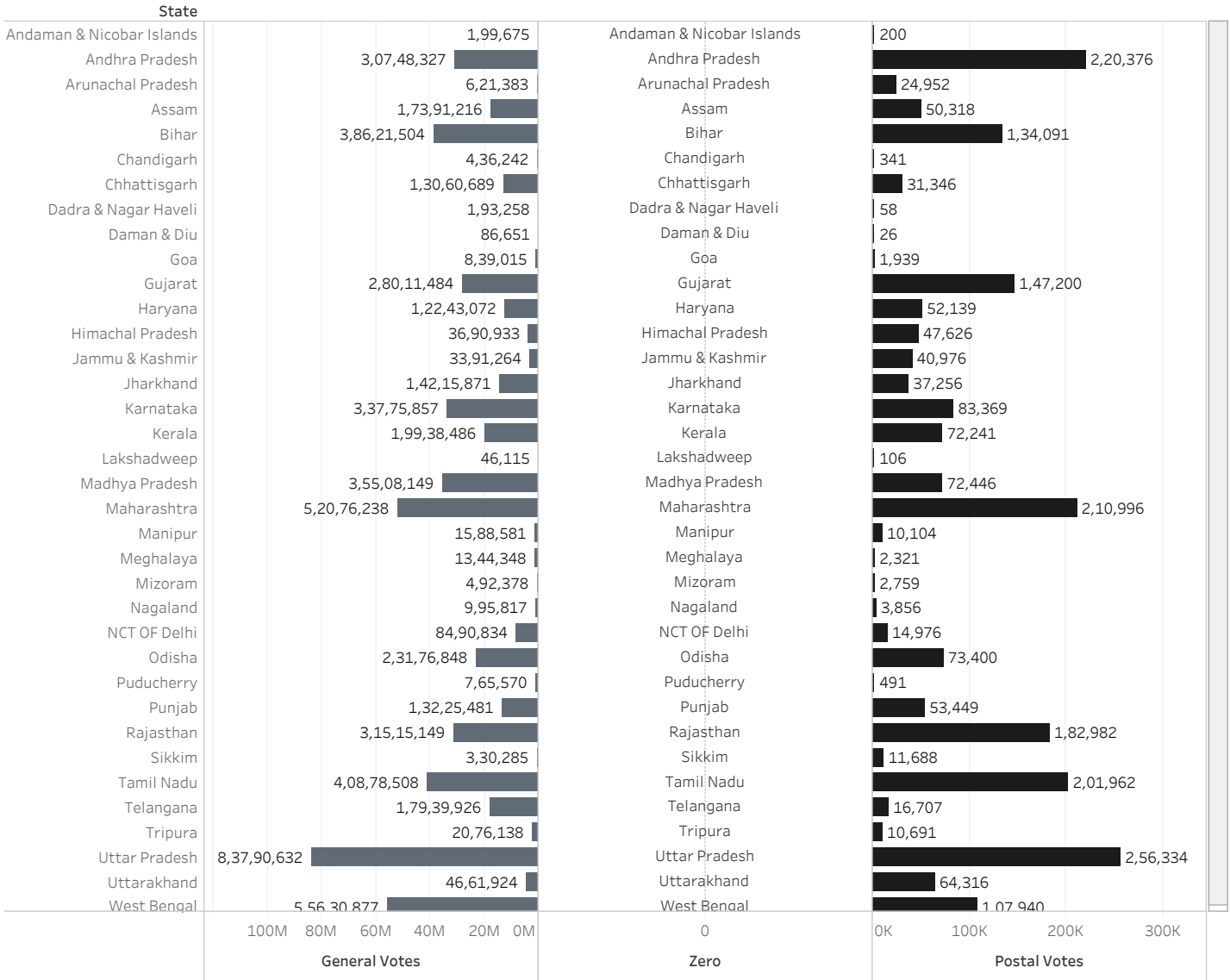
Story 1

GENERAL VOTES DIVIDED BY THEIR EDUCATI...	TOTAL ELECTORS & TOTAL WINNERS IN EACH CONSTITUENCY	TOTAL POSTAL VOTES IN EACH PARTY	TOP 10 WINNERS STATES	TOTAL POSTAL VOTES & GENERAL VOTES BY STATE WISE	CRIMINAL CASES BY STATE WISE	TOP 10 WINNERS BY PARTY WISE
---	---	-------------------------------------	--------------------------	--	---------------------------------	---------------------------------



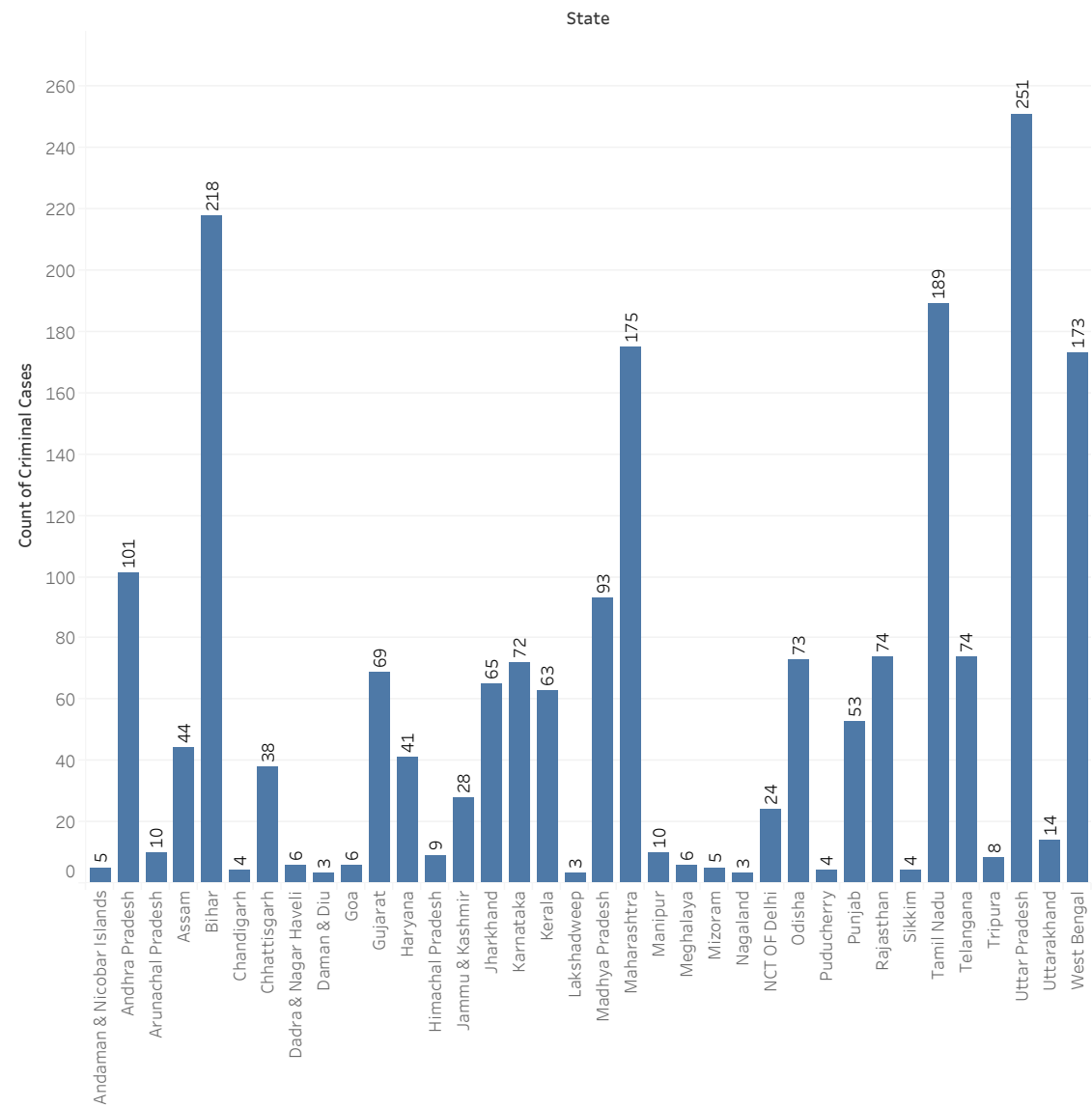
Story 1

TOTAL ELECTORS & TOTAL WINNERS IN EA..	TOTAL POSTAL VOTES IN EACH PARTY	TOP 10 WINNERS STATES	TOTAL POSTAL VOTES & GENERAL VOTES BY STATE WISE	CRIMINAL CASES BY STATE WISE	TOP 10 WINNERS BY PARTY WISE	WINNERS BY CATEGORY & EDUCATIONAL QUA..
--	----------------------------------	-----------------------	--	------------------------------	------------------------------	---



Story 1

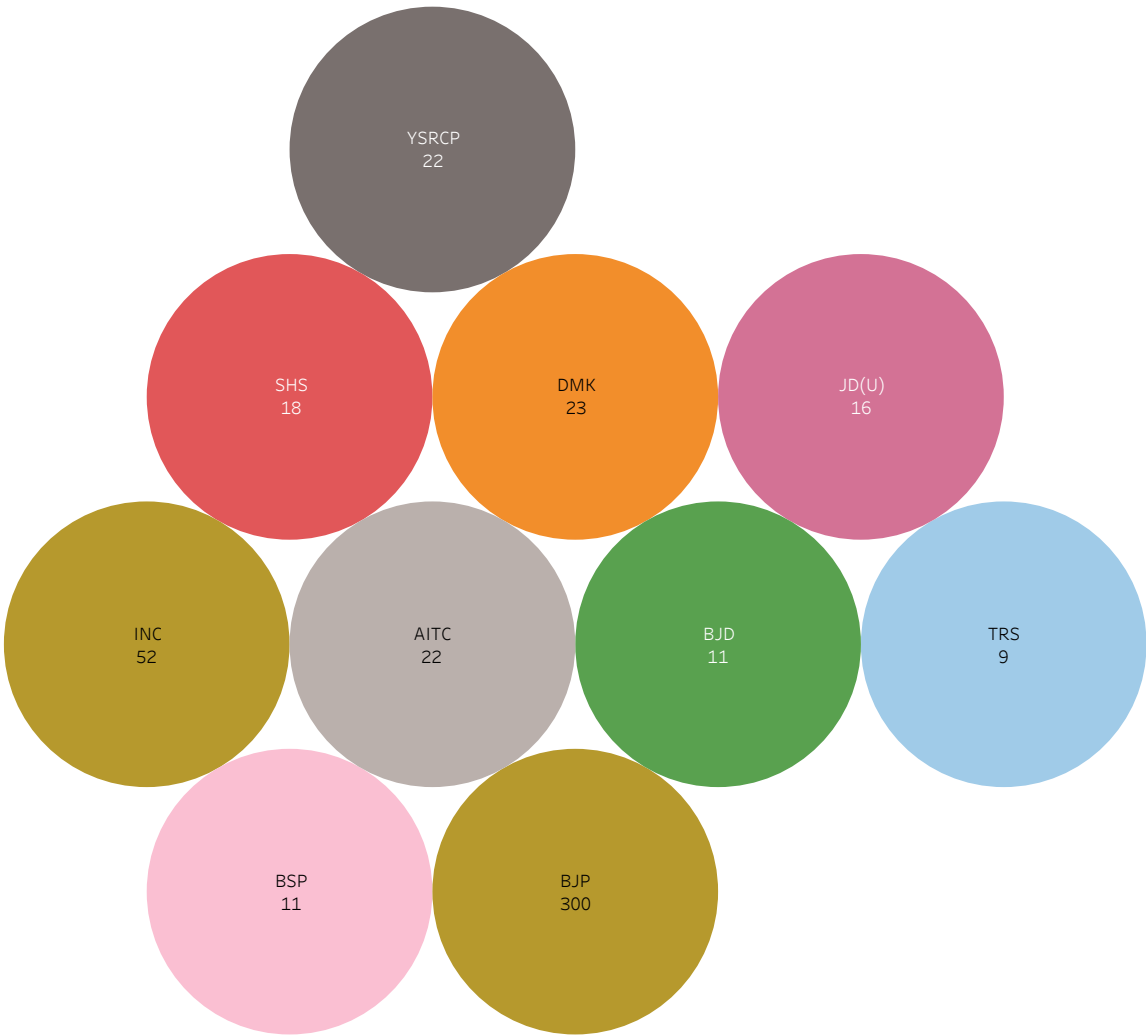
TOTAL ELECTORS & TOTAL WINN..	TOTAL POSTAL VOTES IN EACH PARTY	TOP 10 WINNERS STATES	TOTAL POSTAL VOTES & GENERAL VOTES BY STATE WISE	CRIMINAL CASES BY STATE WISE	TOP 10 WINNERS BY PARTY WISE	WINNERS BY CATEGORY & EDUCATIONAL QUALI..
-------------------------------	----------------------------------	-----------------------	--	------------------------------	------------------------------	---



Story 1

TOTAL ELECTORS & TOTAL WINN..	TOTAL POSTAL VOTES IN EACH PARTY	TOP 10 WINNERS STATES	TOTAL POSTAL VOTES & GENERAL VOTES BY STATE WISE	CRIMINAL CASES BY STATE WISE	TOP 10 WINNERS BY PARTY WISE	WINNERS BY CATEGORY & EDUCATIONAL QUALI..
-------------------------------	----------------------------------	-----------------------	--	------------------------------	------------------------------	---

Top n
10



Story 1

TOTAL ELECTORS & TOTAL WINN..	TOTAL POSTAL VOTES IN EACH PARTY	TOP 10 WINNERS STATES	TOTAL POSTAL VOTES & GENERAL VOTES BY STATE WISE	CRIMINAL CASES BY STATE WISE	TOP 10 WINNERS BY PARTY WISE	WINNERS BY CATEGORY & EDUCATIONAL QUALI..
-------------------------------	----------------------------------	-----------------------	--	------------------------------	------------------------------	---

Education

Category	Null	5th Pass	8th Pass	10th Pass	12th Pass	Doctora..	Gradua..	Graduat e Profe..	Illiterate	Literate	Not Available	Others	Post Gra duate
Null	0												
GENERAL		2	8	35	49	17	103	73	1	1	0	14	96
SC		1	3	8	10	6	18	12	0	1	0	1	25
ST		1	1	2	10	0	11	14	0	0		2	14