

PROJECT REPORT TEMPLATE

1. INTRODUCTION:

1.1 OVERVIEW:

visa slot refers to a time slot or appointment allotted by a consulate or embassy for individuals to submit their visa application or attend a visa interview. It serves as a scheduled time for applicants to present their documents, provide additional information, and answer questions related to their visa application.

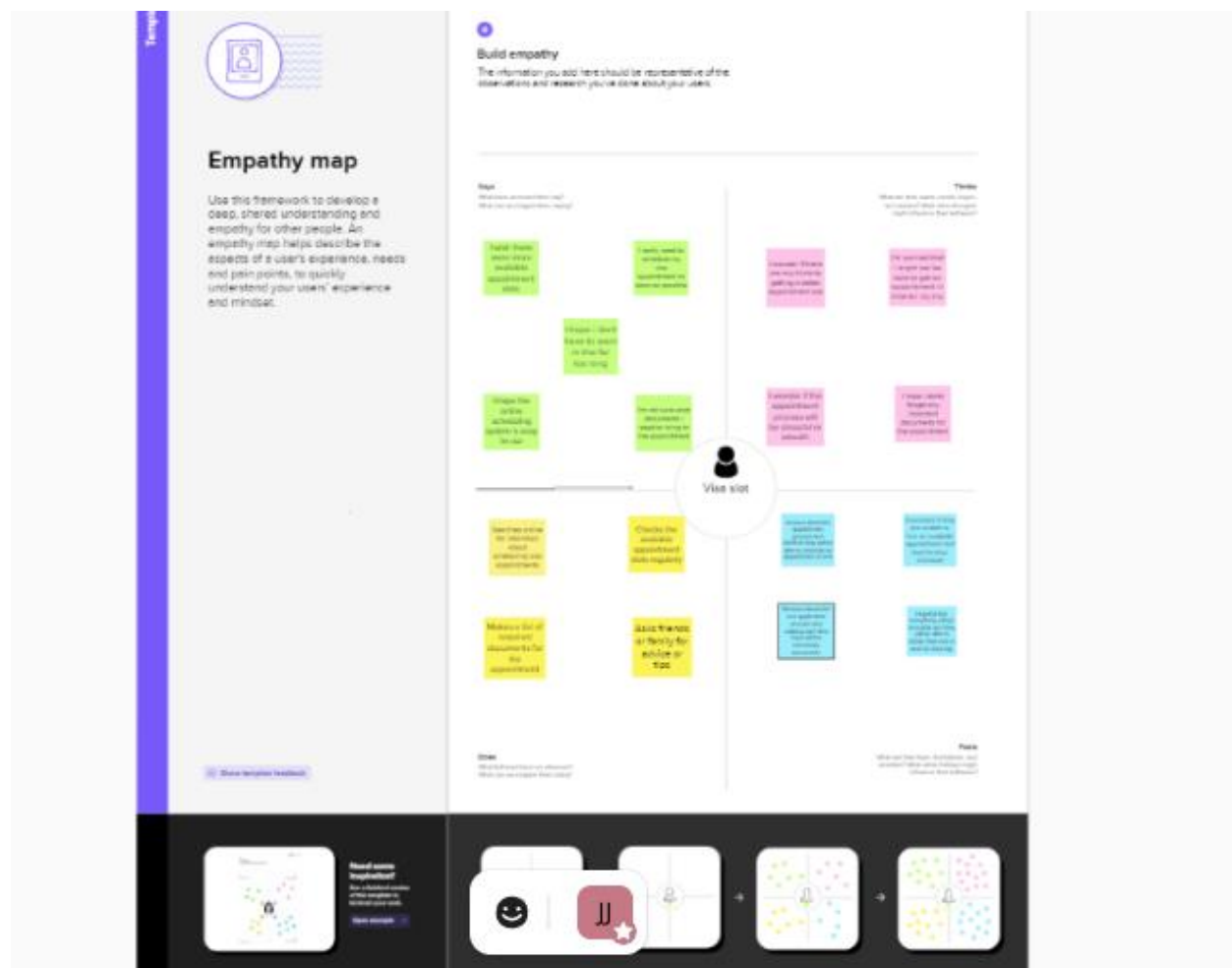
PURPOSE

The purpose of a visa slot is to streamline the visa application process and ensure that consulates or embassies can efficiently manage the large number of applications they receive. Visa slots help in avoiding long waiting times and overcrowding at the consulate or embassy, providing a systematic approach to visa processing.


Visa slots also serve the purpose of ensuring that consulates or embassies have sufficient time and resources to review and evaluate each visa application thoroughly. By allotting specific time slots, consulates or embassies can allocate adequate time to assess the eligibility of applicants, verify their documents, and conduct interviews, if required.

Visa slots also provide a level of convenience for applicants, as they can schedule their visa application submission or interview at a time that is convenient for them, based on the availability of slots. This allows applicants to plan their travel and accommodation accordingly, and avoid unnecessary delays or inconveniences.

2.1. EMPATHY MAP



2.2 IDEATION & BRAINSTORMING MAP



Brainstorm & idea prioritization

Use this template in your own brainstorming sessions so your team can unleash their imagination and start shaping concepts even if you're not sitting in the same room.

🕒 10 minutes to prepare
👥 1 hour to collaborate
👤 2-8 people recommended

Before you collaborate

A little bit of preparation goes a long way with this session. Here's what you need to do to get going.

🕒 10 minutes

- Team gathering**
Define who should participate in the session and send an invite. Share relevant information or pre-work ahead.
- Set the goal**
Think about the problem you'll be focusing on solving in the brainstorming session.
- Learn how to use the facilitation tools**
Use the Facilitation Superpowers to run a happy and productive session.
[Open article](#)

1 Define your problem statement

What problem are you trying to solve? Frame your problem as a how might we statement. This will be the focus of your brainstorm.

🕒 5 minutes

Lack of Transparency and Accessibility in Visa slot Booking Process

Key rules of brainstorming

To run an smooth and productive session

- Stay in topic.
- Defer judgement.
- Go for volume.
- Encourage wild ideas.
- Listen to others.
- If possible, be visual.

2 Brainstorm

Write down any ideas that come to mind that address your problem statement.

🕒 10 minutes

sobiya

- Lack of Availability
- Complex Process
- Technical Issues
- Time Constraints

Valarmathi



- Language Barriers
- Extend Booking Windows
- Simplify Process
- Provide Multilingual Support

Suvetha

- Streamline Reservation Requirements
- Provide Clear Information
- Explore Alternative Options
- Seek Feedback

Karthikadevi

- Enhance Customer Service
- Utilize Technology
- Implement Dynamic Pricing
- Improve Communication Channels



Group ideas

Teamwork sharing your ideas while clustering similar or related notes as you go. Once all sticky notes have been grouped, give each cluster a sentence for title. The cluster is bigger than the sticky notes, try and use it as you and break it up into smaller sub-groups.

20 minutes



Prioritize

Your team should all be on the same page about what's important moving forward. Place your ideas on this grid to determine which ideas are important and which are feasible.

20 minutes



After you collaborate

You can export the mural as an image or pdf to share with members of your company who might be helpful.

Quick add-ons

- Share the mural**
Share a view link to the mural with stakeholders to keep them in the loop about the outcome of the session.
- Export the mural**
Export a copy of the mural as a PNG or PDF to attach to emails, include in slides, or save in your drive.

Keep moving forward

- Strategy blueprint**
Define the components of a new idea or strategy.
[Open the template](#)
- Customer experience journey map**
Understand customer needs, motivations, and priorities for an experience.
[Open the template](#)
- Strengths, weaknesses, opportunities & threats**
Identify strengths, weaknesses, opportunities, and threats (SWOT) to develop a plan.
[Open the template](#)

[Share template feedback](#)



3.RESULT

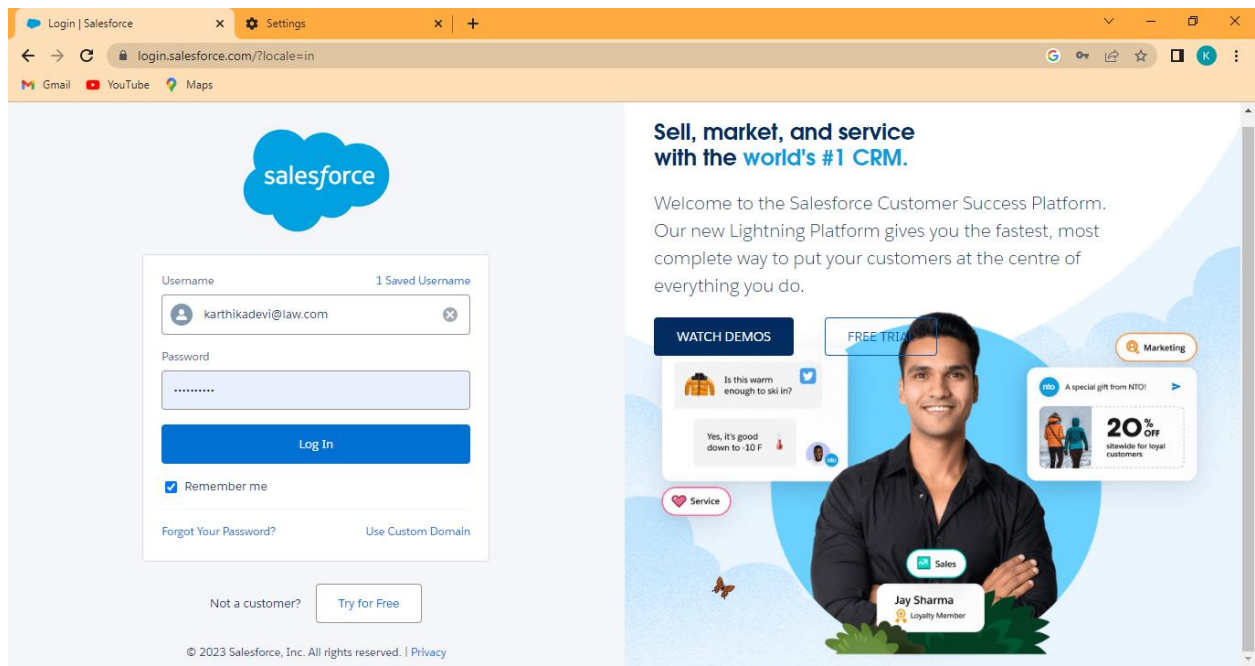
3.1DATA MODEL:

Object Name	Field in the Object	
1.Passport		
	Field label	Data type
	Full name	Text(80)
	Passport number	Text(18)
	Contact number	Number(10,0)
	Permanent address	Text(50)
2.visa slot		
	Field label	Data type
	Location	Text(17)
	Time	Number(10,0)
	Passport number	Text(18)
	Visa slot number	Text(18)
2. Payment		
	Payment mode	online
	Card number	Number(10)
	Transaction id	Auto number
	Cancel transaction	Text(15)
	Visa slot number	Text(16)

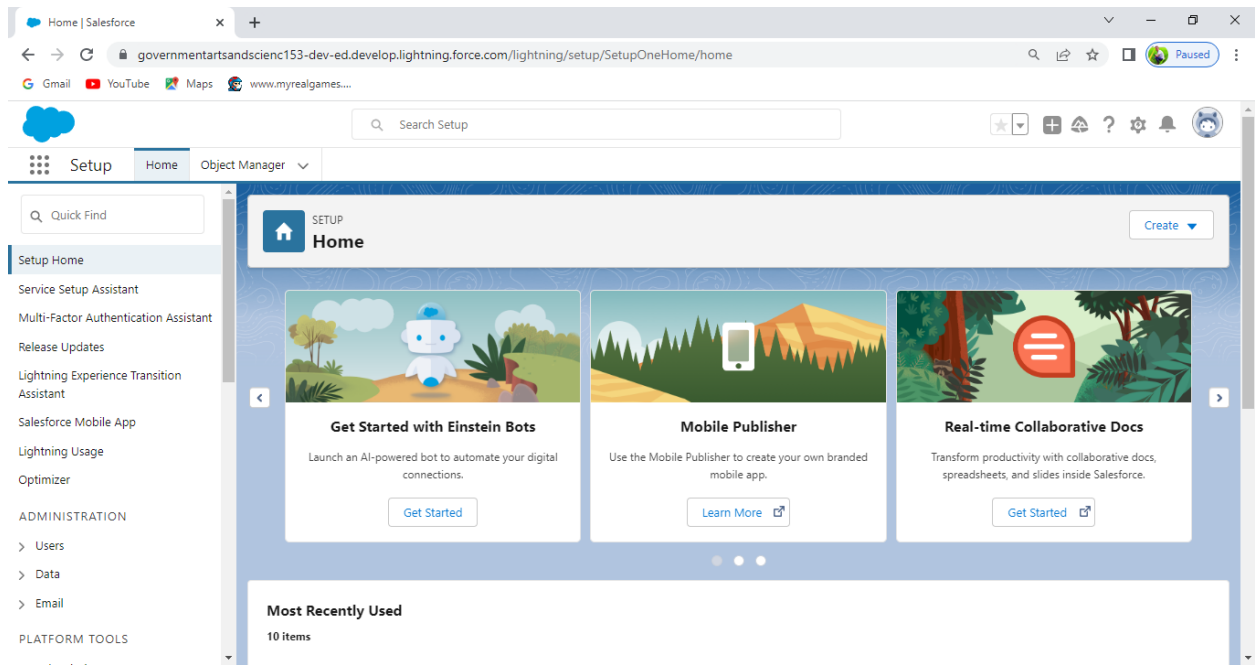
5.Reschedule / cancel	Field label	Data type
	Passport number	Text(18)
	Location	Text(17)
	Time	Number(10,0)
	cancel	Text(15)
	Status	Text(17)

3. Activity & screenshot

3.1 Create sales force account



2. Account Activation



3. Create the visa slot

The screenshot shows the Salesforce user interface. At the top, there's a navigation bar with the Salesforce logo and a search bar. Below it, a menu bar contains various options: Sales, Home, Opportunities, Leads, Tasks, Files, Accounts, Contacts, Campaigns, Dashboards (highlighted), Reports, Chatter, Groups, and More. The main content area is titled 'Dashboards' and 'Recent', showing a list of recent dashboards. A table lists the dashboard details.

Dashboard Name	Description	Folder	Created By	Created On	Subscribed
Passport with visa locations		Private Dashboards	M.Karthika Devi	2/4/2023, 4:44 pm	

On the left side of the dashboard list, there is a sidebar with categories: DASHBOARDS, FOLDERS, and FAVORITES. Under DASHBOARDS, there are links for 'Recent', 'Created by Me', 'Private Dashboards', and 'All Dashboards'. Under FOLDERS, there are links for 'All Folders', 'Created by Me', and 'Shared with Me'. Under FAVORITES, there is a link for 'All Favorites'. At the bottom left, there is a 'To Do List' icon.

Description:

A visa slot app is a digital platform or application that facilitates the scheduling of visa appointments or submission of visa applications online. It allows applicants to book a specific time slot or appointment for submitting their visa application or attending a visa interview at a consulate or embassy.

A typical visa slot app may have the following features:

1.

Appointment Booking: The app enables applicants to schedule a specific date and time for their visa application submission or interview. Applicants can choose from available time slots based on the consulate or embassy's availability.

Application Submission: The app may provide a platform for applicants to submit their visa application online. They can upload their documents, fill out relevant forms, and provide necessary information through the app.

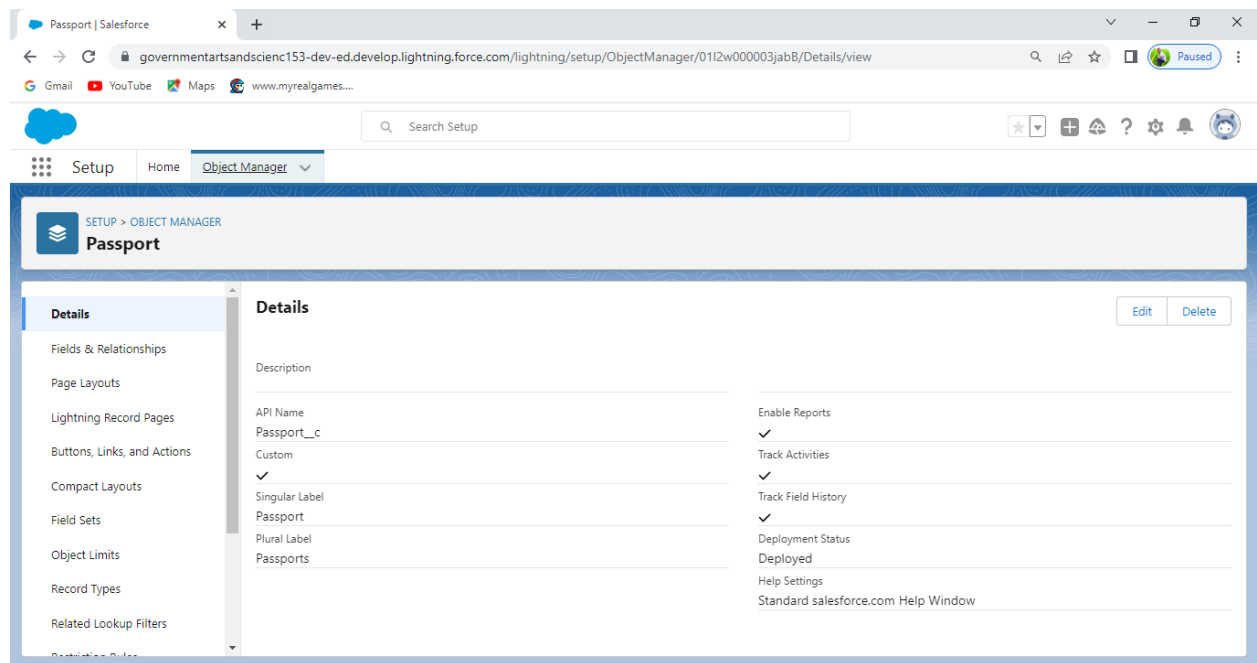
Document Upload: The app may have a feature that allows applicants to upload their supporting documents, such as passports, photographs, financial statements, and other required documents, directly to the app.

Notifications and Reminders: The app may send notifications and reminders to applicants about their scheduled visa appointment, ensuring they do not miss their allotted time slot.

Rescheduling or Cancellation: The app may allow applicants to reschedule or cancel their visa appointment if needed, depending on the consulate or embassy's policies.

4.Three custom object creation

Passport object



Description:

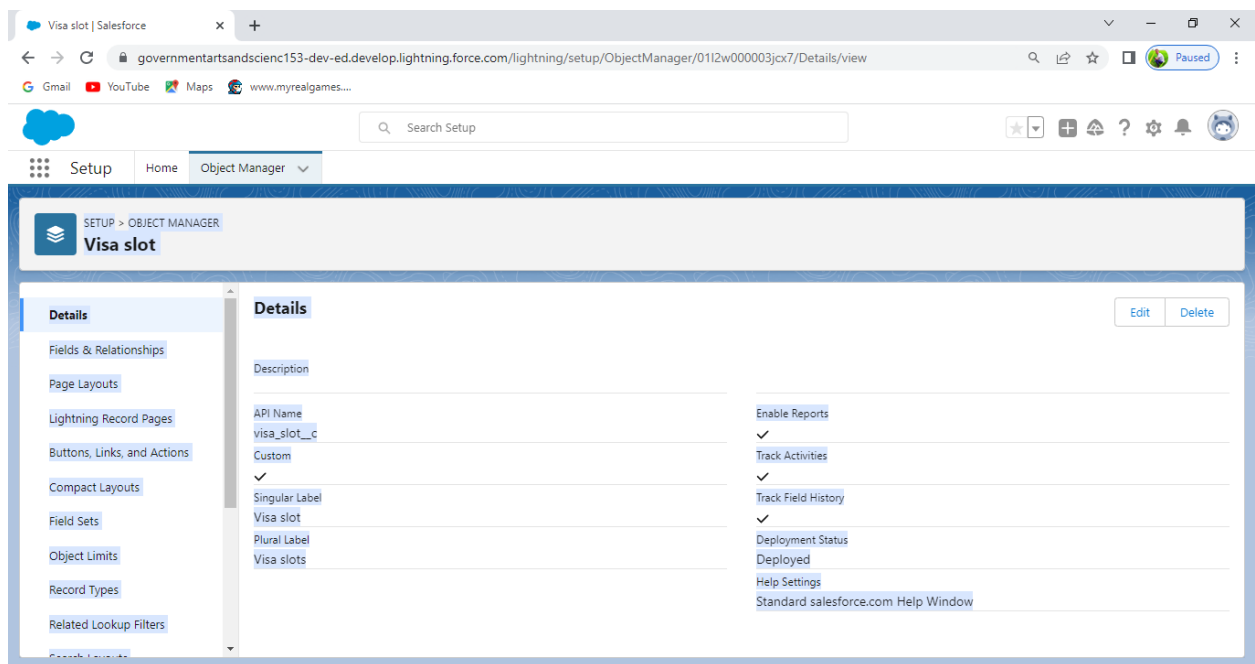
In the context of a visa slot or appointment, a passport object typically refers to the physical passport document that an applicant needs to present when submitting their visa application or attending a visa interview. The passport is an essential document that serves as proof of an individual's identity and nationality, and it is typically required as part of the visa application process.

During a visa slot or appointment, the passport object may be inspected by the consulate or embassy officials to verify its authenticity, validity, and compliance with the visa requirements. The passport may be checked for details such as the applicant's name, date of birth, photograph, passport number, expiration date, and visa stamps from previous travel, among other information.

The passport is a crucial document in the visa application process, as it establishes the applicant's identity, citizenship, and travel history. It is important for the applicant to ensure that their passport is valid, undamaged, and complies with the visa requirements of the country they are applying for. It is also essential to bring the original passport to the visa appointment, as photocopies or digital copies are generally not accepted.

Applicants should carefully follow the consulate or embassy's instructions regarding the passport requirements for the specific visa application, including any size, format, or validity requirements. Failure to present a valid passport or comply with the visa requirements may result in delays or denial of the visa application.

Visa slot object:



Description:

In the context of a visa appointment or visa slot, the term "object" typically refers to the purpose or reason for scheduling a specific time slot or appointment with a consulate or embassy for the purpose of submitting a visa application or attending a visa interview. The visa slot object may vary depending on the specific requirements and procedures of the country or consulate where the visa application is being processed.

The visa slot object could include the following:

Visa Application Submission: The main purpose of a visa slot or appointment may be to submit a visa application to the consulate or embassy. This may involve providing the completed visa application form, supporting documents, and paying the applicable visa fees.

Visa Application Submission: The main purpose of a visa slot or appointment may be to submit a visa application to the consulate or embassy. This may involve providing the completed visa application form, supporting documents, and paying the applicable visa fees.

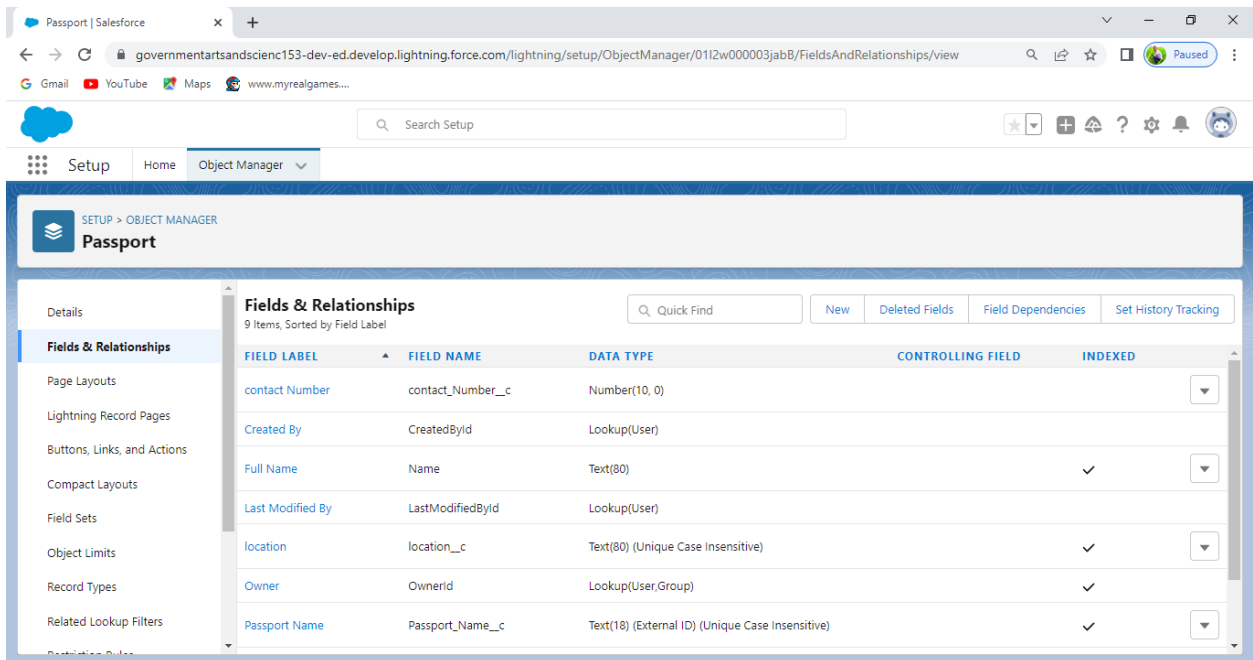
Document Submission: The visa appointment may be specifically for submitting additional or missing documents requested by the consulate or embassy to complete the visa application. This could include providing additional supporting documents or clarifications on certain aspects of the application

.4. Passport Collection:
In situations where the visa has been approved, the visa slot may be for collecting the stamped passport from the consulate or embassy after the visa has been processed.

Biometric Data Collection: Some countries require biometric data, such as fingerprints or photographs, as part of the visa application process. The visa appointment may be scheduled for the collection of such biometric data.

Create Fields & relationships

Passport Field & Relationship



The screenshot shows the Salesforce Setup interface for the 'Passport' object. The left sidebar contains a navigation menu with options: Details, Fields & Relationships (selected), Page Layouts, Lightning Record Pages, Buttons, Links, and Actions, Compact Layouts, Field Sets, Object Limits, Record Types, and Related Lookup Filters. The main content area is titled 'Fields & Relationships' and shows a list of 9 items, sorted by Field Label. The table below lists the fields and their relationships.

FIELD LABEL	FIELD NAME	DATA TYPE	CONTROLLING FIELD	INDEXED
contact Number	contact_Number__c	Number(10, 0)		
Created By	CreatedById	Lookup(User)		
Full Name	Name	Text(80)		✓
Last Modified By	LastModifiedById	Lookup(User)		
location	location__c	Text(80) (Unique Case Insensitive)		✓
Owner	OwnerId	Lookup(User, Group)		✓
Passport Name	Passport_Name__c	Text(18) (External ID) (Unique Case Insensitive)		✓

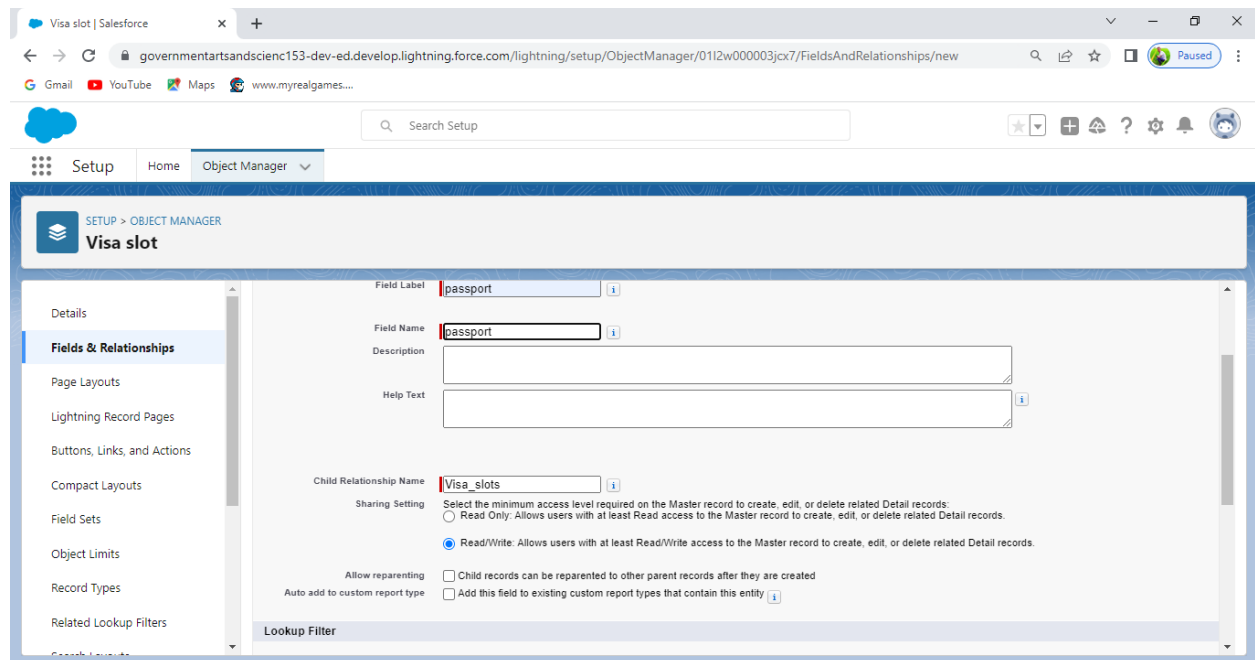
Description:

In the context of a visa slot or visa application, the passport field typically refers to a specific section or area on the visa application form or online application platform where applicants are required to provide information related to their passport. The passport field usually includes fields or spaces where applicants need to enter details such as the passport number, passport issuance date, passport expiration date, and other relevant passport information.

The passport information provided in the passport field of the visa application form or online platform is used by the consulate or embassy to verify the authenticity and validity of the passport, and to confirm the applicant's identity and nationality. The passport details are also used to determine the visa category, duration, and other visa-specific requirements for the applicant.

It is important for applicants to ensure that the information provided in the passport field is accurate and matches the details on their actual passport. Any discrepancies or inaccuracies in the passport information may result in delays or denial of the visa application. Therefore, it is crucial to carefully review and double-check the passport field when completing the visa application form or online platform, and ensure that all passport information is entered correctly and completely as per the requirements of the consulate or embassy.

Visa slot field & Relationship



The screenshot shows the Salesforce Setup interface for the 'Visa slot' object. The left sidebar contains a navigation menu with the following items: Details, Fields & Relationships (selected), Page Layouts, Lightning Record Pages, Buttons, Links, and Actions, Compact Layouts, Field Sets, Object Limits, Record Types, and Related Lookup Filters. The main content area is titled 'SETUP > OBJECT MANAGER Visa slot' and displays the 'Fields & Relationships' configuration for the 'passport' field. The configuration includes the following fields:

- Field Label:** passport
- Field Name:** passport
- Description:** (empty text box)
- Help Text:** (empty text box)
- Child Relationship Name:** Visa_slots
- Sharing Setting:** Select the minimum access level required on the Master record to create, edit, or delete related Detail records.
 - ☐ Read Only: Allows users with at least Read access to the Master record to create, edit, or delete related Detail records.
 - ☒ Read/Write: Allows users with at least Read/Write access to the Master record to create, edit, or delete related Detail records.
- Allow reparenting:**
 - ☐ Child records can be reparented to other parent records after they are created
 - ☐ Add this field to existing custom report types that contain this entity
- Auto add to custom report type:** (empty text box)
- Lookup Filter:** (empty text box)

Description:

In the context of a visa application process, a visa slot field typically refers to a specific section or area on the visa application form or online application platform where applicants are required to select or indicate their preferred time and date for their visa appointment or slot. The visa slot field allows applicants to choose a convenient time and date for their visa appointment, which is typically required for submitting their visa application or attending a visa interview.

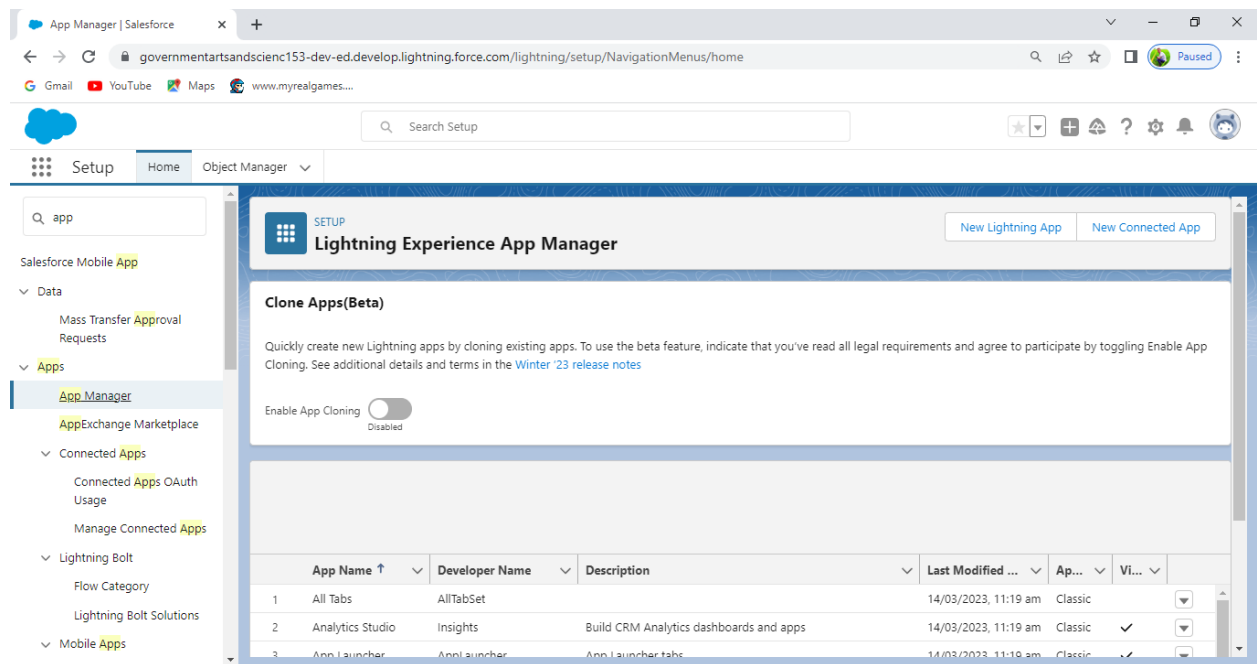
The relationship between the visa slot field and the visa application process is that the visa slot field is an essential part of scheduling a visa appointment. Once the applicant has submitted their visa application or completed the necessary online forms, they may be required to select a suitable time and date for their visa appointment using the available options provided in the visa slot field. The consulate or embassy may have specific time slots or appointments available for applicants to choose from, depending on their operational procedures and workload.

The visa slot field is typically used to manage the scheduling of visa appointments and ensure that the consulate or embassy can efficiently process visa applications and conduct visa interviews in an organized and timely manner. It helps to avoid overcrowding and long waiting times by allowing applicants to select a specific time and date for their visa appointment, based on the availability of slots.

Applicants are usually required to choose a suitable time and date from the available options in the visa slot field and confirm their selection. Once a visa slot has been selected, it is usually reserved for the applicant, and they are expected to attend the visa appointment at the designated time and date. Failure to attend the scheduled visa appointment may result in delays or cancellation of the visa application.

It is important for applicants to carefully follow the instructions provided by the consulate or embassy regarding the visa slot field and select a suitable time and date for their visa appointment that allows them sufficient time to prepare their documents and travel to the consulate or embassy. It is also advisable to reconfirm the visa appointment details, including the time and date, before attending the appointment to avoid any misunderstandings or discrepancies.

Creation of App



Description:

Creating an app for visa slot management can involve several steps and considerations. Here is an overview of the general process

1. Define the

Purpose and Scope: Determine the specific purpose and scope of the app, such as whether it will be used for scheduling visa appointments, managing appointment slots, collecting applicant information, or providing updates on visa processing status. Clearly define the functionalities and features that the app will offer to meet the needs of the intended users.

Conduct Market Research: Research the existing visa appointment management apps and related services available in the market to understand their functionalities, user

experience, and limitations. Identify any gaps or opportunities for improvement that your app can address.

Plan the App Development: Create a detailed plan for the app development process, including the platform(s) on which the app will be developed (e.g., iOS, Android, web), the programming languages, frameworks, and technologies to be used, and the estimated timeline and budget for the development process.

Design User Interface and User Experience (UI/UX): Create wireframes, mockups, and prototypes of the app's user interface (UI) and user experience (UX) design. Consider the ease of use, navigation, and visual appeal of the app to provide a seamless and enjoyable experience for users.

Develop the App: Based on the planned development approach, start coding and building the app's functionalities and features, including the visa slot scheduling, appointment management, data collection, and other relevant functionalities. Follow best practices for coding and testing to ensure the app's functionality and reliability.

Creation of User

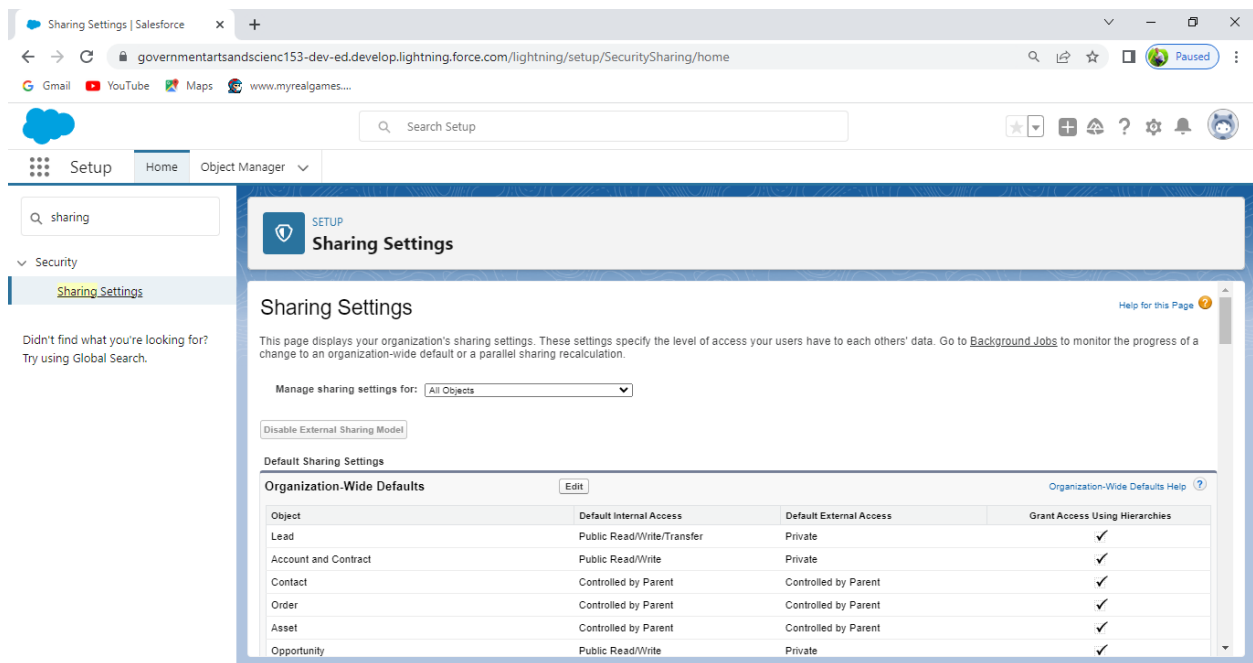
The screenshot shows the Salesforce Setup interface for managing users. The left sidebar contains a search bar and a list of setup categories: Users, Permission Set Groups, Permission Sets, Profiles, Public Groups, Queues, Roles, User Management Settings, Feature Settings, and Data.com. The 'Users' category is selected and highlighted. The main content area is titled 'All Users' and includes a search bar, a 'View' dropdown set to 'All Users', and a table of users. The table has columns for Action, Full Name, Alias, Username, Role, Active, and Profile. There are buttons for 'New User', 'Reset Password(s)', and 'Add Multiple Users' at the top and bottom of the table.

Action	Full Name	Alias	Username	Role	Active	Profile
<input type="checkbox"/> Edit	Chatter Expert	Chatter	chatter_00d2w0000rkavpead_bmvxxpjpize@chatter.salesforce.com		✓	Chatter Free User
<input type="checkbox"/> Edit	Devi M Karthika	MDevi	karthikadevi@law.com		✓	System Administrator
<input type="checkbox"/> Edit	Devi M Karthika	devi	karthikadevi@law.com		✓	Work.com Only User
<input type="checkbox"/> Edit	User Integration	integ	integration@00d2w0000rkavpead.com		✓	Analytics Cloud Integration User
<input type="checkbox"/> Edit	User Security	sec	insightsecurity@00d2w0000rkavpead.com		✓	Analytics Cloud Security User

1. Visa Applicants: Individuals who are planning to apply for a visa and need to schedule an appointment for their visa application or interview. They would use the app to select a suitable time and date for their visa appointment, based on the available slots provided by the consulate or embassy.
2. Travelers: People who are planning to travel to a foreign country and require a visa to enter. They would need to use the app to schedule their visa appointment and submit their visa application or attend a visa interview as part of the visa application process.
3. Students: Students who are planning to study abroad and need to apply for a student visa. They would use the app to schedule their visa appointment and submit their visa application or attend a visa interview as required by the consulate or embassy.
4. Business Travelers: Business professionals who are planning to travel to another country for business purposes and require a visa. They would use the app to schedule their visa appointment and submit their visa application or attend a visa interview as part of the visa application process.
5. Tourists: Tourists who are planning to visit a foreign country for leisure or vacation and require a visa. They would need to use the app to schedule their visa appointment and submit their visa application or attend a visa interview as per the requirements of the consulate or embassy.

These users would utilize the visa slot app to select a suitable time and date for their visa appointment, manage their appointment slots, receive notifications and updates on their visa application status, and complete other related tasks to facilitate their visa application process. The app is designed to provide a convenient and user-friendly experience for visa applicants to manage their visa appointments efficiently and smoothly.

Activity.2: Sharing setting



The screenshot displays the Salesforce 'Sharing Settings' page. The left sidebar shows the 'Setup' menu with 'Security' expanded and 'Sharing Settings' selected. The main content area is titled 'Sharing Settings' and includes a search bar, a 'Manage sharing settings for' dropdown set to 'All Objects', and a 'Disable External Sharing Model' button. Below this is the 'Default Sharing Settings' section, which contains a table for 'Organization-Wide Defaults'.

Object	Default Internal Access	Default External Access	Grant Access Using Hierarchies
Lead	Public Read/Write/Transfer	Private	✓
Account and Contract	Public Read/Write	Private	✓
Contact	Controlled by Parent	Controlled by Parent	✓
Order	Controlled by Parent	Controlled by Parent	✓
Asset	Controlled by Parent	Controlled by Parent	✓
Opportunity	Public Read/Write	Private	✓

Description:

In the context of a visa slot app, sharing settings typically refer to the options or features that allow users to share or collaborate on visa appointment slots with other users. Sharing settings can vary

depending on the specific functionality and features of the app. Here are some possible sharing settings that could be implemented in a visa slot app:

Appointment Slot Sharing: This feature allows users to share their booked appointment slots with others. For example, if a user has booked a visa appointment slot but later decides not to use it, they can share it with another user who needs an appointment slot for the same time and date.

Group Booking: This feature allows users to create a group or join an existing group to book visa appointment slots together. For example, a family or a group of travelers applying for visas together could create a group and book appointment slots for all members of the group at the same time and date.

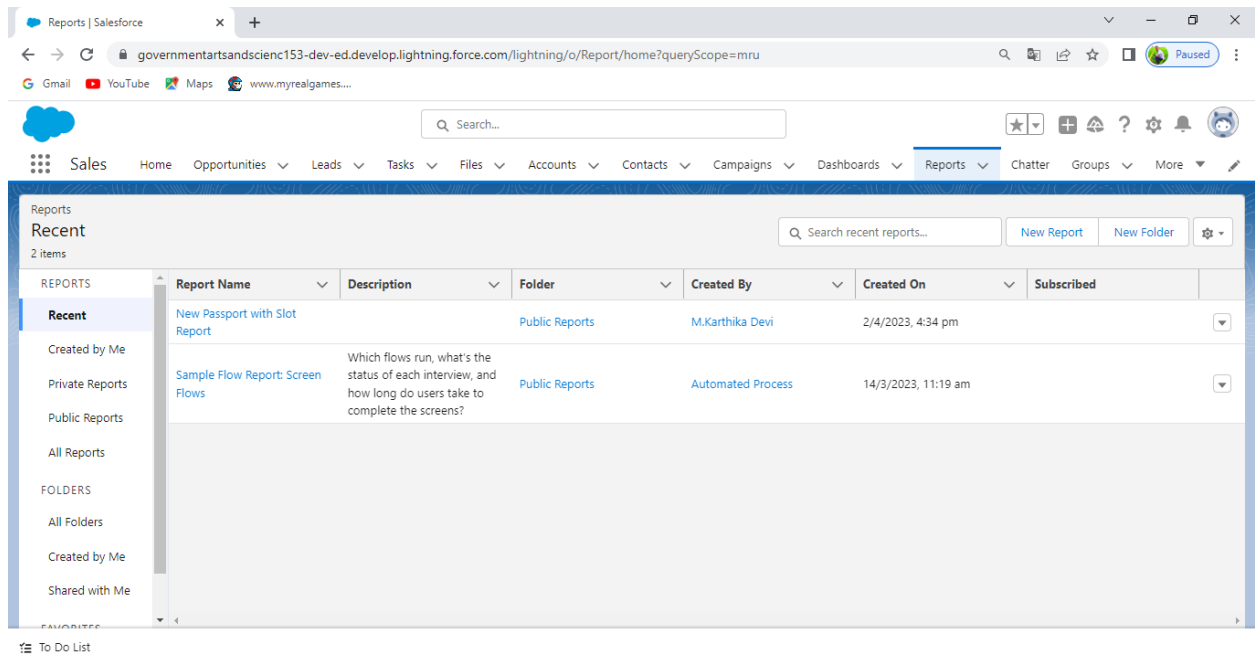
Calendar Integration: This feature allows users to sync their visa appointment slots with their calendar, such as Google Calendar or iCalendar, and share the appointment slots with others. This can help users coordinate their visa appointments with their travel plans or other schedules and share the information with relevant parties.

Referral or Invitation System: This feature allows users to refer or invite others to use the visa slot app and share appointment slots. For example, a user could refer a friend or colleague to the app and earn referral bonuses or incentives when the referred person books and completes a visa appointment slot.

Collaborative Scheduling: This feature allows users to collaborate and schedule visa appointment slots together in real-time. For example, multiple users could access the app simultaneously and collaborate to book appointment slots for a group or coordinate visa appointments for a team or organization.

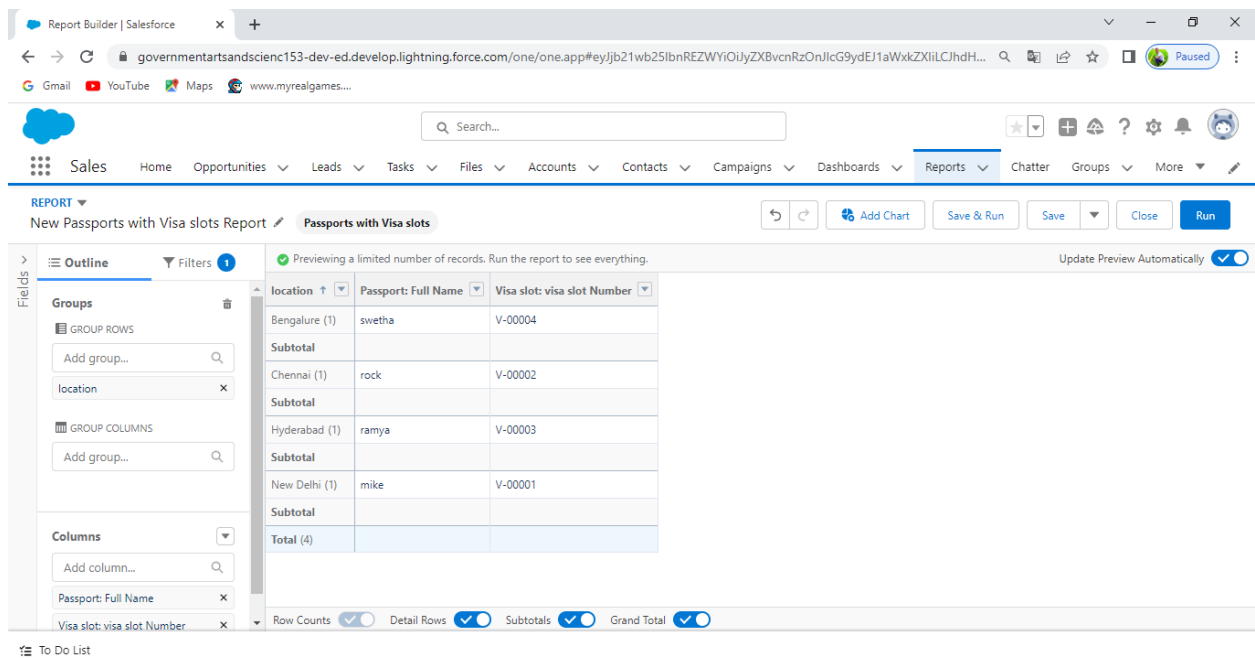
It's important to note that sharing settings in a visa slot app should be implemented with appropriate privacy and security measures to protect users' personal information and ensure compliance with relevant laws and regulations. The specific sharing settings and features may vary depending on the requirements and functionality of the visa slot app, and should be carefully designed and tested to provide a seamless and secure experience for users.

Creation of Reports:



The screenshot shows the Salesforce Reports interface. The top navigation bar includes links to Sales, Home, Opportunities, Leads, Tasks, Files, Accounts, Contacts, Campaigns, Dashboards, Reports, Chatter, Groups, and More. The Reports section is active, displaying a list of recent reports. The left sidebar shows a navigation menu with options like Recent, Created by Me, Private Reports, Public Reports, All Reports, FOLDERS, All Folders, Created by Me, and Shared with Me. The main content area shows a table of recent reports.

Report Name	Description	Folder	Created By	Created On	Subscribed
New Passport with Slot Report		Public Reports	M.Karthika Devi	2/4/2023, 4:34 pm	
Sample Flow Report: Screen Flows	Which flows run, what's the status of each interview, and how long do users take to complete the screens?	Public Reports	Automated Process	14/3/2023, 11:19 am	



The screenshot shows the Salesforce Report Builder interface for the 'New Passports with Visa slots Report'. The left sidebar shows the Outline panel with filters and columns. The main content area displays a table of report data. The top navigation bar includes links to Sales, Home, Opportunities, Leads, Tasks, Files, Accounts, Contacts, Campaigns, Dashboards, Reports, Chatter, Groups, and More. The Reports section is active, displaying a list of recent reports. The left sidebar shows a navigation menu with options like Recent, Created by Me, Private Reports, Public Reports, All Reports, FOLDERS, All Folders, Created by Me, and Shared with Me. The main content area shows a table of recent reports.

location	Passport: Full Name	Visa slot: visa slot Number
Bengalure (1)	swetha	V-00004
Subtotal		
Chennai (1)	rock	V-00002
Subtotal		
Hyderabad (1)	ramya	V-00003
Subtotal		
New Delhi (1)	mike	V-00001
Subtotal		
Total (4)		

Description:

Reports in a visa slot app typically refer to the generated documents or summaries that provide information and insights related to the visa appointment slots and bookings. Reports can help users and administrators to analyze, track, and manage the visa appointment slots effectively. Here are some common types of reports that may be included in a visa slot app:

Appointment Slot Availability Report: This report provides information on the availability of visa appointment slots for a specific consulate or embassy. It may show the current status of appointment slots, such as available, booked, or blocked slots, and can help users to identify suitable slots for scheduling their visa appointments.

Appointment Slot Utilization Report: This report provides insights into the utilization of appointment slots over a period of time. It may show the percentage of slots that are booked, cancelled, or rescheduled, and can help administrators to track the efficiency of appointment slot usage and make adjustments if needed.

User Booking Report: This report provides details on the bookings made by individual users. It may include information such as the user's name, passport number, booked appointment slot, and any changes or cancellations made to the booking. This report can help users and administrators to keep track of their visa appointments and manage their bookings effectively.

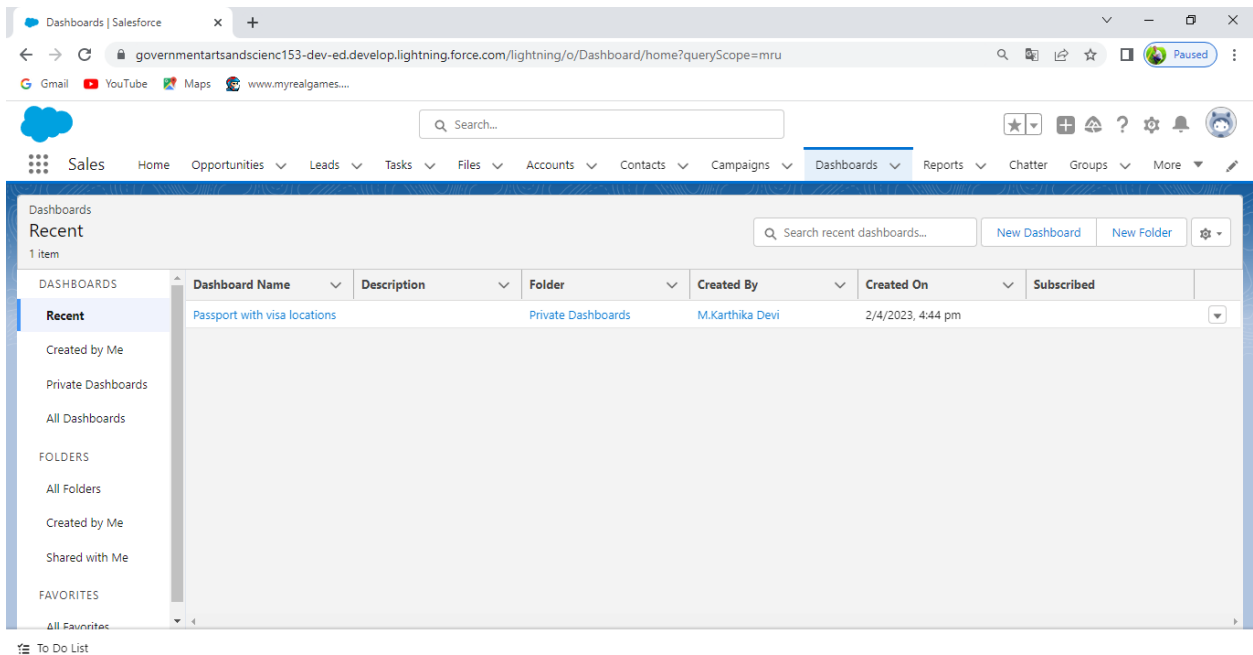
Group Booking Report: If the app allows for group bookings, this report can provide details on the group bookings made by users. It may include information on the group members, the booked appointment slots, and any changes or cancellations made to the group bookings. This report can help users and administrators to monitor and manage group bookings efficiently.

Statistical Reports: These reports provide statistical analysis of various data related to visa appointment slots, such as the number of slots available, booked, cancelled, or rescheduled, average wait times, peak booking times, and other relevant metrics. These reports can help users and administrators to identify patterns, trends, and areas for improvement in the visa appointment scheduling process.

Reports in a visa slot app are typically generated based on the data captured by the app's functionalities, such as appointment slot booking, cancellations, and modifications, and can provide valuable insights for users and administrators to manage their visa appointments effectively. The

specific types of reports and the information included in them may vary depending on the requirements and functionalities of the visa slot app.

Creation of Dashboard:

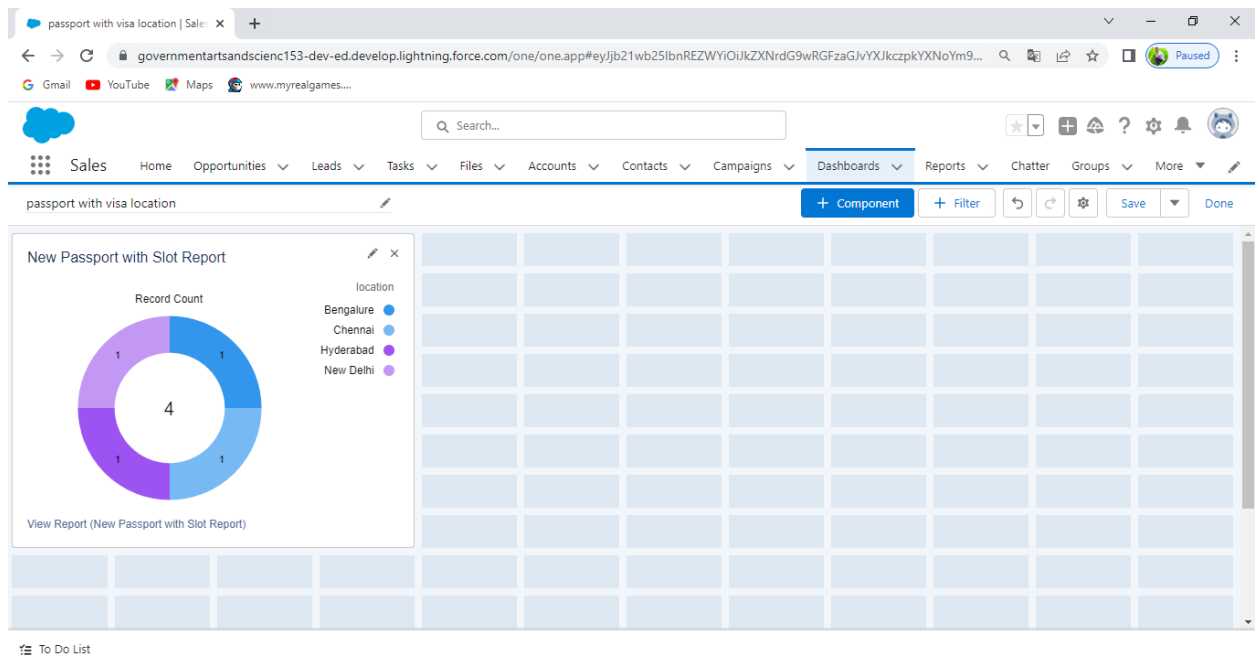


The screenshot displays the Salesforce Dashboards interface. The top navigation bar includes the Salesforce logo, a search bar, and various app icons. The main navigation menu on the left lists 'Sales', 'Home', 'Opportunities', 'Leads', 'Tasks', 'Files', 'Accounts', 'Contacts', 'Campaigns', 'Dashboards', 'Reports', 'Chatter', 'Groups', and 'More'. The 'Dashboards' tab is currently selected.

The 'Dashboards' section shows a 'Recent' list with one item. The table below details this dashboard:

Dashboard Name	Description	Folder	Created By	Created On	Subscribed
Passport with visa locations		Private Dashboards	M.Karthika Devi	2/4/2023, 4:44 pm	

The left sidebar of the dashboard view includes sections for 'DASHBOARDS' (Recent, Created by Me, Private Dashboards, All Dashboards), 'FOLDERS' (All Folders, Created by Me, Shared with Me), and 'FAVORITES' (All Favorites).



Description:

A dashboard in a visa slot app typically refers to a graphical user interface (GUI) that provides a visual summary of key information and data related to visa appointment slots and bookings. It serves as a central hub where users, such as administrators or users with privileged access, can quickly view and manage important information related to the visa appointment scheduling process. Here are some common components that may be included in a dashboard in a visa slot app:

Appointment Slot Availability: A dashboard may display the current availability status of visa appointment slots, showing the number of slots available, booked, or blocked for a specific consulate or embassy. This information can help users to quickly assess the availability of slots and make scheduling decisions.

Appointment Slot Utilization: The dashboard may display data related to the utilization of appointment slots, such as the percentage of slots that are booked, cancelled, or rescheduled over a given period of time. This can help administrators to track the efficiency of appointment slot usage and identify any trends or patterns.

Booking Summary: The dashboard may provide a summary of recent bookings, showing the number of bookings made, cancelled, or modified, along with any relevant details such as the user's name, passport number, and booked appointment slot. This

information can help administrators to quickly review the recent booking activity and take appropriate actions as needed.

Notifications and Alerts: The dashboard may display notifications or alerts related to important events or updates in the visa appointment scheduling process. For example, it may show notifications for upcoming appointment slots, changes in appointment availability, or other relevant information that requires attention.

4.Trailhead profile public URL

Team Leader - <https://trailblazer.me/id/mdevi196>

Team member 1 – <https://trailblazer.me/id/jjsuvetha>

Team member 2- <https://trailblazer.me/id/ssobiya1>

Team member3 – <https://trailblazer.me/id/bbvalarmathi>

Advantages & Disadvantages

Advantages of the visa slot app in salesforce

The "Visa Slot" feature in Salesforce refers to a specific type of appointment booking functionality used in scheduling appointments or meetings between users within the Salesforce platform. Here are some potential advantages of using Visa Slots in Salesforce:

Enhanced User Experience: Visa Slots provide a user-friendly interface for appointment scheduling, making it easy for users to book appointments and manage their schedules within Salesforce. This can lead to improved user experience and increased user adoption of Salesforce as a scheduling tool.

Customizable and Configurable: Visa Slots in Salesforce can be customized and configured to suit the specific needs of an organization. Admins can set up appointment slots with various parameters such as time intervals, duration, and capacity, and can also configure rules for booking and cancellation. This flexibility allows organizations to tailor the scheduling process to their unique requirements.

Real-time Updates and Notifications: Visa Slots in Salesforce can provide real-time updates and notifications to users, keeping them informed about appointment status, changes, and cancellations. This helps users stay organized and ensures that appointments are properly managed and attended.

Integration with Sales force Features: Visa Slots can be seamlessly integrated with other Salesforce features, such as Sales force Calendar, Chatter, and Contacts. This allows for a cohesive appointment scheduling process within Sales force, eliminating the need for external scheduling tools and promoting data consistency and accuracy.

Data Tracking and Reporting: Visa Slots in Sales force can provide data tracking and reporting capabilities, allowing organizations to analyze appointment data, monitor appointment booking trends, and generate reports for performance evaluation and decision making. This can help organizations optimize their scheduling processes and improve overall efficiency.

Overall, the Visa Slot feature in Sales force can provide several advantages, including efficient appointment scheduling, enhanced user experience, customization and configuration options, real-time updates and notifications, integration with other Sales force features, and data tracking and reporting capabilities. It can be a valuable tool for organizations looking to streamline their appointment booking process and improve their sales force.

Disadvantage of the visa slot in salesforce

Limited Use Case: Visa Slots in Salesforce are designed specifically for appointment scheduling and may not be suitable for all types of scheduling needs. If an organization requires complex scheduling with multiple variables or if the scheduling process involves intricate workflows, the Visa Slot feature may not be sufficient.

User Training and Adoption: Although Salesforce is a widely used platform, the Visa Slot feature may require additional user training and adoption efforts to ensure that users understand how to effectively use it for appointment scheduling. This could include training on booking, cancelling, and managing appointments using Visa Slots, which may require additional time and resources.

Uncertain scheduling: Visa slots may not always be available at convenient times, which can pose challenges for Salesforce users who need to schedule appointments or interviews related to visa processing. This may result in conflicts with other commitments or require rescheduling, which can be inconvenient and time-consuming.

Technical issues: Like any online system, visa slot systems in Salesforce may encounter technical issues such as server outages, system glitches, or slow response times. These issues may disrupt the scheduling process or prevent Salesforce users from accessing the visa slot system, causing delays or difficulties in securing a visa slot.

Dependence on third-party systems: Visa slot systems in Salesforce may rely on external third-party systems, such as government or consular websites, for visa appointment scheduling. Any issues or changes in these external systems may impact the availability or functionality of the visa slot system in Salesforce, resulting in challenges for users.

Geographical limitations: Visa slots in Salesforce or any other system may be limited to specific geographical locations or consulates, which can be a disadvantage for users who need to obtain a visa from a consulate that is not supported by the system. This may require users to travel to a different location or consulate, resulting in additional costs or inconveniences.

It's important to note that these disadvantages may vary depending on the specific visa slot system in Sales force and the policies and procedures of the relevant consulates or authorities. It's always recommended to refer to the latest information and guidelines provided by Sales force and the relevant authorities for accurate and up-to-date information on their visa slot system.

APPLICATION:

If you are referring to the term "application in visa slot" in a general context, it is possible that you are talking about the process of submitting an application for a visa appointment or visa interview slot. In some countries or consulates, the process of obtaining a visa may involve scheduling an appointment or obtaining a slot for an interview through an online system or a visa appointment booking system. Here are some points to keep in mind:

Limited availability: Visa slots may be limited in number, and it may be challenging to secure a slot during peak seasons or high demand periods. It's important to plan ahead and be prepared for potential delays in obtaining a visa appointment slot.

Online system limitations: Visa appointment booking systems may have technical limitations or requirements, such as specific browsers or software versions, that need to be met in order to successfully submit an application. It's important to review the instructions and requirements carefully and ensure that you meet all the criteria.

Time-sensitive process: Visa appointment slots may fill up quickly, and it may be necessary to regularly check for availability and submit an application promptly once slots become available. Missing a slot may result in delays in obtaining a visa.

Documentation requirements: Visa applications typically require specific documentation to be submitted, such as passport details, travel itineraries, and other supporting documents. It's important to gather and prepare all the required documents in advance to ensure a smooth application process.

Consulate policies: Visa appointment slots may be subject to the policies and procedures of the specific consulate or embassy where the visa application is being processed. These policies may vary by country and consulate, so it's important to review and follow the instructions provided by the relevant consulate or embassy.

It's always recommended to refer to the official website or consulate of the country where you are applying for a visa for the most accurate and up-to-date information on their visa appointment booking process and requirements.

7 .CONCLUSION:

As a language model, I do not have access to specific information on any particular visa slot system or process. However, based on general knowledge, here's a potential conclusion related to visa slots:

In conclusion, securing a visa slot can be a crucial step in the visa application process. It may involve navigating through potential challenges such as limited availability, technical limitations, time-sensitive requirements, and consulate policies. It's important to carefully review and follow the instructions provided by the relevant consulate or embassy, gather all the required documentation, and submit the application promptly once slots become available. Planning ahead, being prepared, and adhering to the guidelines provided can help improve the chances of obtaining a visa slot successfully. It's always recommended to refer to the official website or consulate of the country where you are applying for a visa for the most accurate and up-to-date information on their visa appointment booking process and requirements.

FUTURE SCOPE:

As a language model, I do not have access to specific information about future developments or changes in visa slot systems. However, based on general knowledge and current trends, here are some potential future scopes in visa slot systems:

Enhanced online booking systems: Visa slot systems may continue to evolve with enhanced online booking systems that offer improved functionality, user-friendly interfaces, and streamlined processes for scheduling visa appointments. This may include features such as real-time availability updates, automated notifications, and online payment options, making the visa slot booking process more efficient and convenient for applicants.

Integration of biometric technology: Biometric technology, such as fingerprint or facial recognition, may be integrated into visa slot systems to enhance security and authentication processes. This could potentially reduce the need for physical documents or in-person appointments, making the visa application process more seamless and efficient.

Increased automation and artificial intelligence (AI): Automation and AI technologies may be utilized in visa slot systems to streamline processes, reduce manual intervention, and improve efficiency. For example, automated scheduling algorithms or AI-powered chatbots could assist applicants in finding available slots, answering frequently asked questions, and providing real-time updates.

Mobile applications for visa slot booking: Mobile applications may become more widely used for booking visa slots, offering greater accessibility and convenience for applicants. Mobile apps could provide features such as push notifications, reminders, and easy scheduling options, making the visa slot booking process more convenient and user-friendly.

It's important to note that future developments in visa slot systems may vary depending on the policies and procedures of different countries or consulates, as well as advancements in technology and global trends. It's always recommended to refer to the official website or consulate of the country where you are applying for a visa for the most accurate and up-to-date information on their visa slot system and any potential future scope.