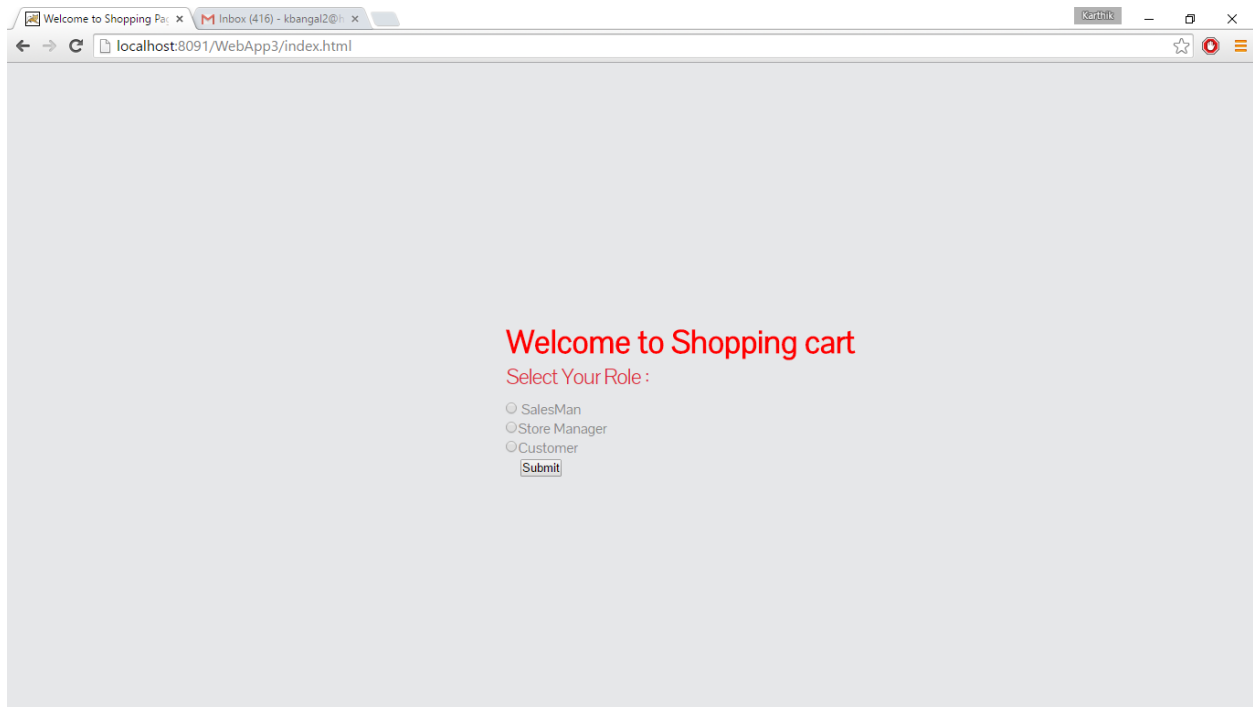


The very first page, where we can select the roles. 3 roles present in the requirement are added :



Let us Login as a Store Manager. He will be provided with 3 options : Add,delete and update prices of inventory:



The Items in the Inventory are:

item Name	item Desc	Price	Update Price		Delete Item ?
PS4	PlayStation 4 From Sony	400	400	<input type="button" value="Update"/>	<input type="button" value="Delete"/>
xbox_360	XBox 360 From Microsoft	200	200	<input type="button" value="Update"/>	<input type="button" value="Delete"/>
PS3	PlayStation 3 From Sony	300	300	<input type="button" value="Update"/>	<input type="button" value="Delete"/>
XBox_Original	XBox Original From Microsoft	50	50	<input type="button" value="Update"/>	<input type="button" value="Delete"/>
ACT	Activision game - Grand Theft Auto - 2	86	86	<input type="button" value="Update"/>	<input type="button" value="Delete"/>
xbox_1	XBox One From Microsoft	100	100	<input type="button" value="Update"/>	<input type="button" value="Delete"/>
NintendoWii	Nintendo Wii From Nintendo	500	500	<input type="button" value="Update"/>	<input type="button" value="Delete"/>
NintendoWiiU	Nintendo Wii-U From Nintendo	600	600	<input type="button" value="Update"/>	<input type="button" value="Delete"/>

Add an Item to the Inventory here:

Item Name :

Item Desc :

Item Price :

Let us add the Inventory iPhone here:

localhost:8091/WebApp3/ x

localhost:8091/WebApp3/AddItems

[Go to Home](#)

The Items in the Inventory are:

item Name	item Desc	Price	Update Price	Delete Item ?
PS4	PlayStation 4 From Sony	400	400 <input type="text"/> <input type="button" value="Update"/>	<input type="button" value="Delete"/>
iPhone	Good Phone	700	700 <input type="text"/> <input type="button" value="Update"/>	<input type="button" value="Delete"/>
xbox_360	XBox 360 From Microsoft	200	200 <input type="text"/> <input type="button" value="Update"/>	<input type="button" value="Delete"/>
PS3	PlayStation 3 From Sony	300	300 <input type="text"/> <input type="button" value="Update"/>	<input type="button" value="Delete"/>
XBox_Original	XBox Original From Microsoft	50	50 <input type="text"/> <input type="button" value="Update"/>	<input type="button" value="Delete"/>
ACT	Activision game - Grand Theft Auto - 2	86	86 <input type="text"/> <input type="button" value="Update"/>	<input type="button" value="Delete"/>
xbox_1	XBox One From Microsoft	100	100 <input type="text"/> <input type="button" value="Update"/>	<input type="button" value="Delete"/>
EA	EA Games - UFC Game	45	45 <input type="text"/> <input type="button" value="Update"/>	<input type="button" value="Delete"/>
PS2	PlayStation 2 From Sony	250	250 <input type="text"/> <input type="button" value="Update"/>	<input type="button" value="Delete"/>
T2	Take two Interactive Game	99	99 <input type="text"/> <input type="button" value="Update"/>	<input type="button" value="Delete"/>
NintendoWii	Nintendo Wii From Nintendo	500	500 <input type="text"/> <input type="button" value="Update"/>	<input type="button" value="Delete"/>
NintendoWiiU	Nintendo Wii-U From Nintendo	600	600 <input type="text"/> <input type="button" value="Update"/>	<input type="button" value="Delete"/>

Add an Item to the Inventory here:

Let us Go back to Home, and select customer. He will provided with 2 options .Either to login or to signup. After logging in as customer, let him click on **Buy** to buy 2 items: (UFC Game and GTA-2)

Buy Games Here x Inbox (416) - kbangal2@ x

localhost:8091/WebApp3/games.html

[Play Station](#)
[Games](#)


ABOUT US
This is a sample website created to demonstrate a standard enterprise web page.

SEARCH SITE


HELPFUL LINKS
[Learn HTML here](#)
[Learn CSS here](#)

Click on a model to purchase or check the reviews.


Games Available



Specifications



Specifications



Specifications

Now Let us check his shopping cart. UFC and GTA-2 games should be present in his cart.

localhost:8091/WebApp3/ x Karthik

localhost:8091/WebApp3/ShoppingCart

Welcome Mr. karthik

Your Shopping Cart is ::

userName	prodName	prodDesc	Total price	Product price	quantity	Update Quantity	Delete Order
karthik	ACT	Activision game - Grand Theft Auto - 2	86.0	86	1	1 <input type="button" value="Update"/>	<input type="button" value="Delete"/>
karthik	EA	EA Games - UFC Game	45.0	45	1	1 <input type="button" value="Update"/>	<input type="button" value="Delete"/>

[Shop Again](#)

Let us Update the quantity to 2. The price should get dynamically changed to twice the amount:

localhost:8091/WebApp3/ x Karthik

localhost:8091/WebApp3/UpdateQuantity

Welcome Mr. karthik

Your Shopping Cart is ::

userName	prodName	prodDesc	Total price	Product price	quantity	Update Quantity	Delete Order
karthik	ACT	Activision game - Grand Theft Auto - 2	172.0	86	2	2 <input type="button" value="Update"/>	<input type="button" value="Delete"/>
karthik	EA	EA Games - UFC Game	45.0	45	1	1 <input type="button" value="Update"/>	<input type="button" value="Delete"/>

[Shop Again](#)

Let us Check-Out the items. It should ask for the card and cvv numbers:

The amount to should be sum of 172 and 45.

localhost:8091/WebApp3/ x Karthik

localhost:8091/WebApp3/Checkout

You will be charged \$217.0 for the items You've Purchased.

Enter your details ::

Name :Karthik

Card Number :123

CVV Number :123

Address :Chicago

Submit

[Go back to shopping items](#)

A confirmation Number and Delivery date (2 weeks from current date) should be displayed.

localhost:8091/WebApp3/ x Karthik

localhost:8091/WebApp3/PurchaseSucess?

Thanks for Shopping With Us !

Please note down your order, confirmation Numbers and their delivery dates

Ordered Product	Confirmation Number	Delivery Date
ACT	561b38087747ee10043fdc1a	Mon Oct 26 21:08:25 PDT 2015
EA	561b38087747ee10043fdc1a	Mon Oct 26 21:08:25 PDT 2015

[Back to Role Selection Page](#)

Now, let us logout and check his orders history. UFC and GTA 2 should be present:

orderID	userName	prodName	prodDesc	deliveryDate	Total price	Product price	quantity	Delete Order
561b38087747ee10043fd41a	karthik	EA	EA Games - UFC Game	Sun Oct 25 21:33:12 PDT 2015	45.0	45.0	1 <input type="button" value="Update"/>	<input type="button" value="Delete"/>
561c35517747ee1a083afbb0	karthik	PS2	PlayStation 2 From Sony	Mon Oct 26 15:33:53 PDT 2015	250.0	250.0	1 <input type="button" value="Update"/>	<input type="button" value="Delete"/>
561c83b998998217b070b2aa	karthik	ACT	Activision game - Grand Theft Auto - 2	Mon Oct 26 21:08:25 PDT 2015	172.0	86.0	2 <input type="button" value="Update"/>	<input type="button" value="Delete"/>
561c83b998998217b070b2ab	karthik	EA	EA Games - UFC Game	Mon Oct 26 21:08:25 PDT 2015	45.0	45.0	1 <input type="button" value="Update"/>	<input type="button" value="Delete"/>

[Back To Products Page](#)

Now, let us write a review for PS2.

Submit Your Reviews Here	Karthik	Logout	Shopping Cart
localhost:8091/WebApp3/SubmitReview			
ProductName :	PS4		
ProductCategory :	games		
ProductPrice :	700\$		
RetailerName :	Target		
RetailerZip :	60616		
RetailerCity :	Chicago		
RetailerState :	Illinois		
ProductOnSale :	Playstation		
ManufacturerName :	Sony		
ManufacturerRebate :	0		
UserID :	Tinku		
UserAge :	36		
UserGender :	M		
UserOccupation :	Manager		
ReviewRating (1 - 5) :	2		
ReviewDate :	9/11/2015		
ReviewText :	<input type="text" value="Good gaming console."/>		
<input type="button" value="SUBMIT"/>			

Let us view the review of PS4(I have written same review twice. Hence 2 rows are appearing):

localhost:8091/WebApp3/ x

localhost:8091/WebApp3/viewReviews

Reviews Are ::

ProductName	ProductCategory	ProductPrice	RetailerName	RetailerZip	RetailerCity	RetailerState	ProductOnSale	ManufacturerName	ManufacturerRebate	UserID	UserAge	UserGender	UserC
PS4	games	700\$	Target	60616	Chicago	Illinois	Playstation	Sony	0	Tinku	36	M	Mana
PS4	games	700\$	Target	60616	Chicago	Illinois	Playstation	Sony	0	Tinku	36	M	Mana

[Back To Products Page](#)

Let us click logout button. Session should be invalidated and he be taken back to home screen again.

Welcome to Shopping Pa: x

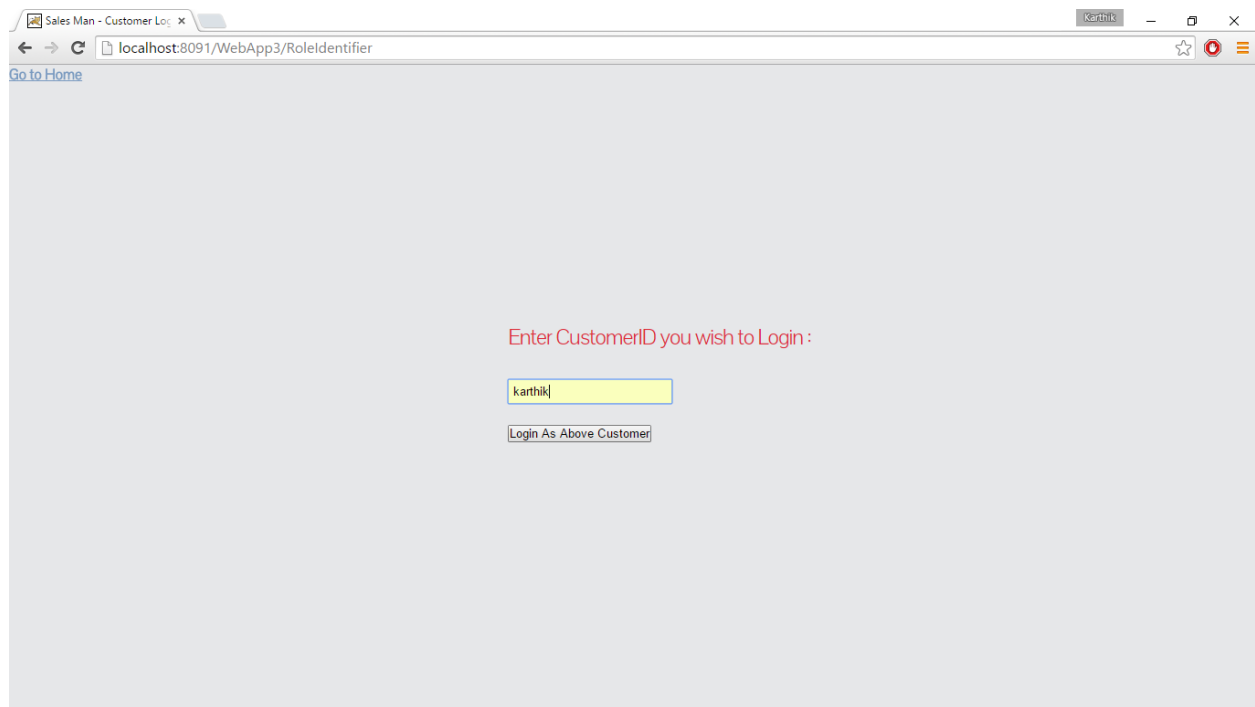
localhost:8091/WebApp3/Logout

Welcome to Shopping cart

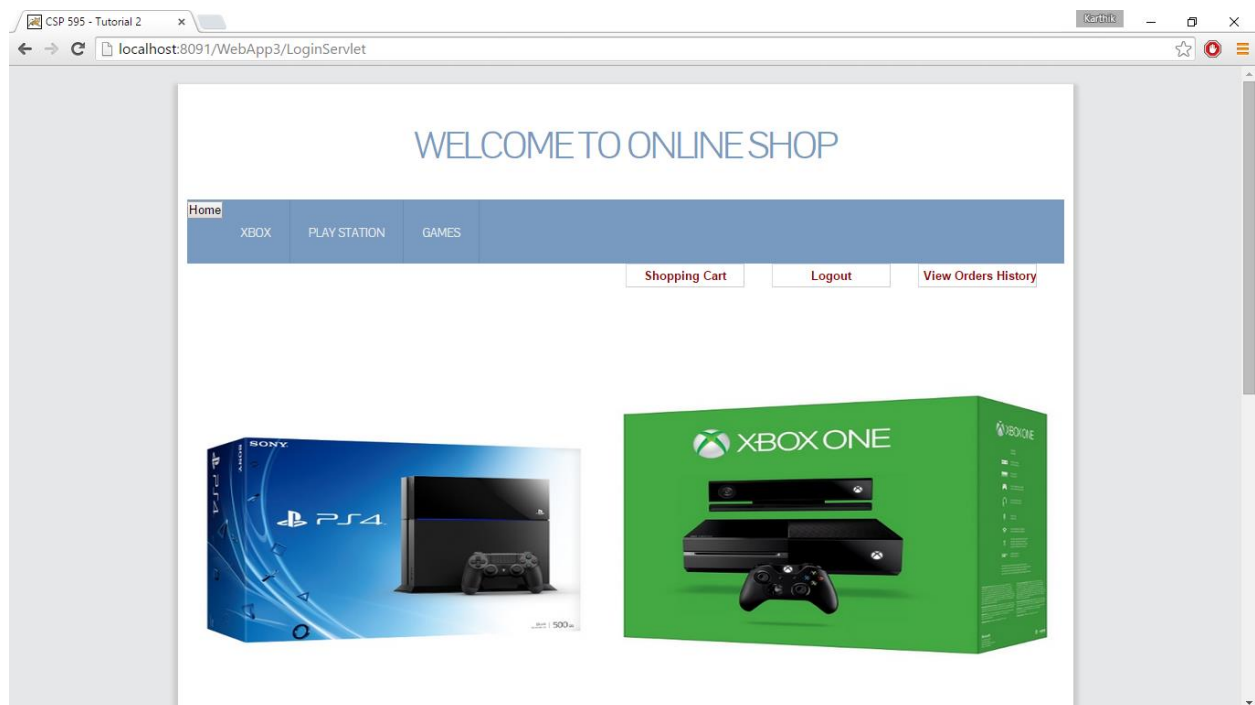
Select Your Role :

☐ SalesMan
☐ Store Manager
☐ Customer

Lets login as a SalesMan. He should be able to login as a customer.



Now , he should be able to check Karthik's purchas history:



localhost:8091/WebApp3/ x

Karthik

localhost:8091/WebApp3/ViewOrders

☆ 🔍 ☰

orderID	userName	prodName	prodDesc	deliveryDate	Total price	Product price	quantity	Delete Order
561c35517747ee1a083afb0	karthik	PS2	PlayStation 2 From Sony	Mon Oct 26 15:33:53 PDT 2015	250.0	250.0	1 <input type="text"/> Update	Delete
561c83b998998217b070b2aa	karthik	ACT	Activision game - Grand Theft Auto - 2	Mon Oct 26 21:08:25 PDT 2015	172.0	86.0	2 <input type="text"/> Update	Delete
561c83b998998217b070b2ab	karthik	EA	EA Games - UFC Game	Mon Oct 26 21:08:25 PDT 2015	45.0	45.0	1 <input type="text"/> Update	Delete

[Back To Products Page](#)