

Credit card transaction report

Revenue
55M

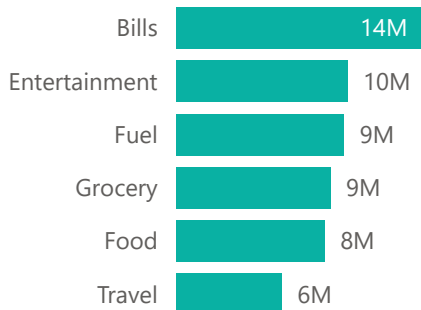
Interest
8M

Amount
45M

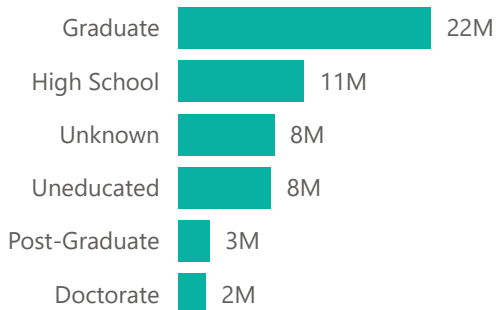
Count
656K

card_category	Sum of Revenue	Sum of total_trans_amt	Sum of interest_earned
Blue	46139398	36957875	6495888
Gold	2454072	2024078	373784
Platinum	1135608	953314	161629
Silver	5586332	4586746	812081
Total	55315410	44522013	7843382

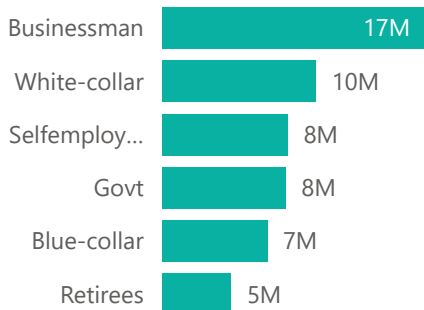
Revenue by expenditure type




Revenue by education level



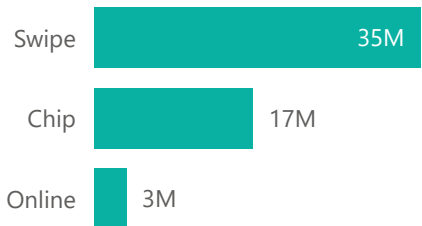
Revenue by customer job




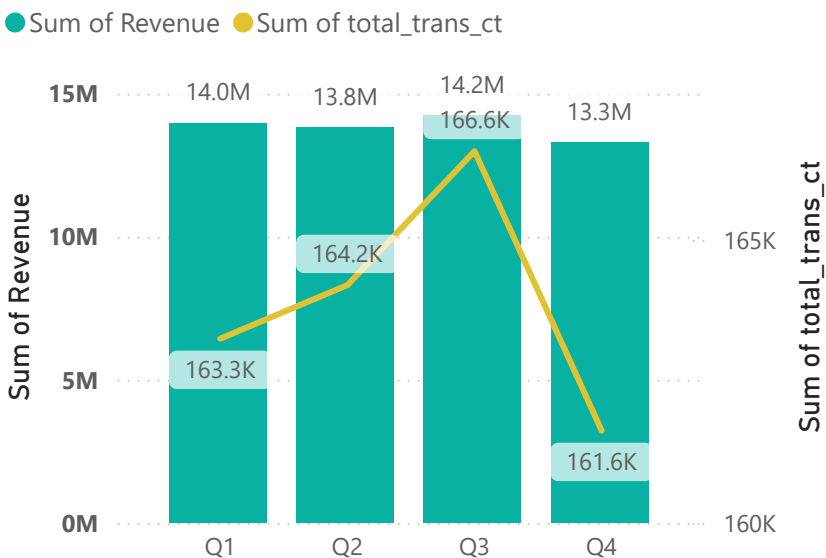
Revenue by card category



Revenue by expenditure type



QTR revenue and total transaction count



week_start_date
All

Silver Blue Gold Platinum

F M

Med Low High


Credit card Customer Report

Revenue
55M

Total Interest
8M

Income
576M


CSS
3.19



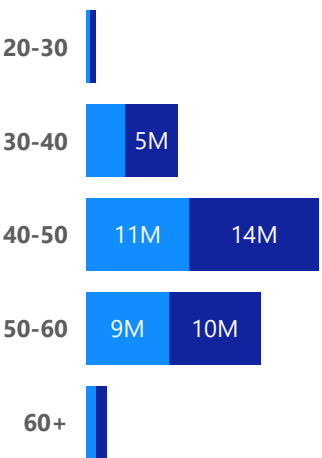
week_start_date
All

Silver Blue Gold Platinum

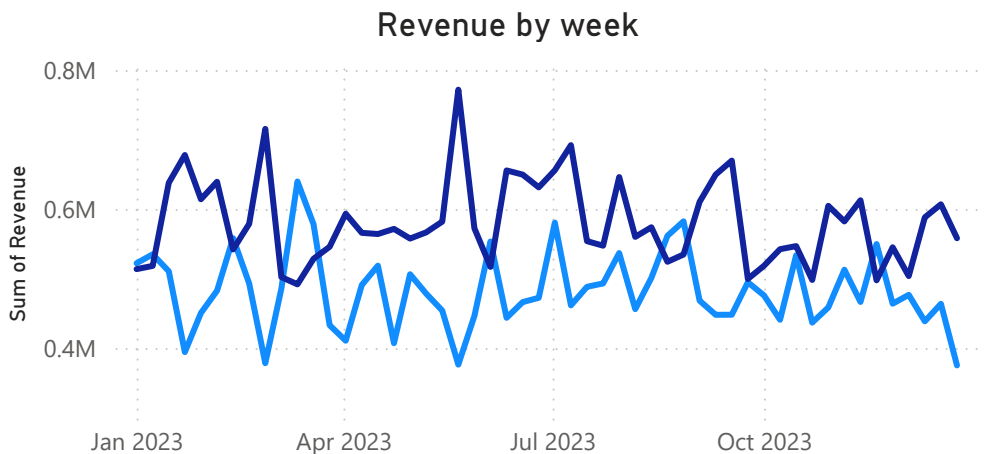
Swipe Online Chip



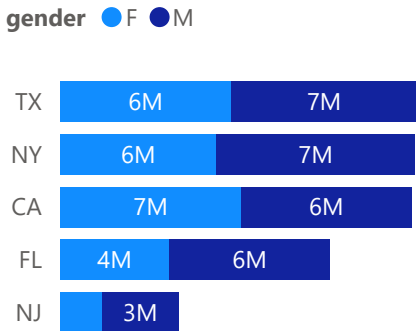
Revenue by Age group



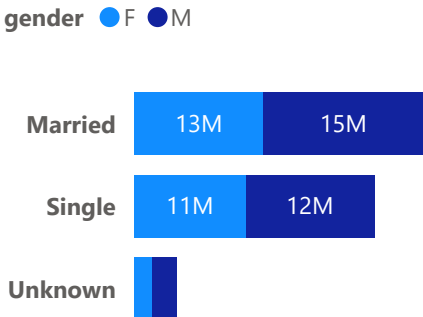
customer_job	Sum of Revenue	Sum of interest_earned	Sum of income
Blue-collar	6904279	952801	72262158
Businessman	17387832	2539390	186959919
Govt	8111701	1160016	88773989
Retirees	4535184	630359	48675030
Total	55315410	7843382	575914439



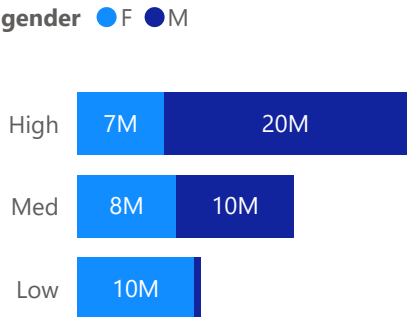
Top 5 states



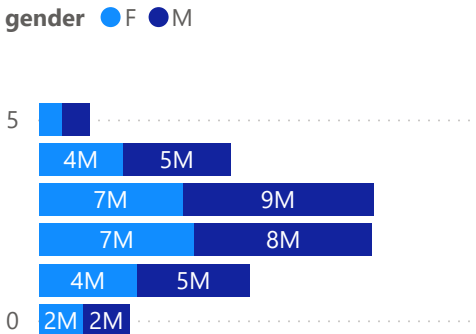
Revenue by Marital Status



Revenue by Income Group



Revenue by Dependent



Revenue by Education

