

INSURANCE RISK & CLAIMS ANALYSIS

Select Measure

Total Claim Amount

Total policy

37542

Total Claim Amount

\$187.8M

Average of Claim Freq

0.5

Avg Claim Amount

\$5.0K



Male

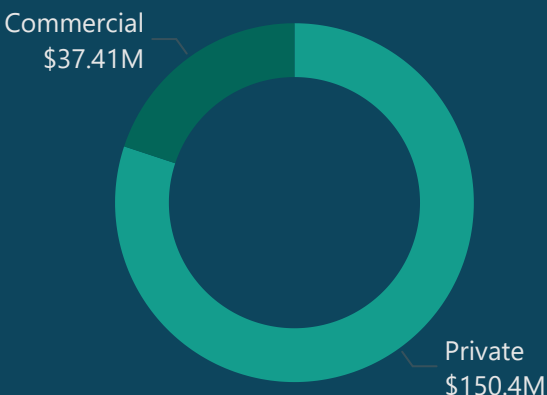
18.7K



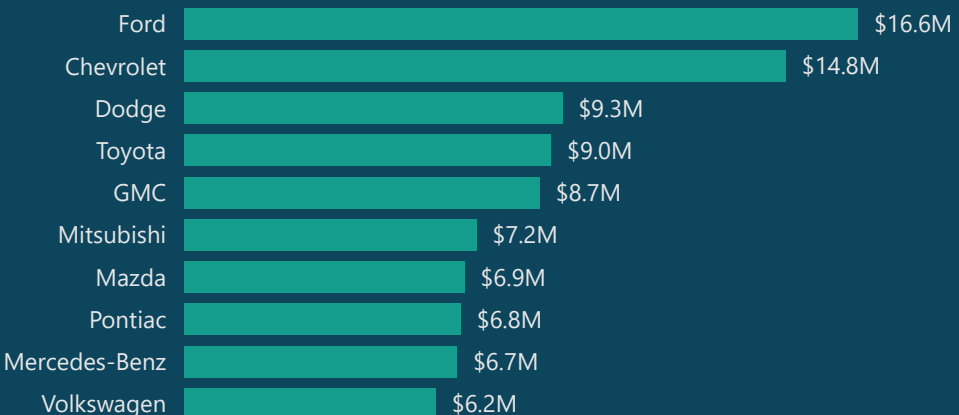
Female

18.8K

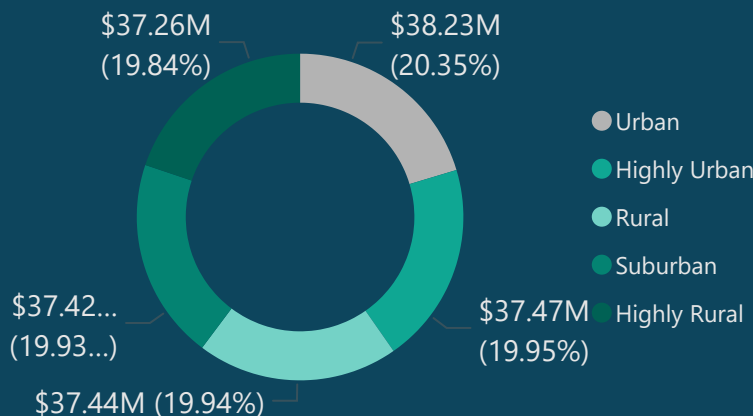
Total Claim Amount by Car Use



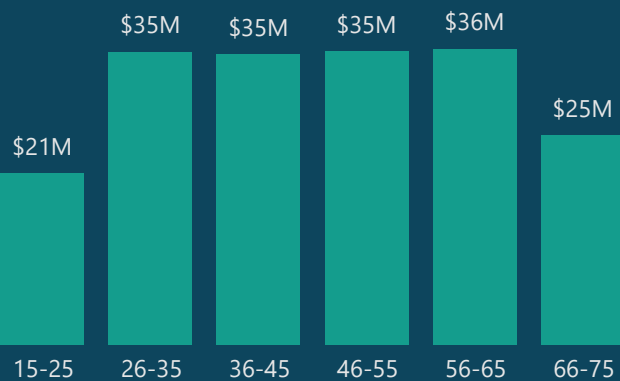
Total Claim Amount by Car Make



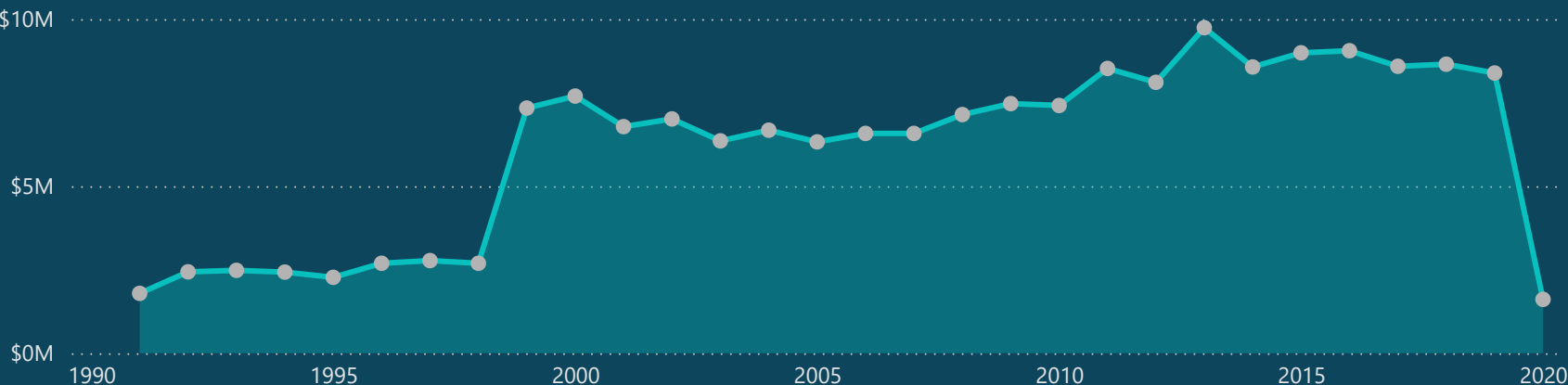
Total Claim Amount by Coverage Zone



Total Claim Amount by Age Group



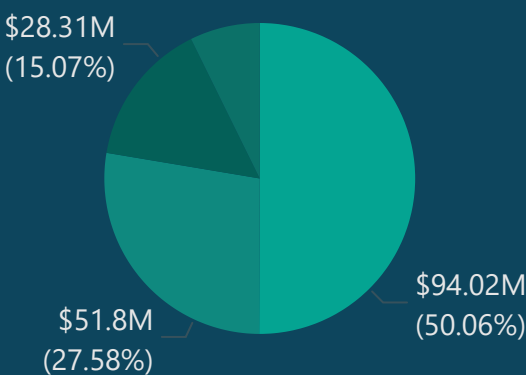
Total Claim Amount by Car Year



Total Claim Amount by Kids Driving



Total Claim Amount by Education



Claim Amount by Education and Marital status

Education	Divorced	Married	Seperated	Single
Bachelors	\$16.5M	\$31.1M	\$7.7M	\$38.7M
High School	\$2.9M	\$5.2M	\$3.5M	\$40.2M
Masters	\$4.6M	\$9.5M	\$2.2M	\$11.9M
PhD	\$2.3M	\$4.8M	\$1.1M	\$5.5M
Total	\$26.4M	\$50.6M	\$14.5M	\$96.3M