

# Credit card transaction report

Revenue

55.3M

Trans. amt

44.5M

interest

7.8M

Transactions

656K

card_category	Sum of Revenue	Sum of total_trans_amt	Sum of interest_earned
Blue	\$4,61,39,398	\$3,69,57,875	\$64,95,887.74
Silver	\$55,86,332	\$45,86,746	\$8,12,081.28
Gold	\$24,54,072	\$20,24,078	\$3,73,784.16
Platinum	\$11,35,608	\$9,53,314	\$1,61,629.05
Total	\$5,53,15,410	\$4,45,22,013	\$78,43,382.23

Q4

Q3

Q2

Q1

All

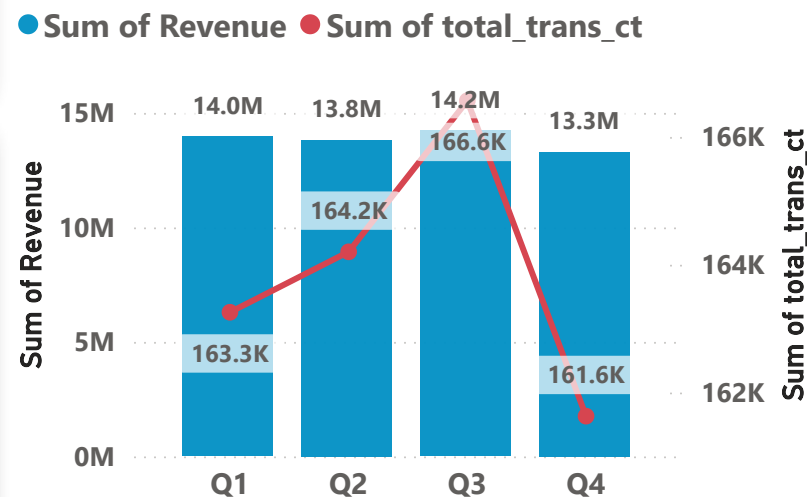
Silver

Blue

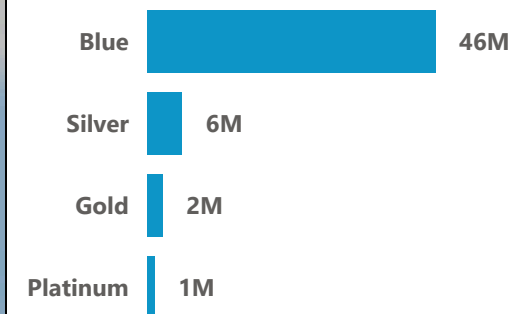
Gold

Platinum

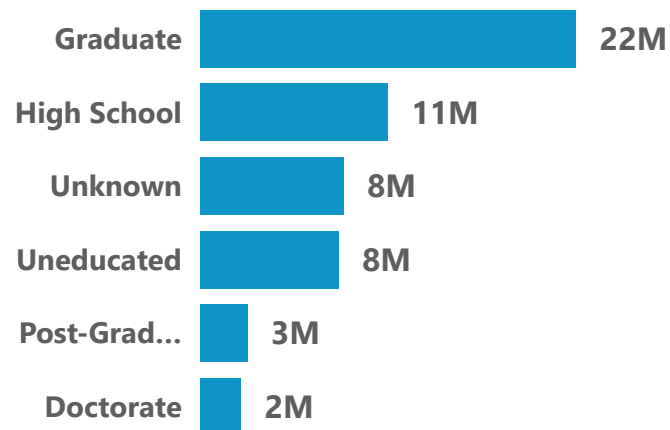
Sum of Revenue and Sum of total\_trans\_ct by qtr



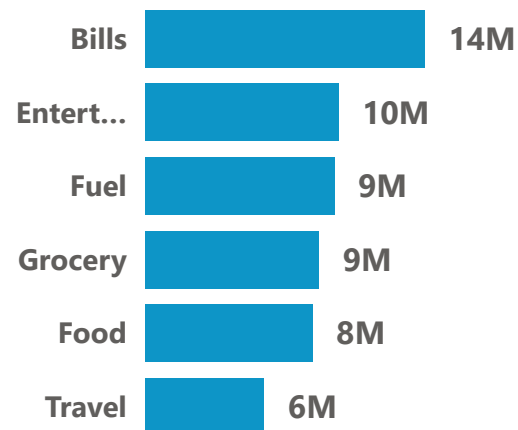
Sum of Revenue by card\_category



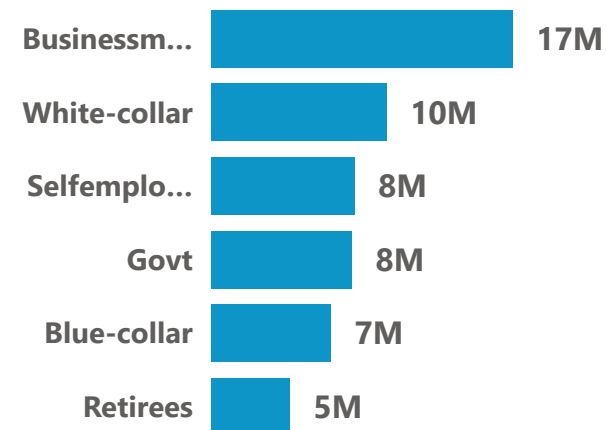
Revenue by education level



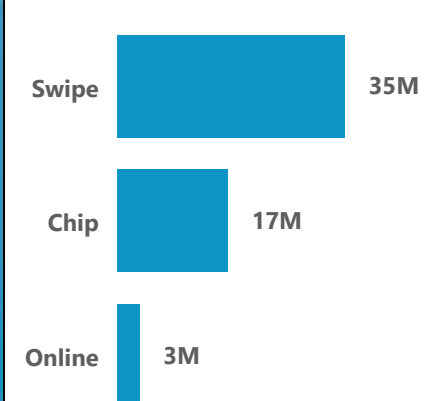
Revenue by expenditure



Revenue by customer job



Revenue by use chip



# Credit card customer report

Revenue

55.3M

interest

7.8M

Income

576M

CSS

3.2

Q4

Q3

Q2

Q1

All

M

F

medium

low

high

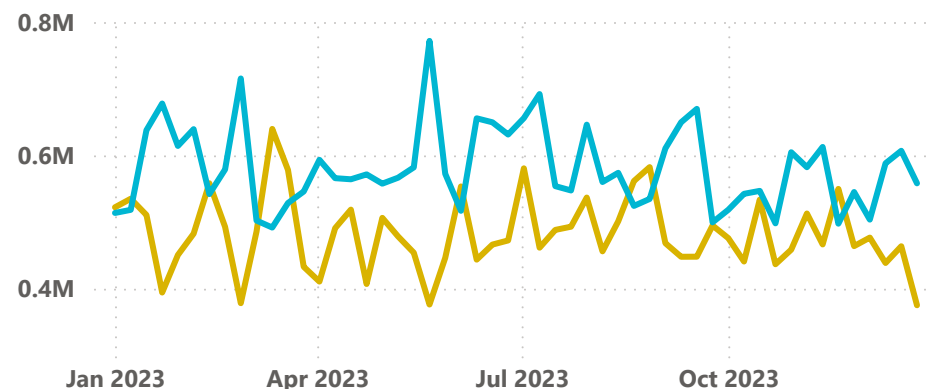
Silver

Blue

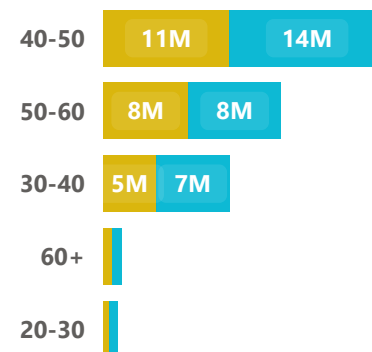
Gold

Platinum

Revenue by week

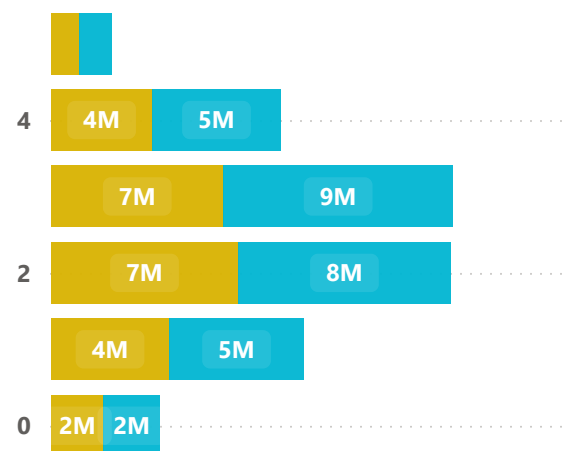


Revenue by education level

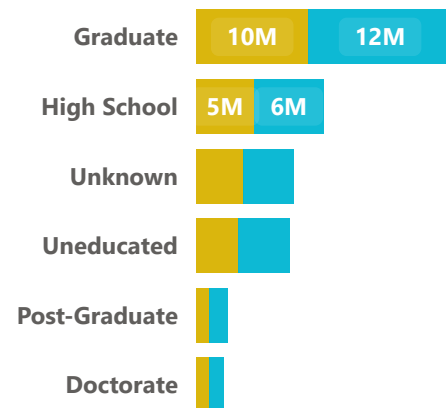


customer_job	Sum of Revenue	Sum of total_trans_amt	Sum of income
Businessman	\$1,73,87,832	\$1,42,85,412.00	\$18,69,59,919
White-collar	\$1,01,14,656	\$82,21,742.00	\$10,39,30,055
Govt	\$81,11,701	\$65,07,875.00	\$8,87,73,989
Selfemployeed	\$82,61,758	\$63,95,026.00	\$7,53,13,288
Blue-collar	\$69,04,279	\$54,88,838.00	\$7,22,62,158
Retirees	\$45,35,184	\$36,23,120.00	\$4,86,75,030
Total	\$5,53,15,410	\$4,45,22,013.00	\$57,59,14,439

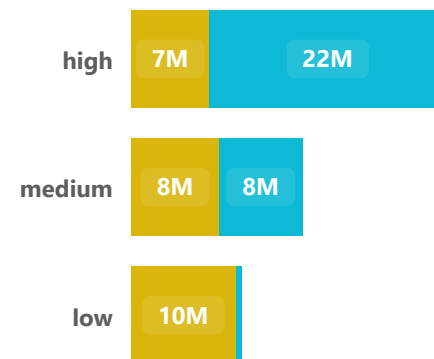
Revenue by number of dependants



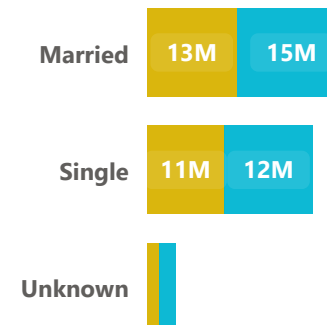
Revenue by education level



Revenue by income



Revenue by marital status



Revenue by state

