

Profit & Sales Dashboard (2011-2014)

2011

2012

2013

2014

9.84M

Profit

17.37M

Sales

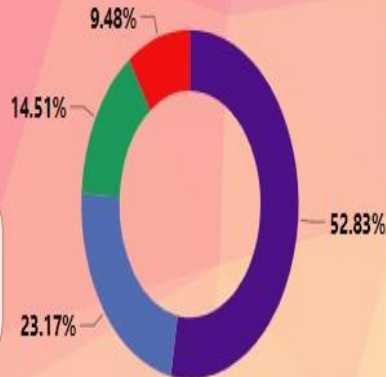
4497

Sales Count

73751


Total Quantity

Sales by Channel



- Store
- Online
- Reseller
- Catalog

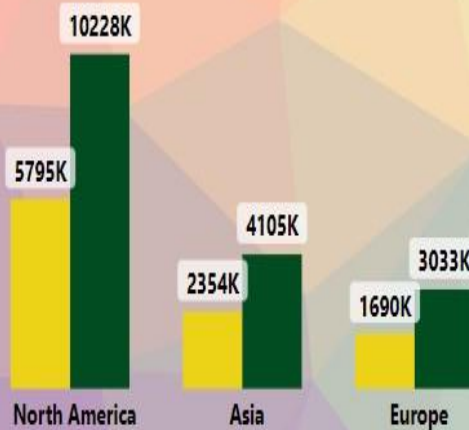
TOP 5 Profit Manufacturer



0K 1,000K 2,000K
Profit (Thousands)

Profit and Sales by Region

Profit Sales



BOTTOM 5 Profit Manufacturer



0K 200K 400K 600K 800K
Profit (Thousands)

Country

All

City

All

Product Category

Audio

Cameras and camcorders

Cell phones

Computers

Music, Movies and Audio Books

TV and Video

Product Sub C...

All

Product Name

All

Units

52

Total Units

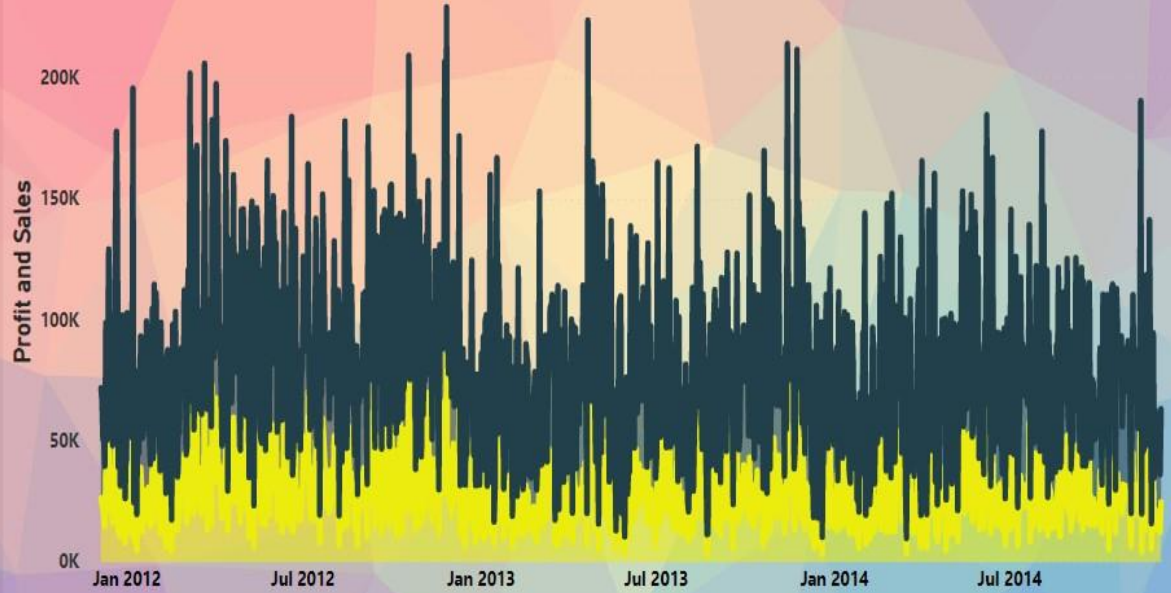
15.00K

Maximum Cost

1.90K

Profit and Sales by Order Date

Profit Sales



Product Category

Cameras and camcorders

Product Sub C...

Camcorders

Product Name

Fabrikam Budget M...

Units

5

Total Units

11

Maximum Cost

408.64

Profit and Sales by Order Date

Profit Sales

