

Filter by city

All

Filter by room class

All

Filter by room type

All

Revenue

2bn

↑ 0.00

RevPar

7.34K

↑ 0.00

DSRN

2.53K

→ 0.00

Occupancy %

57.79%

↑ 0.00

ADR

12.70K

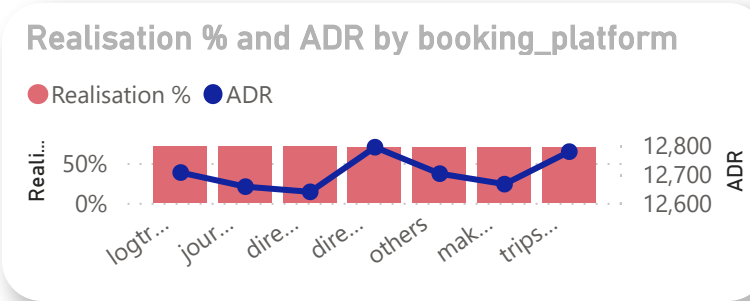
↑ 0.00

Realisation

2.53K

↓ 0.00

day_type	RevPAR	Occupancy %	ADR	Realisation %
weekday	7,082.53	55.85%	12,682.41	69.94%
weekend	7,971.63	62.64%	12,725.49	70.59%
Total	7,336.56	57.79%	12,695.75	70.14%



May 2022

Jun 2022

Jul 2022

W 19

W 20

W 21

W 22

W 23

W 24

W 25

W 26

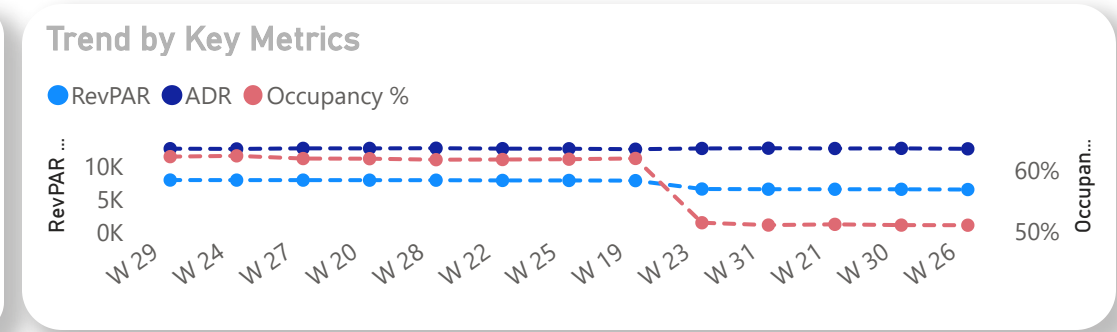
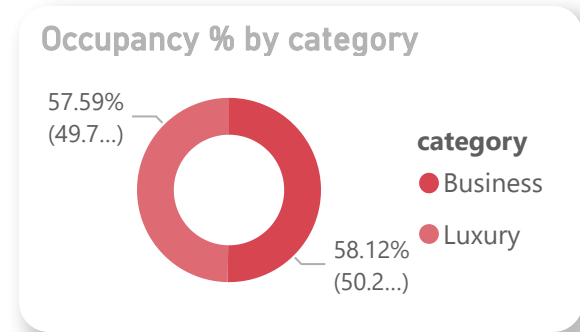
W 27

W 28

W 29

W 30

W 31

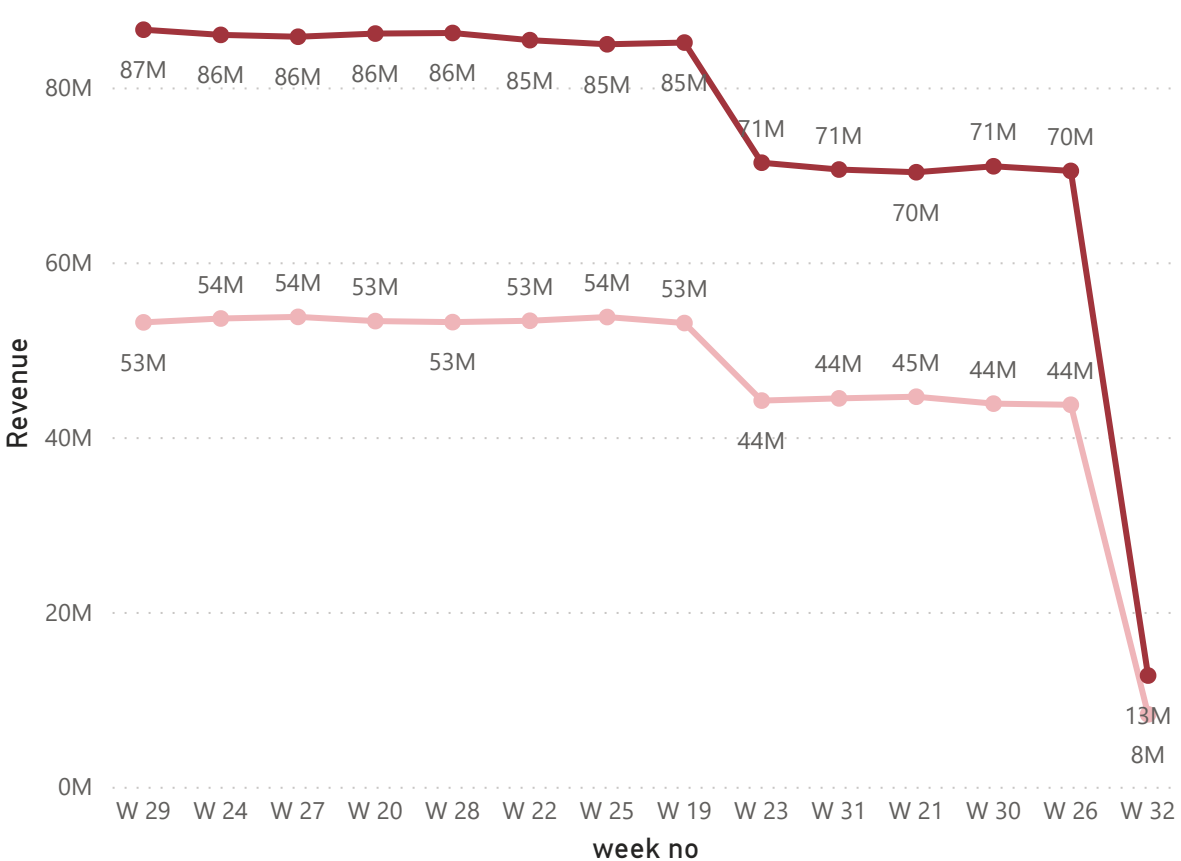


Property by key metrics

property_id	property_name	Revenue	RevPAR	Occupancy %	ADR	DSRN	DBRN	DURN	Realisation %	Cancellation %	Average Rating
16558	Atliq Grands	36M	7,525	65.81%	11,436	52	34	24	70.01%	25.08%	4.25
16559	Atliq Exotica	117M	10,629	65.85%	16,141	121	80	56	70.39%	24.63%	4.32
16560	Atliq City	54M	6,281	53.61%	11,714	95	51	36	71.20%	24.03%	3.01
16561	Atliq Blu	57M	8,612	65.66%	13,115	73	48	33	69.85%	25.56%	4.28
16562	Atliq Bay	56M	6,254	53.40%	11,712	98	52	36	69.34%	25.24%	3.07
16563	Atliq Palace	88M	8,269	66.25%	12,480	117	78	54	70.02%	25.19%	4.27
17558	Atliq Grands	74M	7,953	53.60%	14,839	102	55	38	69.91%	25.67%	3.05
17559	Atliq Exotica	93M	10,107	66.09%	15,293	101	67	47	70.81%	24.04%	4.32
17560	Atliq City	87M	7,763	53.07%	14,629	123	65	45	69.51%	25.12%	3.04
17561	Atliq Blu	73M	9,447	66.19%	14,271	85	56	39	70.14%	24.41%	4.30
17562	Atliq Bay	51M	6,803	44.86%	15,167	83	37	26	69.60%	25.44%	2.37
17563	Atliq Palace	100M	10,592	66.13%	16,016	104	69	49	70.67%	24.38%	4.29
17564	Atliq Seasons	65M	7,397	44.57%	16,597	97	43	31	70.59%	24.81%	2.30
Total		1688M	7,337	57.79%	12,696	2,528	1,461	1,025	70.14%	24.84%	3.62

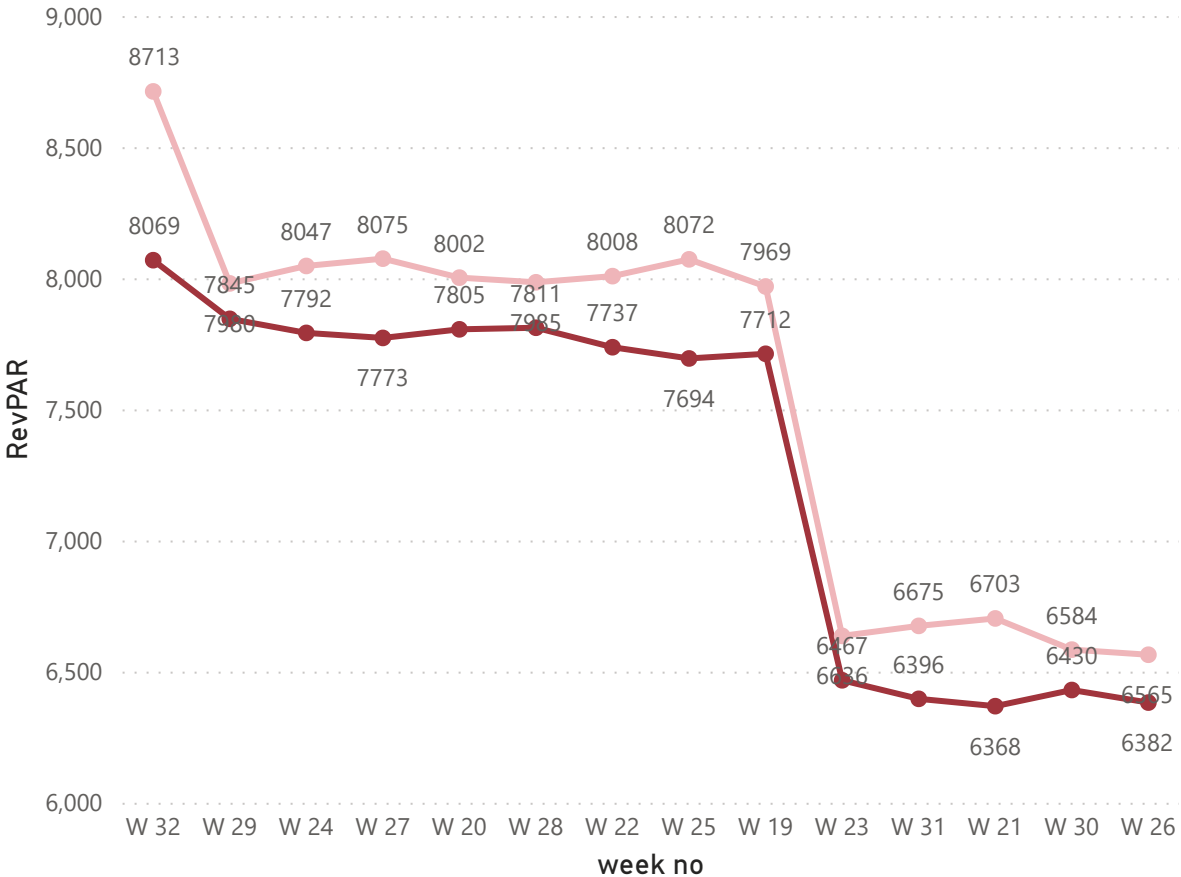
# Revenue by week no and category

category ● Business ● Luxury



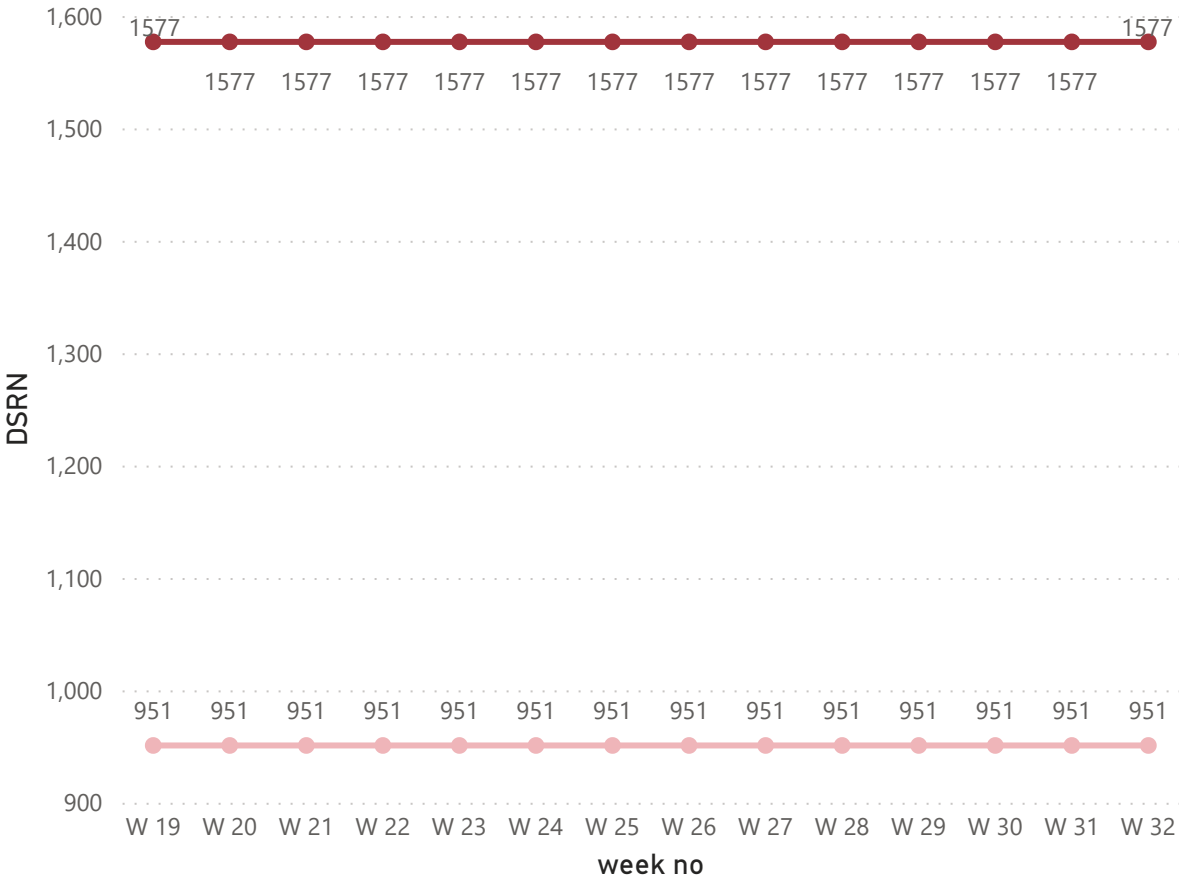
# RevPAR by week no and category

category ● Business ● Luxury



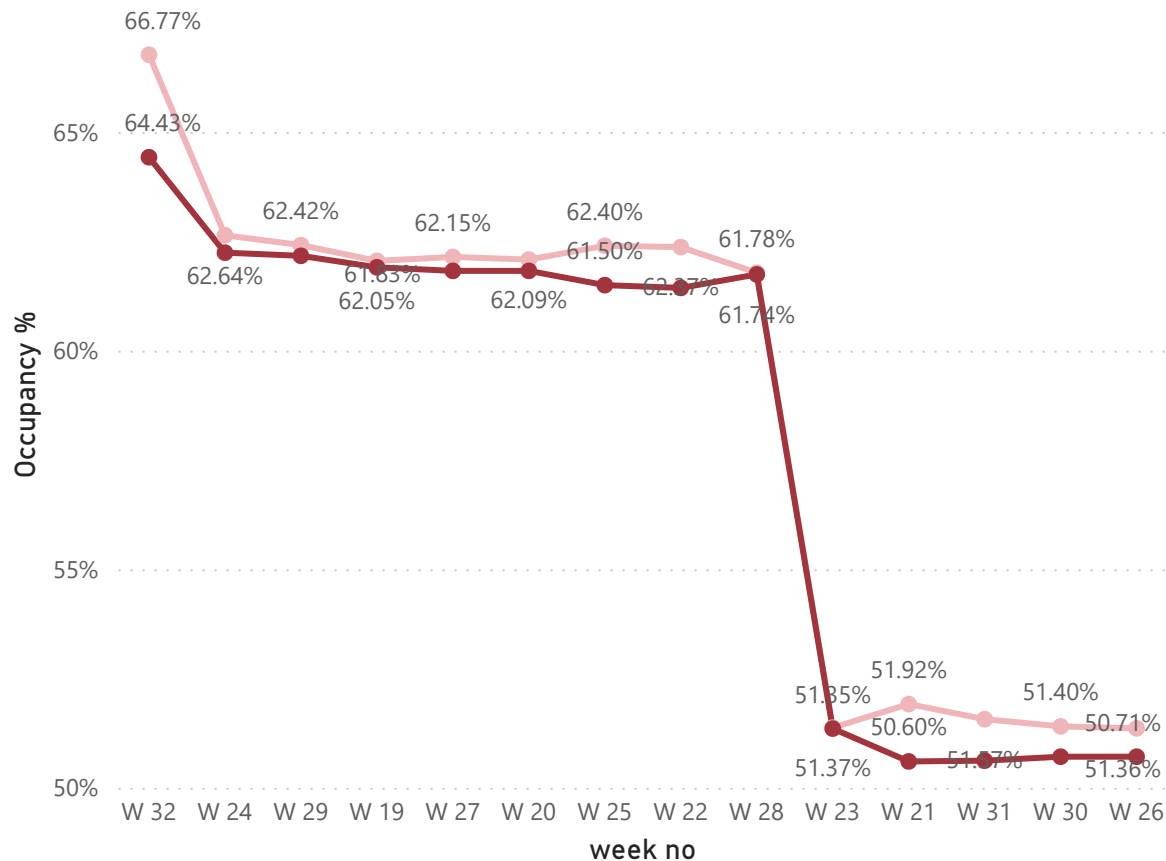
# DSRN by week no and category

category ● Business ● Luxury



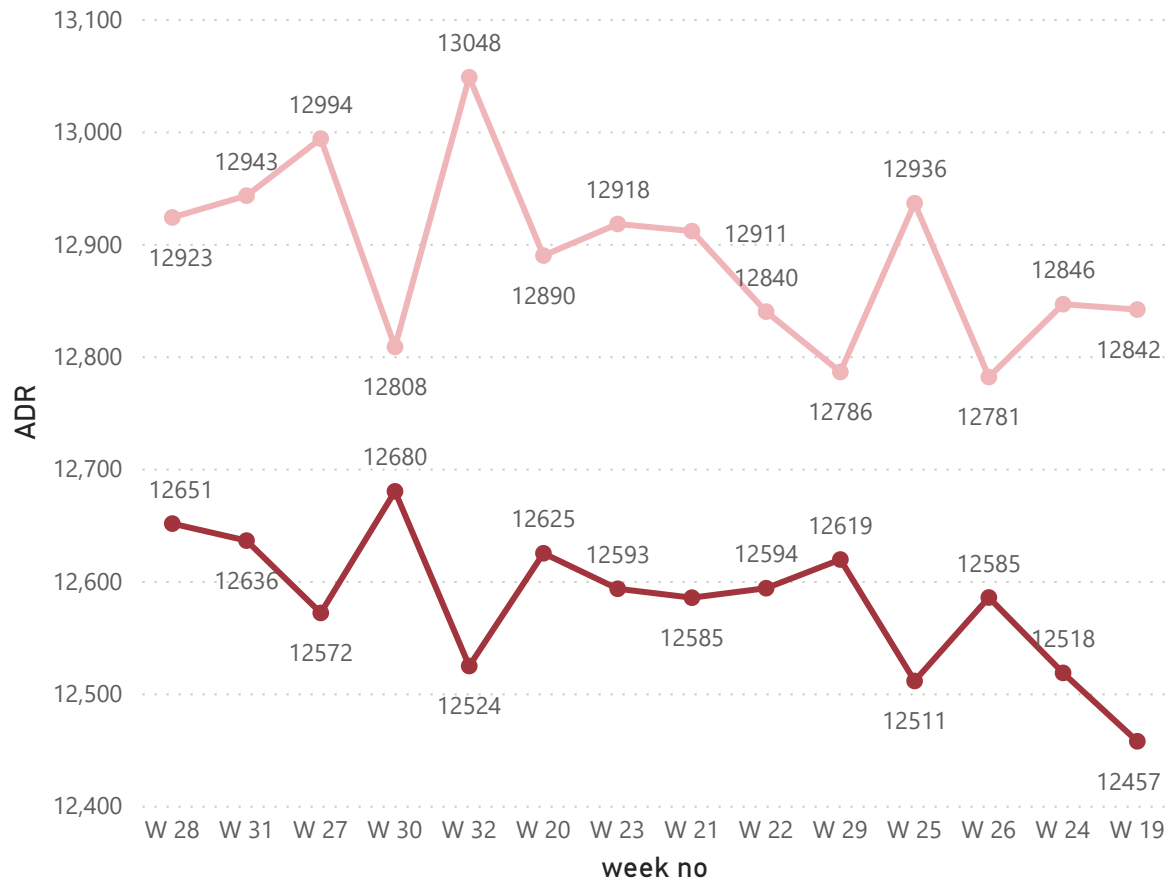
## Occupancy % by week no and category

category ● Business ● Luxury



## ADR by week no and category

category ● Business ● Luxury



# Realisation % by week no and category

category ● Business ● Luxury

