

Enhancing Media Streaming with IBM Cloud Video Streaming



Introduction

Enhancing Media Streaming with IBM Cloud Video Streaming



What is Media Streaming?

Media streaming is the continuous transmission of audio or video data over the internet for immediate playback. It allows users to watch or listen to content in real-time without downloading it first.



loading..

Challenges in Media Streaming

Media streaming faces challenges like **buffering, quality degradation, and scalability**. These issues can result in poor user experience and decreased viewer engagement.


Introducing IBM Cloud Video Streaming

IBM Cloud Video Streaming is a robust platform that addresses the challenges of media streaming. It offers **low-latency, high-quality** streaming, and **scalability** to handle large audiences.




Key Features of IBM Cloud Video Streaming

IBM Cloud Video Streaming provides features like **adaptive bitrate streaming**, **content delivery network (CDN)** integration, and **analytics** for audience insights.



Benefits of IBM Cloud Video Streaming

By using IBM Cloud Video Streaming, businesses can enhance their media streaming capabilities, resulting in improved **viewer experience**, **increased engagement**, and **reduced buffering**.



Use Cases of IBM Cloud Video Streaming

IBM Cloud Video Streaming is ideal for various use cases such as **live events, webinars, video on demand, and enterprise communications.**




Customer Success Stories

Several companies have successfully implemented IBM Cloud Video Streaming, resulting in improved **audience reach, brand visibility, and monetization opportunities.**



How to Get Started


To get started with IBM Cloud Video Streaming, visit the website and explore the available plans and pricing options. You can also contact the IBM sales team for personalized assistance.



Conclusion

IBM Cloud Video Streaming is a powerful solution for enhancing media streaming. With its advanced features, businesses can deliver high-quality, scalable streaming experiences, resulting in improved viewer engagement and satisfaction.

Thanks!



Innovation of Media Streaming with IBM Video Streaming



Introduction

Welcome to the world of
IBM Video Streaming.

Discover how this innovative
platform revolutionizes
media streaming by
providing **high-quality** and
reliable video delivery.

Explore its advanced
features and capabilities
that enable seamless
streaming across multiple
devices and platforms. Join
us on this exciting journey of
unleashing the power of
IBM Video Streaming.



The Evolution of Media Streaming

Explore the **evolution** of media streaming and its impact on the entertainment industry. From traditional broadcast to on-demand streaming, discover how IBM Video Streaming has **transformed** the way content is delivered and consumed. With its **scalability** and **flexibility**, it has become the go-to platform for businesses and content creators worldwide.

Key Features of IBM Video Streaming

*Unleash the power of IBM Video Streaming with its **key features**. Benefit from **adaptive bitrate streaming** for optimal viewing experience, **live streaming** capabilities for real-time events, **analytics** for data-driven insights, and **security** measures to protect your valuable content. These features empower you to deliver captivating video content to your audience with ease and confidence.*





Enhancing User Experience

*Deliver an exceptional user experience with IBM Video Streaming. **Customize** your streaming platform to align with your brand identity.*

***Engage** your audience with interactive features such as **real-time chat** and **polls**.*

***Monetize** your content through **subscription** models or **advertising**. With IBM Video Streaming, you have the tools to create a personalized and immersive streaming experience for your viewers.*

A man with a beard, wearing a blue polo shirt and light-colored shorts, is sitting on a light-colored sofa in a living room. He is holding a black smartphone in his right hand. In the background, a large television is mounted on the wall, displaying a video call with a person. The room has a warm, lived-in feel with various items on a wooden table and shelves.

Seamless Cross-Platform Streaming

Reach your audience wherever they are with **seamless cross-platform streaming**. IBM Video Streaming enables you to deliver your content flawlessly across **desktops, mobile devices, smart TVs**, and more. Whether your viewers are at home or on the go, they can enjoy your videos with **consistent quality** and **reliable performance**. Expand your reach and engage with your audience like never before.



Harnessing the Power of Analytics

Unlock valuable insights with IBM Video Streaming's robust **analytics** capabilities. Gain a deeper understanding of your audience's viewing behavior, **demographics**, and **engagement**. Leverage this data to optimize your content strategy, improve user experience, and drive **business growth**. With IBM Video Streaming, you have the power to make data-driven decisions and stay ahead in the competitive media landscape.



Ensuring Content Security

*Protect your valuable content with IBM Video Streaming's comprehensive **security** measures. From **digital rights management** to **secure video playback**, IBM ensures that your videos are safeguarded against unauthorized access and piracy. Rest easy knowing that your content is protected with industry-leading security protocols. Focus on creating compelling content while IBM Video Streaming takes care of your security needs.*


Integrating with Existing Systems

*Seamlessly integrate IBM Video Streaming with your existing systems and workflows. Whether it's your **content management system**, **customer relationship management**, or **e-commerce platform**, IBM Video Streaming offers **flexible integration options**. Streamline your operations, enhance efficiency, and maximize the value of your existing infrastructure with the power of IBM Video Streaming.*



Customer Success Stories

*Discover how businesses and content creators have leveraged IBM Video Streaming to achieve success. Explore **case studies** and **testimonials** that highlight the impact of this powerful platform on various industries. Learn from real-world examples and get inspired to unleash the full potential of your video streaming strategy with IBM Video Streaming.*



Conclusion

*Innovate your media streaming strategy with IBM Video Streaming. Experience the power of **high-quality, reliable,** and **secure** video delivery. Engage your audience with personalized experiences and gain valuable insights through advanced analytics. Seamlessly integrate with your existing systems and unlock the full potential of your video content. Join the ranks of successful businesses and content creators who have embraced IBM Video Streaming. Start your streaming revolution today!*

Thanks!

ABSTRACT

As organizations increasingly embrace cloud computing, platforms like IBM Cloud Foundry provide a robust environment for deploying and managing applications. This abstract outlines the integration of Python scripts with IBM Cloud Foundry, emphasizing the use of serverless functions to enhance scalability and efficiency.

The proposed solution involves developing Python scripts tailored for execution within a Cloud Foundry environment. Leveraging the serverless paradigm, functions are designed to handle specific tasks, promoting modularity and ease of maintenance. IBM Cloud Foundry's versatility in supporting various programming languages, including Python, makes it an ideal choice for hosting and executing these script

PROGRAM

```
app = Flask(__name__)

def hello():

    return 'Hello, welcome to the IBM Cloud Foundry App!'

# Serverless function

@app.route('/invoke-function', methods=['POST'])

def invoke_function():

    data = request.json

    if 'action' not in data:

        return jsonify({'error': 'Missing "action" parameter'}), 400

    action = data['action']

    result = execute_serverless_function(action)
```

```
    return jsonify({'result': result})

def execute_serverless_function(action):

    # Call the IBM Cloud Function (OpenWhisk)

    openwhisk_url =
'https://openwhisk.ng.bluemix.net/api/v1/web/{namespace}/default/{action}.json'

    namespace = 'your-namespace'

    response = requests.post(

        openwhisk_url.format(namespace=namespace, action=action),

        json={'payload': 'your_payload'}

    )

    if response.status_code == 200:

        return response.json()

    else:

        return {'error': f'Function execution failed with status code {response.status_code}'}

if __name__ == '__main__':

    app.run(host='0.0.0.0', port=int(port), debug=True)
```


Develop a media streaming with IBM cloud video streaming using functions

```
from flask import Flask, render_template, Response
```

```
import cv2
```

```
app = Flask(__name__)
```

```
def generate_frames():
```

```
    # Replace 'your_video_file.mp4' with the path to your video file
```

```
    cap = cv2.VideoCapture('your_video_file.mp4')
```

```
    while True:
```

```
        success, frame = cap.read()
```

```
        if not success:
```

```
            break
```

```
        else:
```

```
            ret, buffer = cv2.imencode('.jpg', frame)
```

```
            frame = buffer.tobytes()
```

```
            yield (b'--frame\r\n'
```

```
                    b'Content-Type: image/jpeg\r\n\r\n' + frame + b'\r\n')
```

```
    cap.release()
```

```
@app.route('/')
```

```
def index():
```

```
    return render_template('index.html')
```

```
@app.route('/video_feed')
```

```
def video_feed():  
    return Response(generate_frames(), mimetype='multipart/x-mixed-replace; boundary=frame')
```

```
if __name__ == '__main__':  
    app.run(debug=True) <!-- templates/index.html -->  
  
<!DOCTYPE html>  
  
<html lang="en">  
  
<head>  
    <meta charset="UTF-8">  
    <meta name="viewport" content="width=device-width, initial-scale=1.0">  
    <title>Video Streaming</title>  
</head>  
  
<body>  
    <h1>Video Streaming</h1>  
      
</body>  
</html>
```

```
pip install Flask opencv-python
```

```
ibmcloud cf push your-app-name -b python_buildpack
```