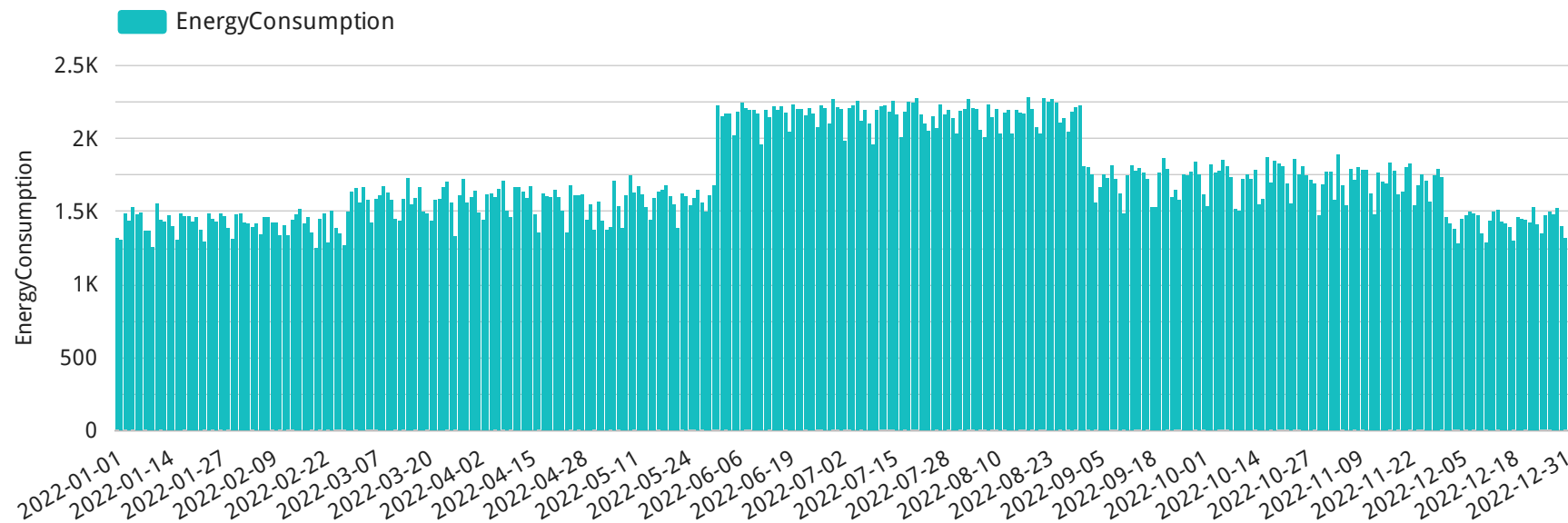


Energy Consumption (KwH)

time\_granularity: Day

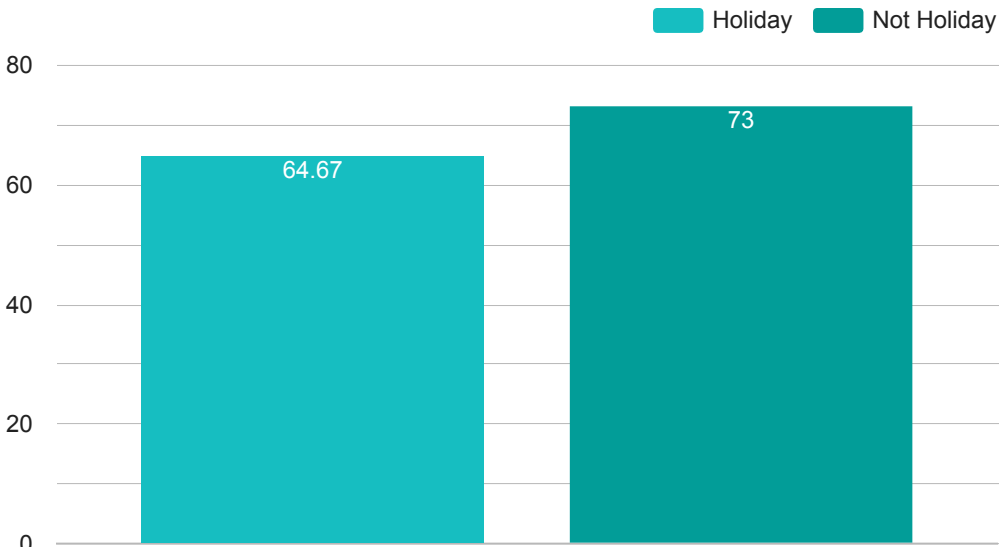
Avg Consumption  
71.4

Occupancy  
28.7K



Month	Energy Consumption	Avg Temp	Avg Humidity
January	43,949.96	7.9	40.2
February	39,326.65	7.9	39.7
March	48,776.57	16	60
April	47,093.87	15.9	60.3
May	48,296.64	15.8	59.9
June	64,965.94	30.9	79.8
July	66,781.72	30.8	80
August	67,040.35	30.9	80.1
September	51,348.16	21	60.1
October	52,911.31	20.9	60
November	51,241.72	20.9	60.1
December	44,131.17	8	39.9

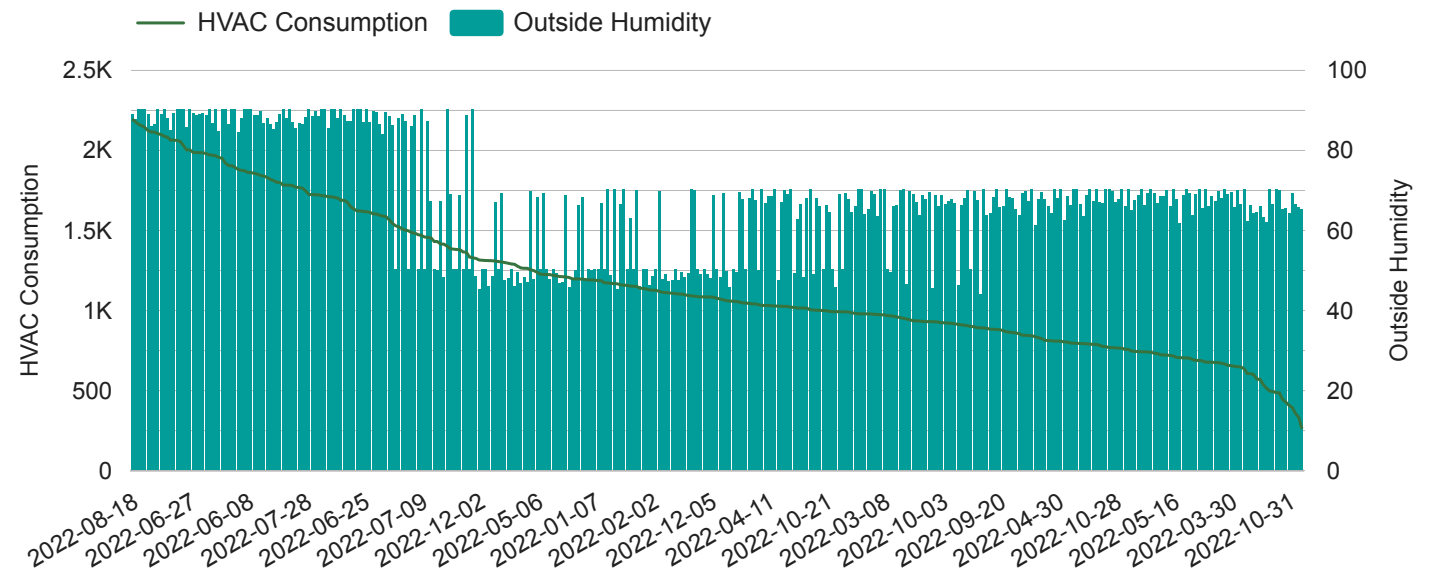
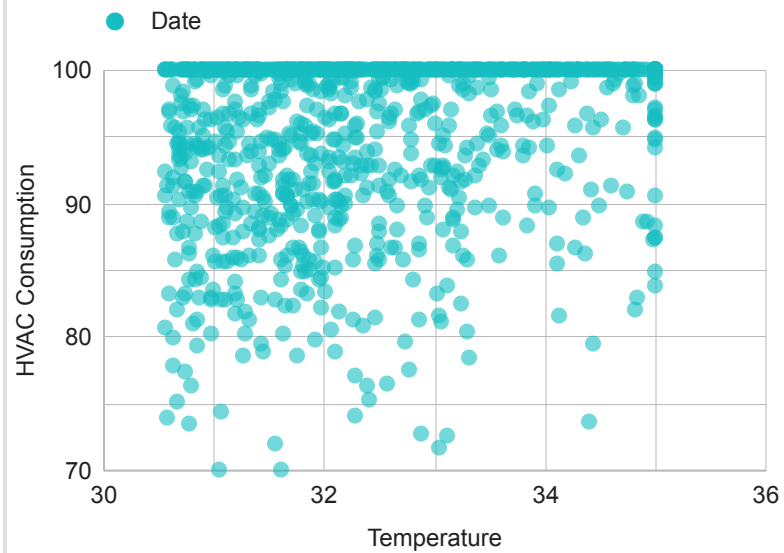
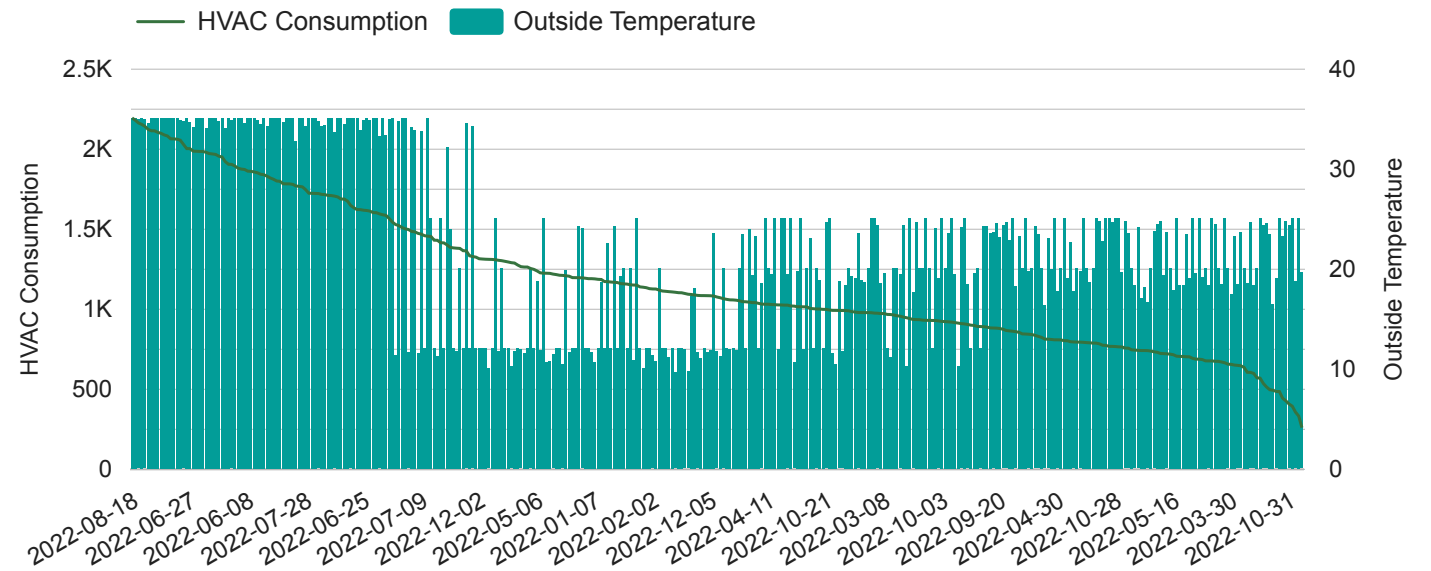
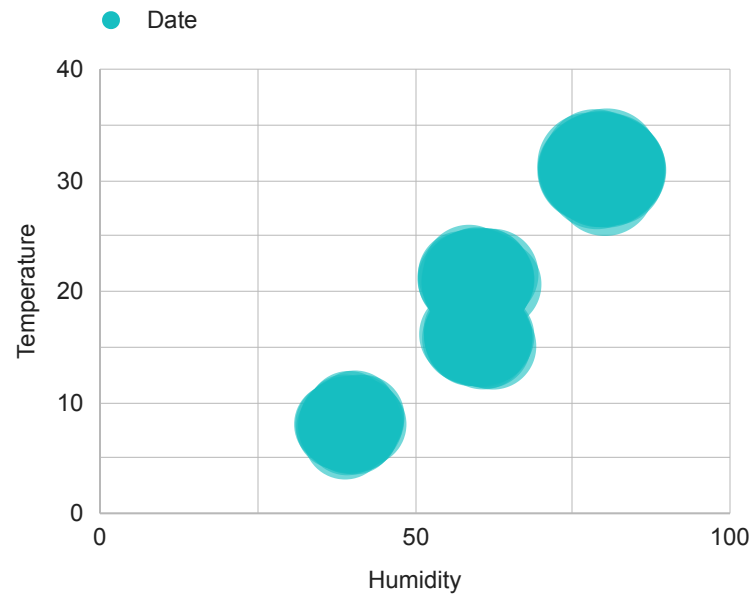
Average Energy Consumption on Holidays



# Energy Consumption

[Overview](#)[HVAC](#)[Lighting](#)[Summary](#)

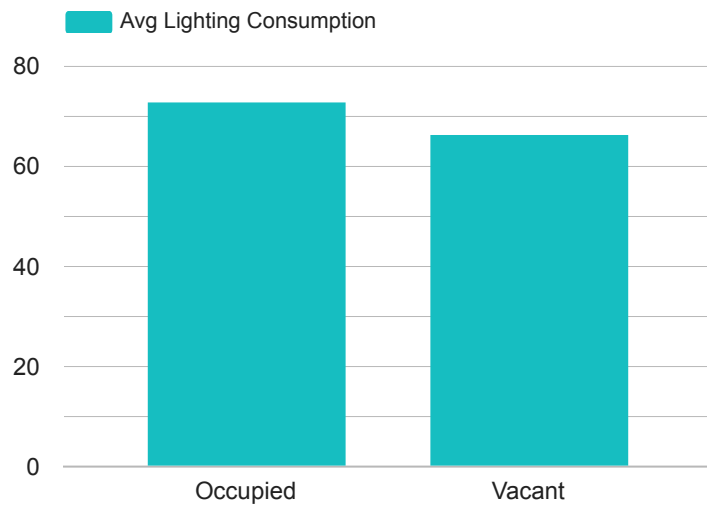
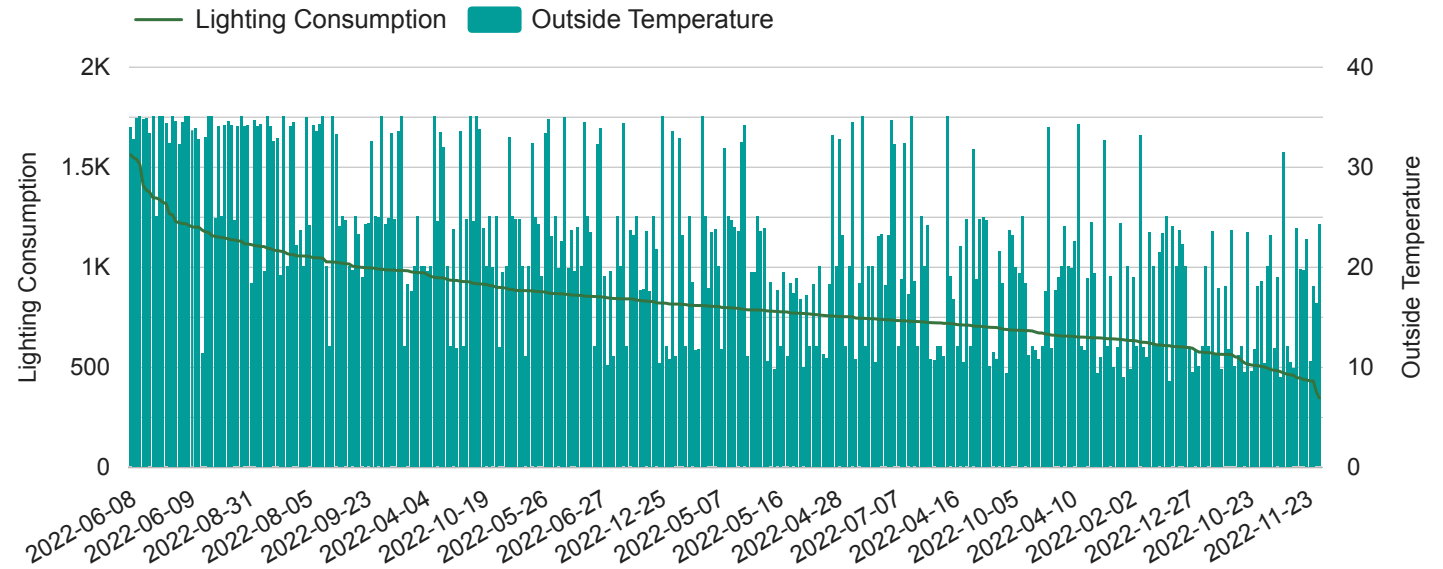
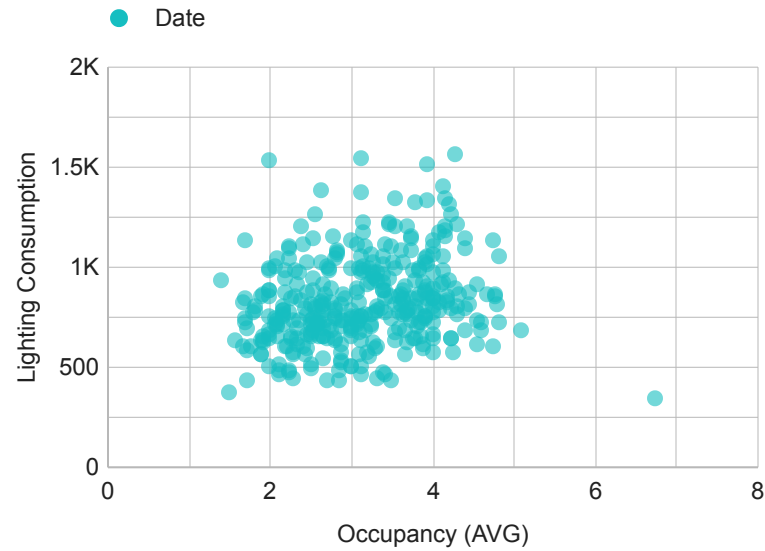
time\_granularity: Day



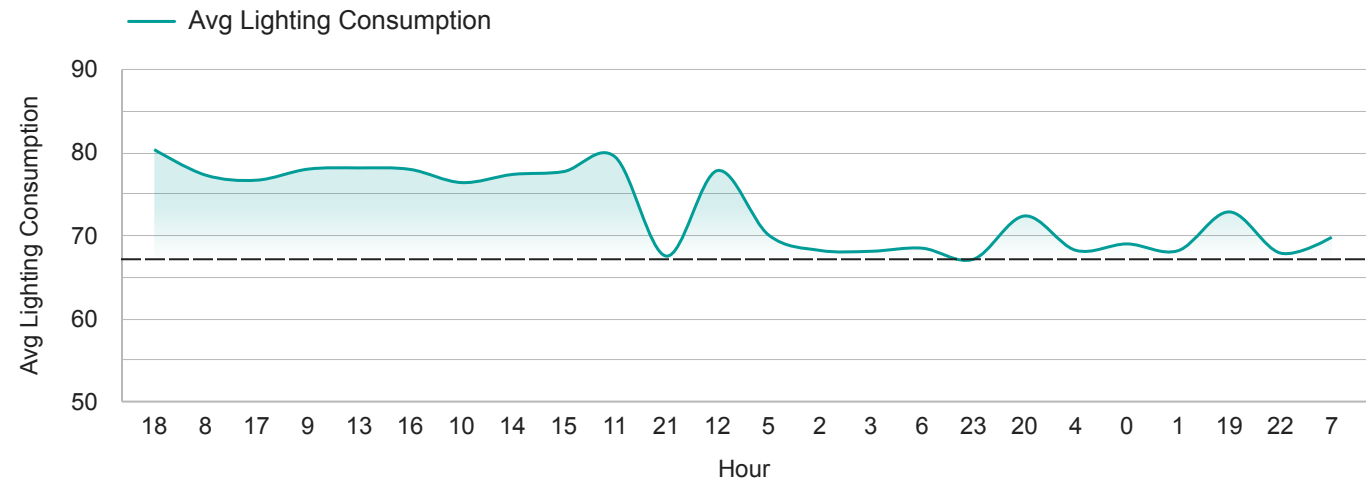
# Energy Consumption

[Overview](#)[HVAC](#)[Lighting](#)[Summary](#)

time\_granularity: Day



## Avg Lighting Consumption by Hour



# Energy Consumption

Overview

HVAC

Lighting

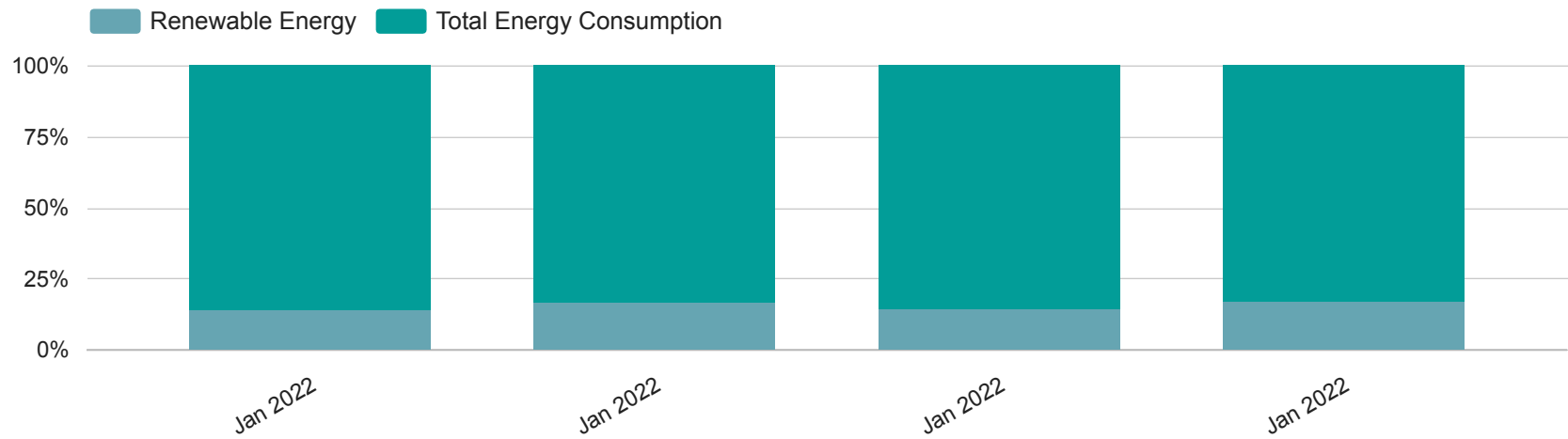
Summary

Total Energy Consumption  
625,864.06

Renewable Energy Share  
20.91%

Energy Use Intensity (EUI)  
312.96

Monthly Renewable Energy Share



Energy-Consumption-Per-Hour-Per-Month

HourOfDay / Total Energy Consumption																								
Month	0	1	2	3	4	5	6	7	8	9	10	11	12	13	14	15	16	17	18	19	20	21	22	23
January	1,741	1,675	1,695	1,713	1,730	1,724	1,703	1,711	1,983	1,937	1,967	2,032	1,851	1,921	1,905	1,981	1,922	1,880	2,059	1,810	1,875	1,711	1,732	1,691
February	1,492	1,569	1,508	1,539	1,483	1,529	1,480	1,591	1,720	1,763	1,842	1,737	1,785	1,724	1,804	1,721	1,758	1,620	1,843	1,620	1,618	1,561	1,532	1,487
March	1,985	1,871	1,975	1,916	1,802	1,849	1,828	1,988	2,278	2,236	2,243	2,174	2,131	2,210	2,113	2,034	2,152	2,205	2,245	1,984	1,945	1,904	1,894	1,813
April	1,734	1,919	1,834	1,752	1,787	1,881	1,833	1,795	2,028	2,131	2,152	2,264	2,069	2,166	2,142	2,084	2,064	2,038	2,148	1,970	1,944	1,830	1,757	1,771
May	1,845	1,918	1,935	1,887	1,925	1,888	1,784	1,895	2,049	2,159	2,062	2,109	2,209	2,200	2,201	2,101	2,172	2,186	2,212	2,061	1,965	1,848	1,869	1,816
June	2,616	2,610	2,598	2,587	2,606	2,626	2,561	2,626	2,799	2,817	2,863	2,854	2,845	2,888	2,821	2,829	2,841	2,789	2,856	2,723	2,694	2,503	2,545	2,466
July	2,732	2,644	2,664	2,570	2,616	2,646	2,741	2,738	2,940	2,875	2,909	2,889	2,920	2,913	2,857	2,968	2,826	2,846	2,905	2,826	2,782	2,682	2,560	2,732
August	2,560	2,611	2,619	2,716	2,725	2,718	2,721	2,658	2,938	2,909	2,913	2,968	2,923	2,890	2,896	2,891	2,919	2,888	2,980	2,806	2,796	2,600	2,707	2,691
September	1,975	1,982	1,920	1,943	1,959	2,148	2,013	1,973	2,323	2,262	2,234	2,341	2,377	2,307	2,256	2,276	2,244	2,334	2,332	2,082	2,202	1,963	1,999	1,902
October	2,167	2,038	1,947	2,042	2,064	2,052	1,981	1,998	2,334	2,259	2,309	2,403	2,364	2,466	2,461	2,329	2,404	2,319	2,432	2,210	2,156	2,118	2,000	2,057
November	1,999	1,924	1,985	1,986	1,969	2,019	1,917	2,071	2,255	2,325	2,232	2,241	2,383	2,252	2,242	2,364	2,309	2,235	2,359	2,164	2,050	1,987	1,960	2,016
December	1,708	1,699	1,721	1,673	1,743	1,709	1,688	1,710	1,917	1,995	1,981	2,016	1,993	1,979	1,960	2,018	1,884	1,920	2,122	1,794	1,787	1,741	1,716	1,659