

Madhav Ecommerce Sales Dashboard

206K

Sum of Amount

82K

Sum of Profit

206K

Sum of Amount

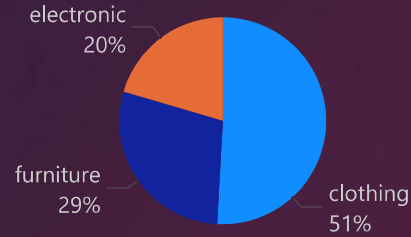
72K

Sum of AOV

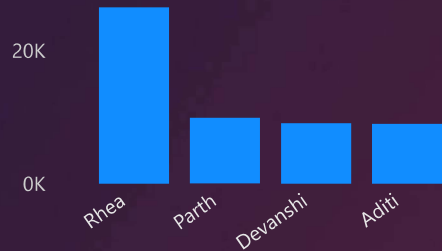
Sum of Amount by State



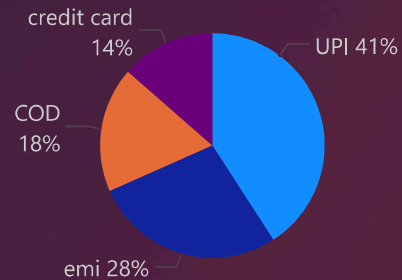
Sum of Quantity by Category



Sum of Amount by Customer Name



Sum of Quantity by payment mode



Sum of Profit by Sub-category



Qtr 1

Qtr 2

Qtr 3

Qtr 4

All

Profit by Month

