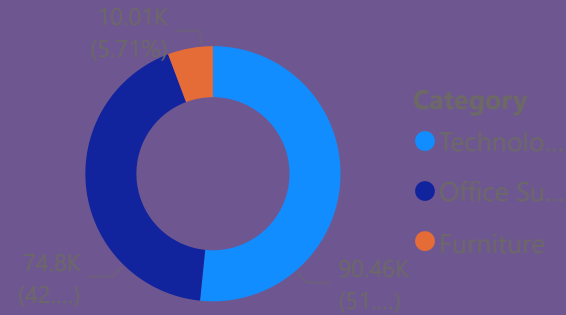
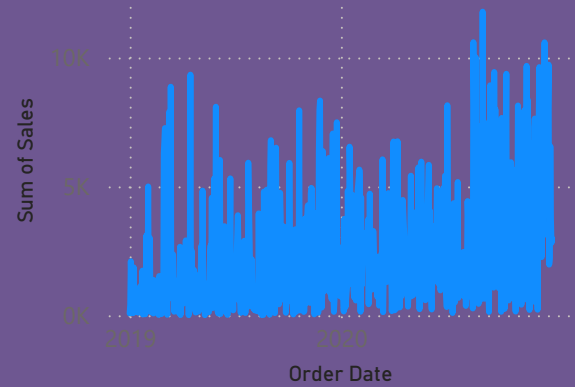


Sum of Profit by Category



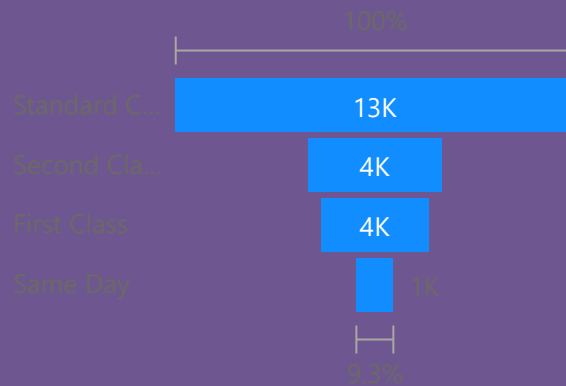
Sum of Sales by Order Date



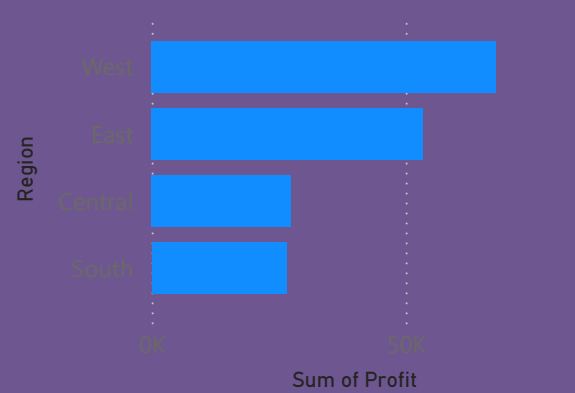
175.26K

Sum of Profit

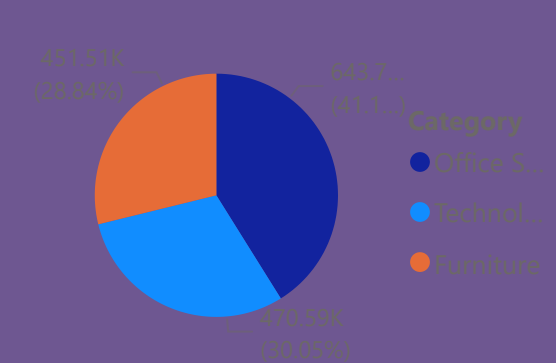
Sum of Quantity by Ship Mode



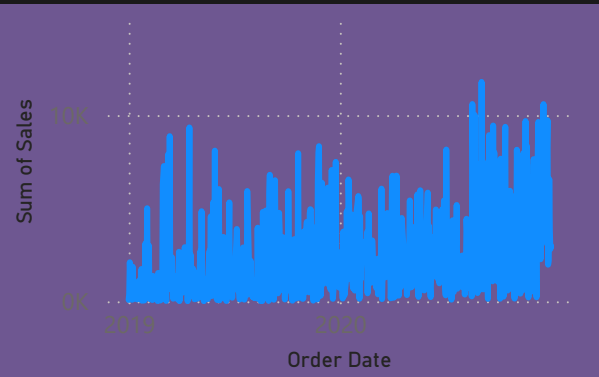
Sum of Profit by Region



Sum of Sales by Category

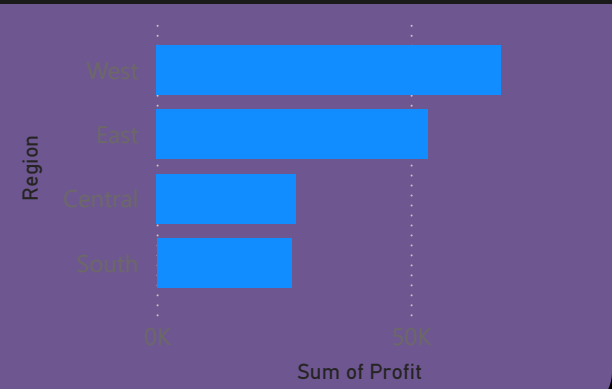


Sum of Sales by Order Date



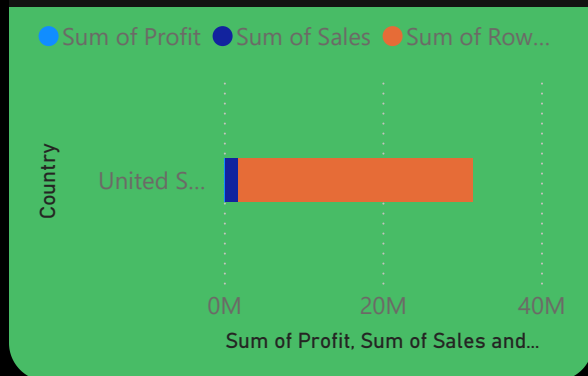
SUM OF SALS BY ORDER DATE

Sum of Profit by Region

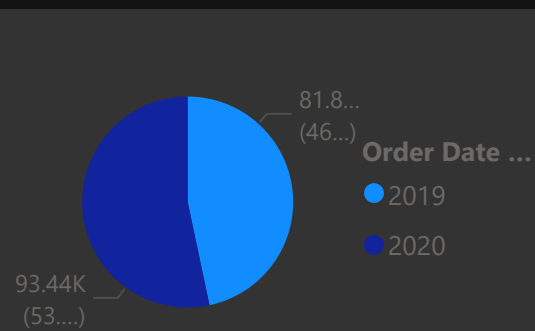


Order ID	Customer ID	Year	Quarter	Month	Day	Region	City	State
CA-2019-100041	BF-10975	2019	Qtr 4	November	25	Central	Columbus	Indiana
CA-2019-100083	CD-11980	2019	Qtr 4	November	29	West	Medford	Oregon
CA-2019-100153	KH-16630	2019	Qtr 4	December	17	Central	Norman	Oklahoma
CA-2019-100202	BD-11620	2020	Qtr 1	January	5	West	Anaheim	California
CA-2019-100244	GM-14695	2019	Qtr 3	September	24	West	San Francisco	California
CA-2019-100300	MJ-17740	2019	Qtr 2	June	26	West	San Diego	California
CA-2019-100307	TC-21475	2019	Qtr 4	December	19	South	Fayetteville	Arkansas
CA-2019-100468	AT-10435	2019	Qtr 4	December	1	West	Los Angeles	California
CA-2019-100510	HM-14860	2019	Qtr 2	May	17	East	New York City	New York
CA-2019-100587	SL-20155	2019	Qtr 4	December	14	East	New York City	New York
CA-2019-100671	CS-12490	2019	Qtr 4	November	4	Central	Conroe	Texas

Sum of Profit, Sum of Sales and Sum of Row ID+06G3A1:R6 by Country



Sum of Profit by Year



Country

