

Super Store Sales Dashboard

Central

East

South

West

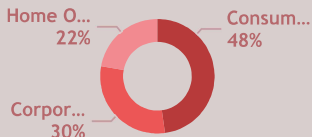
Sales
445K

Order Quantity
6402

Profit
59K

Avg Delivery Days
103

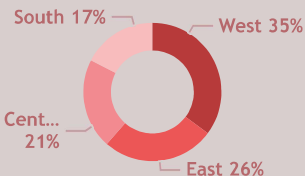
Sum of Sales by Segment



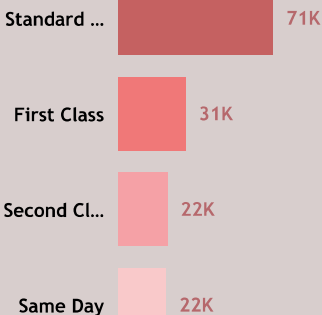
Sales by Category



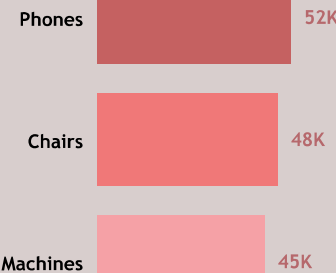
Sales by Region



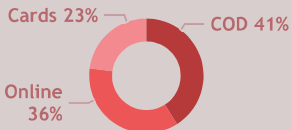
Sales by Ship Mode



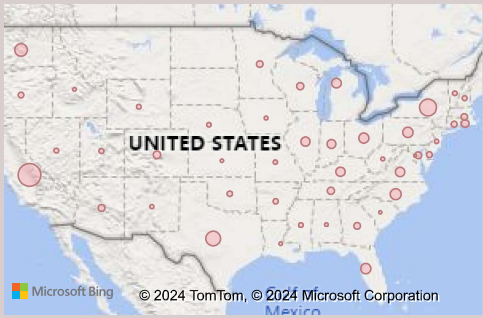
Sales by Sub Category



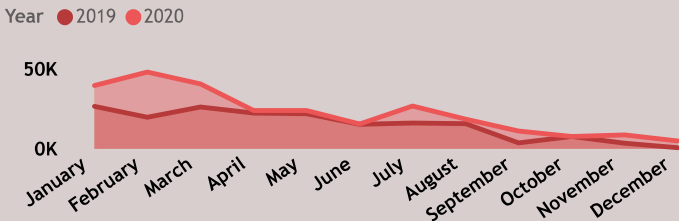
Sales by Payment Mode



Sales and Profit by State



Sales by Month and Year



Profit by Month and Year

