

Credit Card Transaction Report

Q4

Q3

Q2

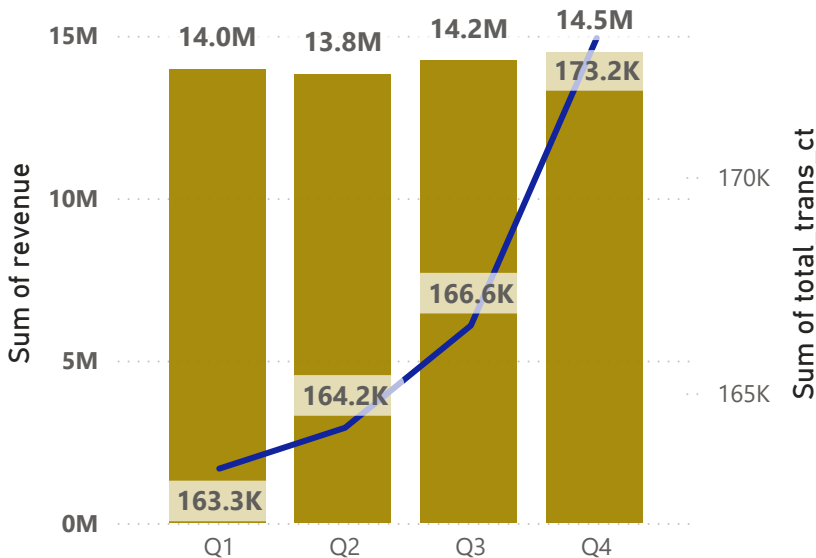
Q1

week_start_date

All

Revenue and Total Transaction Count

Sum of revenue Sum of total_trans_ct



Gold

Silver

Blue

Platinum

Revenue

57M

Transaction Amount

45.5M

Total Interest

8.0M

transaction count

667K

F

M

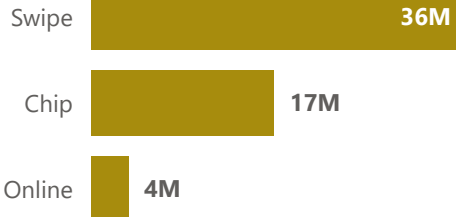
low

med

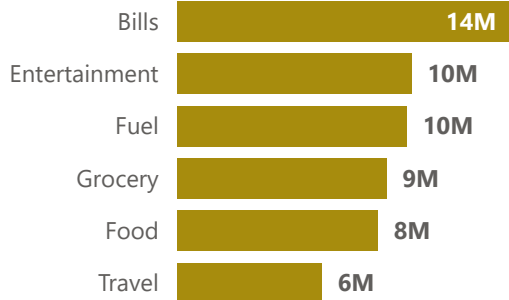
high

card_category	Sum of revenue	Sum of total_trans_amt	Sum of interest_earned
Blue	47188612	37840749	6614173
Silver	5659109	4647596	821923
Gold	2533682	2091362	384755
Platinum	1135608	953314	161629
Total	56517011	45533021	7982480

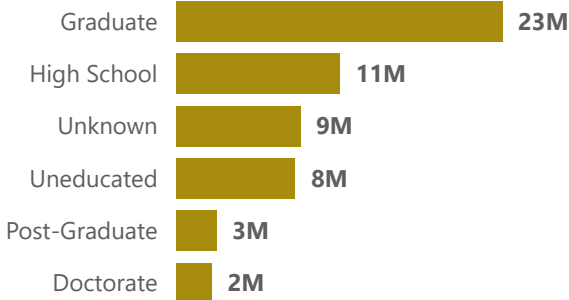
Revenue by Expenditure Type



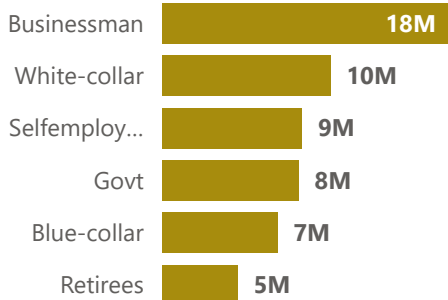
Revenue by Expenditure Type



Revenue by Expenditure Type



Revenue by Expenditure Type



Revenue by Expenditure Type

