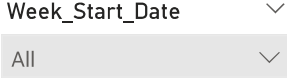
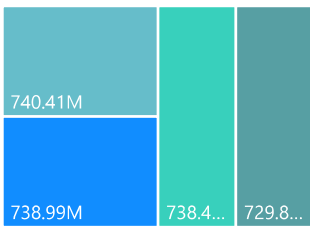


Credit Card Transaction Report

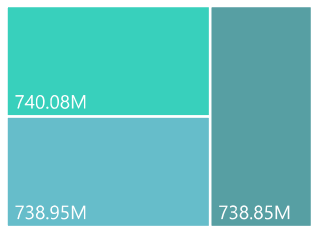


Card_Category	Sum of Revenue	Sum of Total_Trans_Amt	Sum of Interest_Earned
Blue	4,61,39,397.74	36957875	64,95,887.74
Silver	55,86,332.28	4586746	8,12,081.28
Gold	24,54,072.16	2024078	3,73,784.16
Platinum	11,35,608.05	953314	1,61,629.05
Total	5,53,15,410.23	44522013	78,43,382.23

Count of client_num by Card_Category



Count of client_num by IncomeGroup



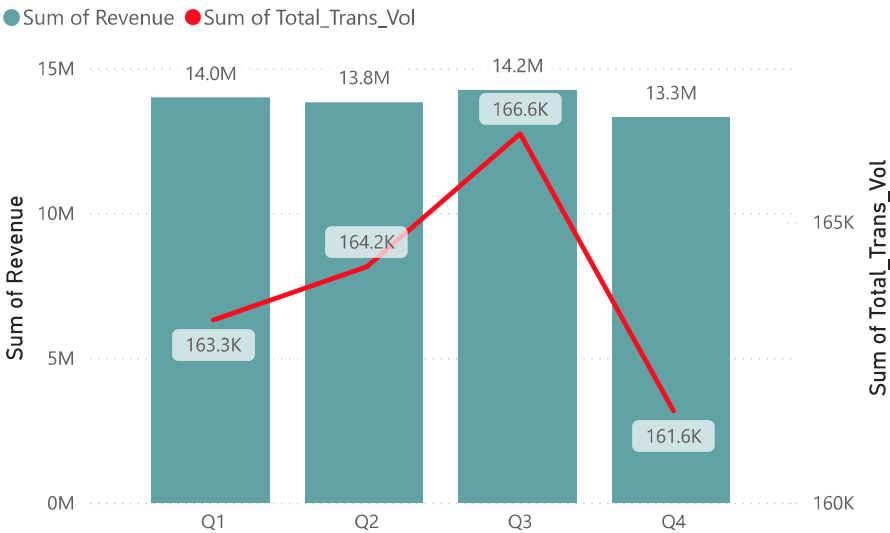
Total Interest
8M

Amount
45M

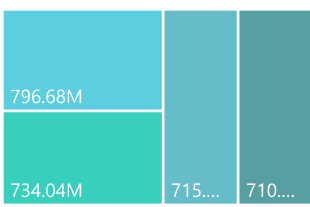
Count
656K

Revenue
55M

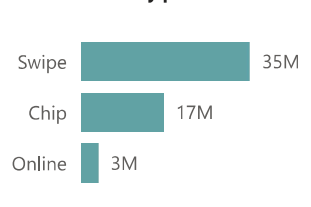
QTR Revenue & Total Trans Count



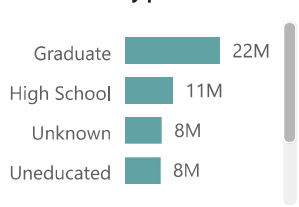
Count of client_num by Qtr



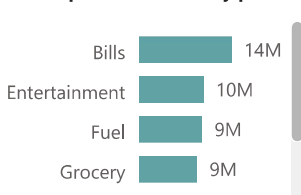
Revenue by Card Use Type



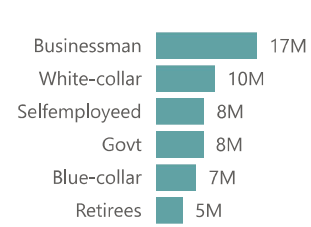
Revenue by Education Type



Revenue by Expenditure Type



Revenue by Job Type



Customer Acquisition Cost

