

Visualization Magic

Getting down and dirty
with Scatter Chart

Kate Boss & Jared Kirkpatrick

✉ iamkateboss@gmail.com

✉ kirk1880@me.com



MMI

About Us

Principle Consultant @ MMIBC

Member of PASS since 1999

Presenter for several SQL Saturdays

5 X 140.6 Ironman Finisher | 21 X 70.3

12 Gran Fondo / 100 Mile Bike Race



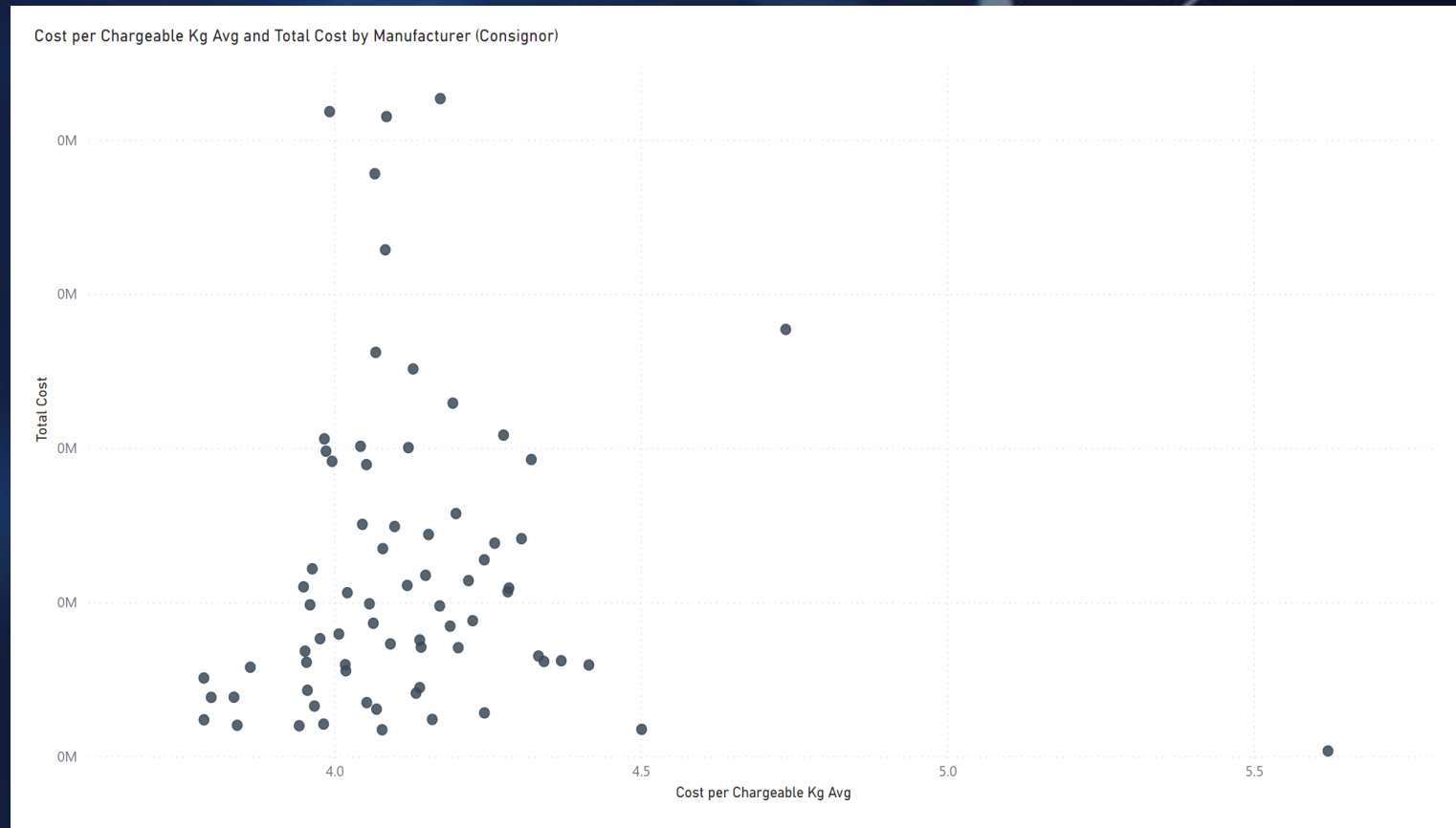
MMI

Agenda

1. Create the Scatter Chart Visual
2. Apply Parameters & Reference Lines
3. Format the colors
4. Create custom colors
5. Continue to format the colors
6. Add a tree map
7. Redo the colors for Countries

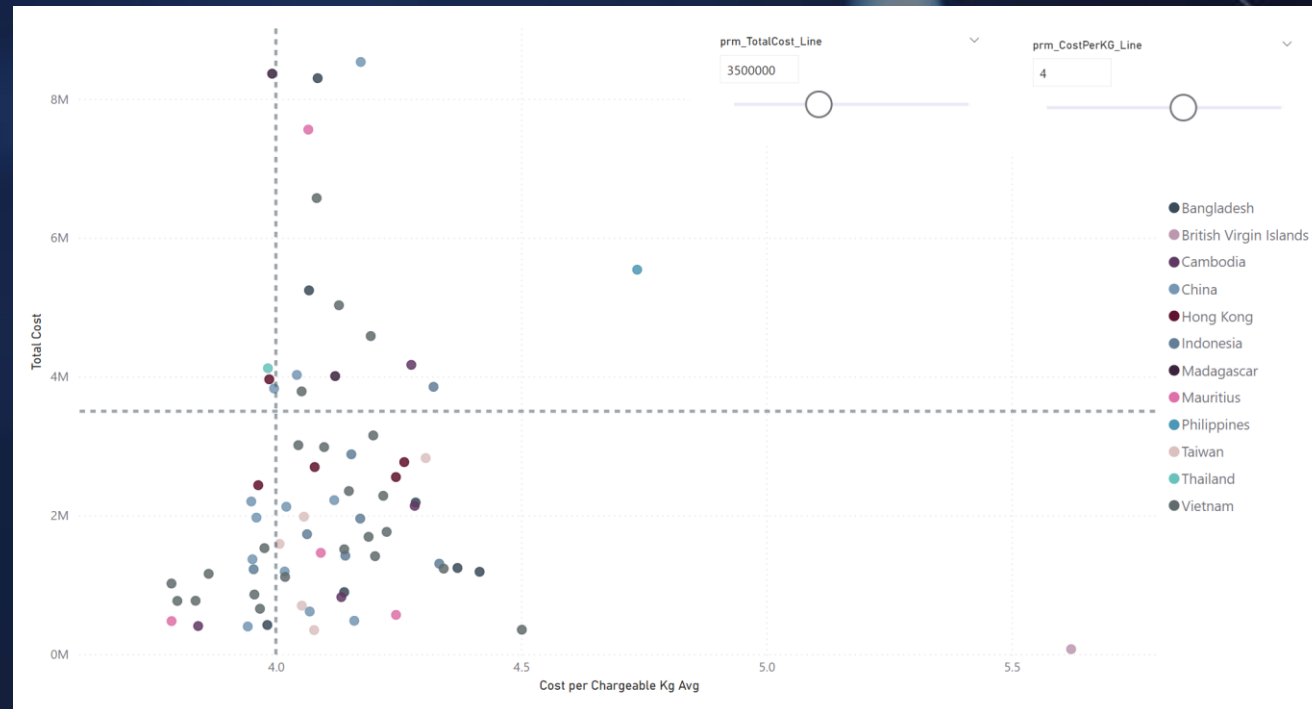
Part 1: Create the Scatter Chart Visual

1. We have a data model with Manufacturer, Country, Products, and Shipping Costs.
2. We want to know how much we are paying for shipping by Manufacturer.
3. We will create a couple of Measures for the Calculations to get us started to calculate the shipping.



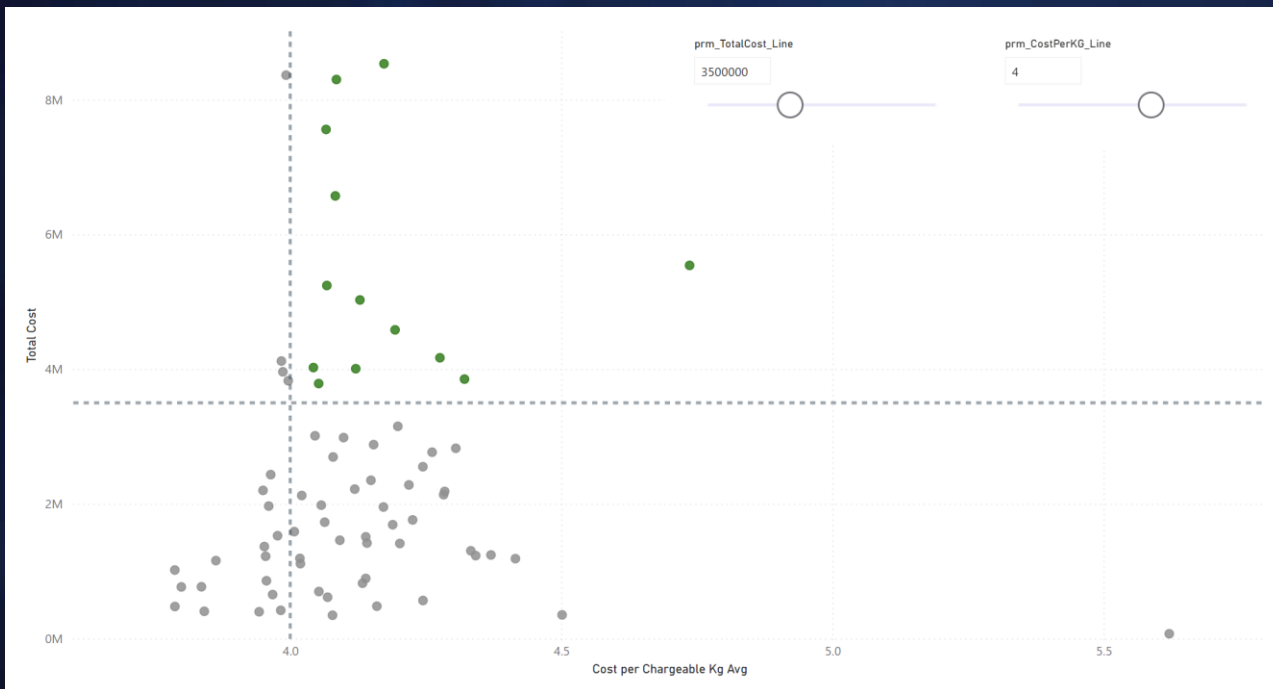
Part 2: Apply Parameters & Reference Lines

1. Let's create two reference lines
2. Let's create a Numeric parameter for the Y-axis (TotalCost)
3. Connect Y-axis to parameter (for Total Cost)
4. Let's create a Numeric parameter for the X-axis (Cost per Chargeable Kg)
5. Connect X-axis to parameter (for Cost per Chargeable Kg)
6. Add 'Consignor Country' in the Legend
7. Clean up Titles and Legend position (Center right)



Part 3: Format the colors

1. First lets remove the Legend since we cannot do custom formatting in a Legend
2. We want to focus on the outliers which is the highest cost per Kg (top right Quad) through a measure
 - a) We want to see values \geq the Y numeric Parameter
 - b) We want to see values \geq the x numeric Parameter
3. We will change the color for the outliers and change the other 3 quadrants to grey



```
1 CF Scatter Quadrant =  
2 IF(  
3   [Total Cost] >= [prm_TotalCost_Line Value]  
4   &&  
5   [Cost per Chargeable Kg Avg] >= [prm_CostPerKG_Line Value],  
6   "Green", // "rgb(144, 144, 144)"  
7   "rgb(144, 144, 144)"  
8 )
```

Part 4: Create custom colors

1. Create a Measure to hold the countries Colors

```
1 CF Scatter Quadrant =  
2 IF(  
3     [Total Cost] >= [prm_TotalCost_Line Value]  
4     &&  
5     [Cost per Chargeable Kg Avg] >= [prm_CostPerKG_Line Value],  
6     [Country Colors], // "rgb(144, 144, 144)"  
7     "rgb(144, 144, 144)"  
8 )
```

```
1 Country Colors =  
2 VAR Country = TRIM( SELECTEDVALUE( dimManufacturer[Consignor Country] ) )  
3 VAR Transparency = 1  
4 VAR Color =  
5 SWITCH(  
6     Country,  
7     "Bangladesh", "rgba(7, 194, 177, "&Transparency&")",  
8     "British Virgin Islands", "rgba(0, 65, 57, "&Transparency&")",  
9     "Cambodia", "rgba(150, 177, 173, "&Transparency&")",  
10    "China", "rgba(147, 200, 255, "&Transparency&")",  
11    "Hong Kong", "rgba(87, 146, 225, "&Transparency&")",  
12    "Indonesia", "rgba(84, 84, 121, "&Transparency&")",  
13    "Madagascar", "rgba(54, 101, 163, "&Transparency&")",  
14    "Mauritius", "rgba(133, 98, 195, "&Transparency&")",  
15    "Philippines", "rgba(53, 153, 184, "&Transparency&")",  
16    "Taiwan", "rgba(223, 191, 191, "&Transparency&")",  
17    "Thailand", "rgba(74, 197, 187, "&Transparency&")",  
18    "Vietnam", "rgba(95, 107, 109, "&Transparency&")"  
19  
20 )  
21  
22 Return  
23 Color
```



Part 5: Continue to format the colors

1. Lets fix the rest of the markers in the other 3 quadrants by duplicating Country Colors
2. Changing the Transparency to 0.2
3. Updating our CF Scatter Quadrant measure

```
1 CF Scatter Quadrant =  
2 IF(  
3   [Total Cost] >= [prm_TotalCost_Line Value]  
4   &&  
5   [Cost per Chargeable Kg Avg] >= [prm_CostPerKG_Line Value],  
6   [Country Colors], // "rgb(144, 144, 144)"  
7   [Country Colors T20]  
8 )
```



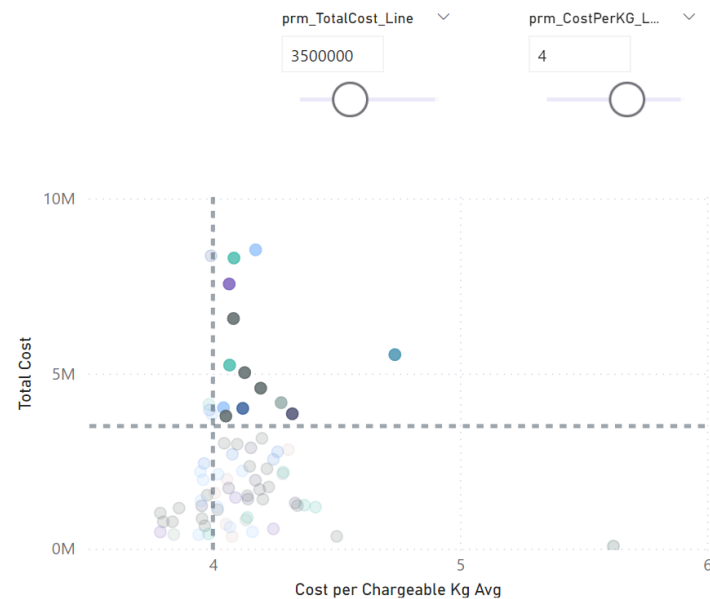
Part 6: Add a tree map

1. Add a simple tree map visual inside the Scatter Chart Visual to show the country colors.



Part 7: Redo the colors for Countries

1. Export your theme to a Json file
2. Import the Json file to Power BI
3. Update the DAX so that it points to the new table imported



Bangladesh	Cambodia	Hong Kong	Madagascar	Philippines	Thailand
British Vir...	China	Indonesia	Mauritius	Taiwan	Vietnam

Thank you

- Kate Boss
- 817 818 8922
- iamkateboss@gmail.com
- Jared Kirkpatrick
- 702 326 79 22
- kirk1880@me.com



MMI