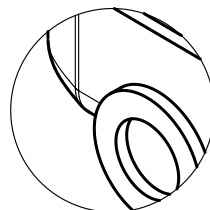
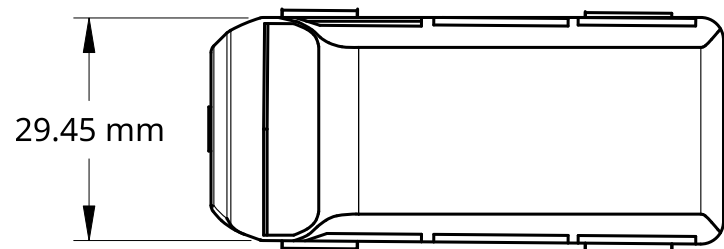
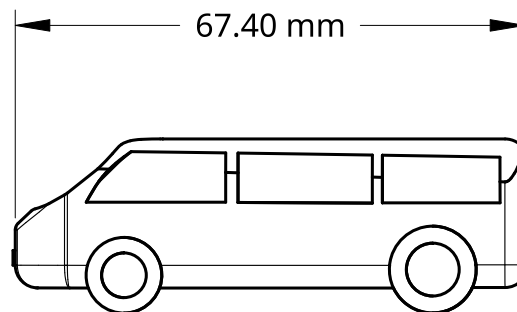



2

1

B



DETAIL A
SCALE 2:1



A

UNLESS OTHERWISE SPECIFIED, DIMENSIONS ARE IN INCHES .XX = ±.0- .XXX = ±.00- .XXXX = ±.000- SURFACE FINISH ✓ DO NOT SCALE DRAWING BREAK ALL SHARP EDGES AND REMOVE BURRS THIRD ANGLE PROJECTION ⊕		NAME	DATE	TITLE 3D Extrusion Car		
	DRAWN	KATHERINE REID	02/15/2023			
	CHECKED					
	APPROVED					
				SIZE A		
	MATERIAL	FINISH		DWG NO.	REV.	
				SCALE 1:1	WEIGHT	SHEET 1 of 1

2

1

A