

# BANK LOAN REPORT | SUMMARY



Summary

Overview

Details

State

AZ

Grade

D

Purpose

Debt consolidation

Total Loan Applications

51

MTD

0.0K

MoM

50.0%

Total Funded Amount

\$672.6K

MTD

\$0.1M

MoM

21.9%

Total Amount Received

\$723.6K

MTD

\$0.1M

MoM

41.5%

Avg Interest Rate

15.5%

MTD

15.6%

MoM

-5.8%

Avg DTI

14.0%

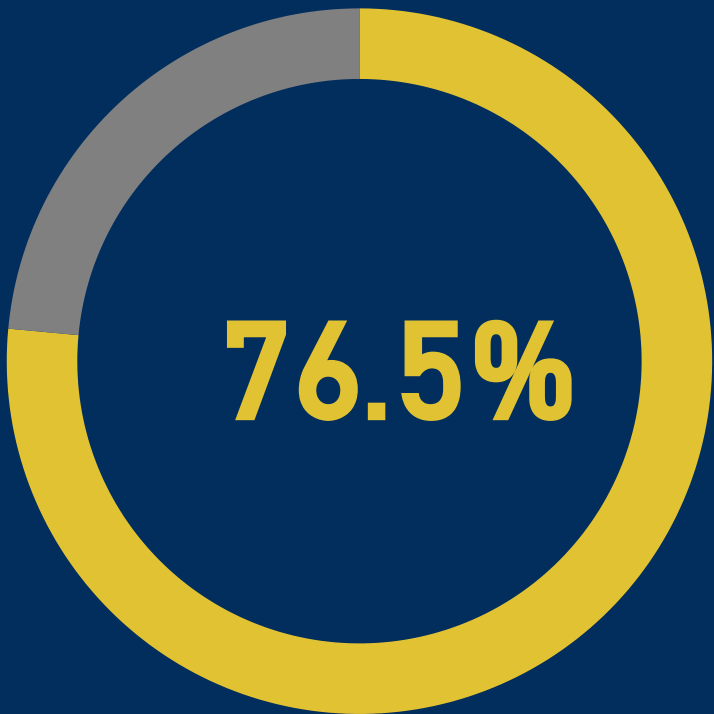
MTD

13.7%

MoM

-4.2%

GOOD LOAN ISSUED



Good Loan Applications

39.0

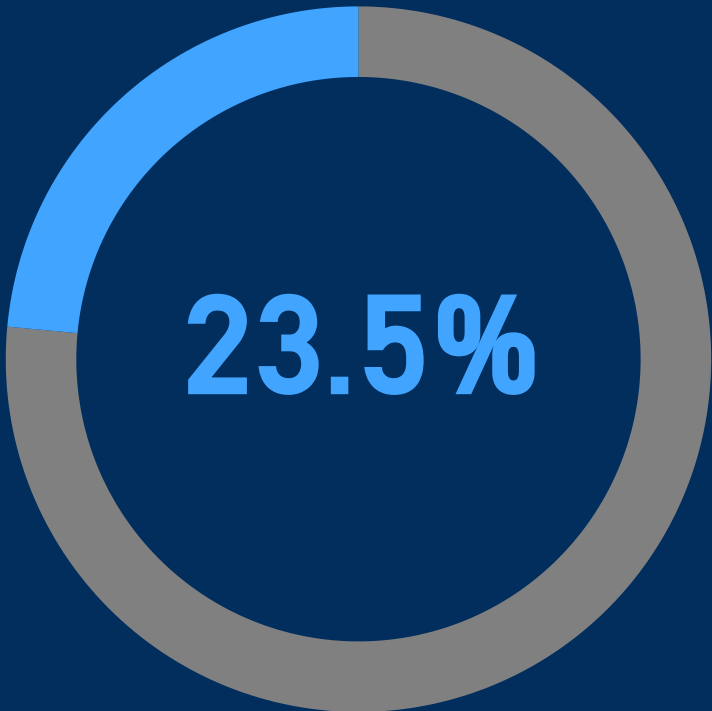
Good Loan Funded Amount

\$0.5M

Good Loan Recived Amount

\$635.7K

BAD LOAN ISSUED



Bad Loan Applications

12.0

Bad Loan Funded Amount

\$142.7K

Bad Loan Recived Amount

\$87.9K

## LOAN STATUS

Loan Status	Total Loan Applications	Total Funded Amount	Total Amount Recieved	MTD Funded Amount	MTD Total Amount Recieved	Avg Interest Rate	Avg DTI
Fully Paid	38	\$516,375	\$617,665	\$56,000	\$69,893	15.41%	14.16%
Charged Off	12	\$142,650	\$87,884	\$34,925	\$37,930	15.85%	12.90%
Current	1	\$13,600	\$18,022			17.27%	22.64%
Grand Total	51	\$672,625	\$723,571	\$90,925	\$107,823	15.55%	14.03%

# BANK LOAN REPORT | OVERVIEW



Total Loan Applications

38.6K

MTD

4.3K

MoM

6.9%

Total Funded Amount

\$435.8M

MTD

\$54.0M

MoM

13.0%

Total Amount Received

\$473.1M

MTD

\$58.1M

MoM

15.8%

Avg Interest Rate

12.0%

MTD

12.4%

MoM

3.5%

Avg DTI

13.3%

MTD

13.7%

MoM

2.7%

Summary

Overview

Details

Select Measure

Total Loan Applicati... ▾

State

All ▾

Grade

All ▾

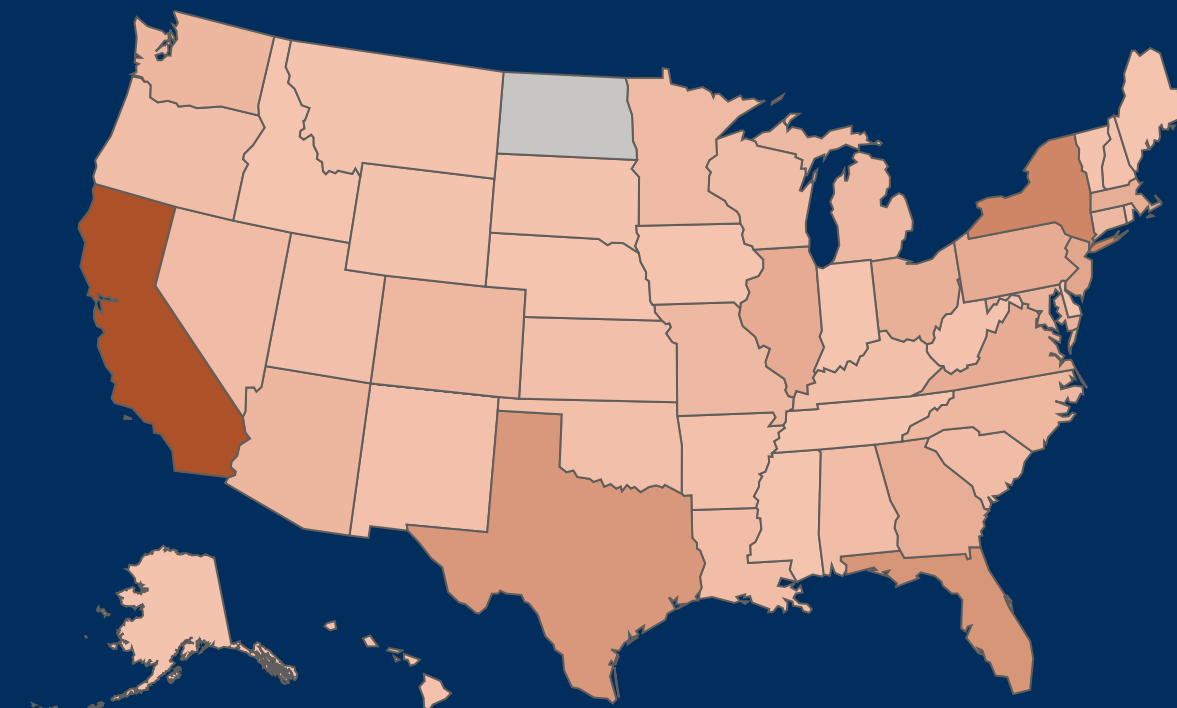
Good vs Bad Loan

All ▾

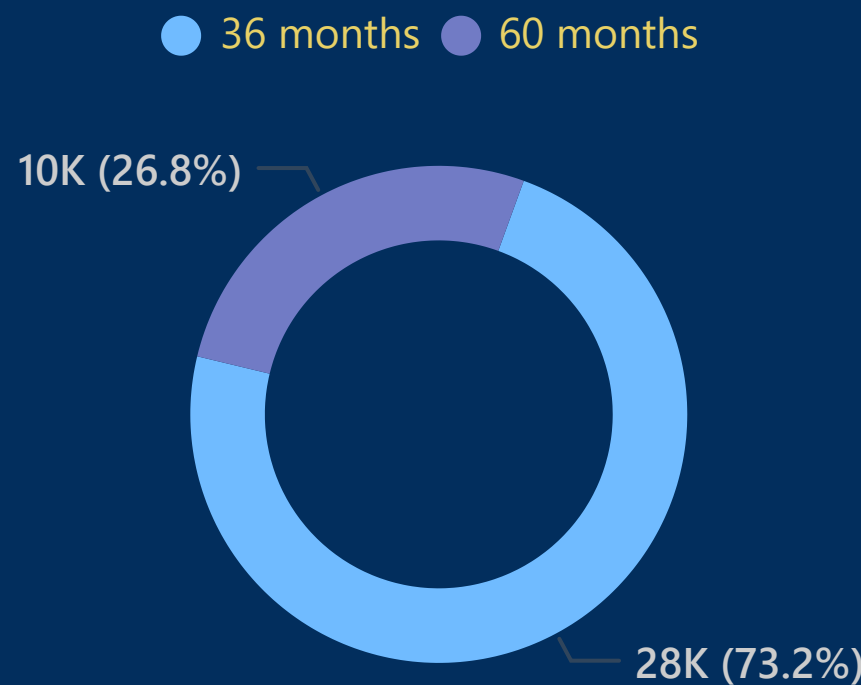
Total Loan Applications by Month



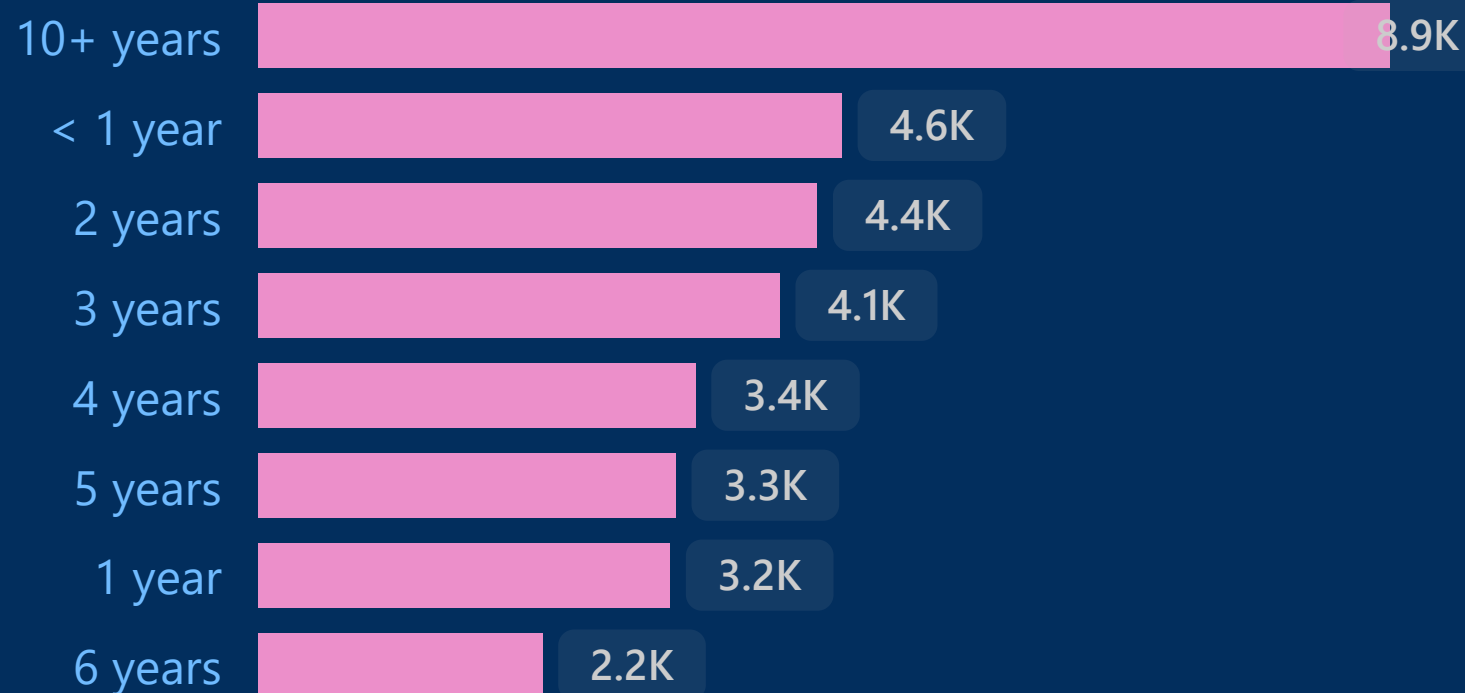
Total Loan Applications by State



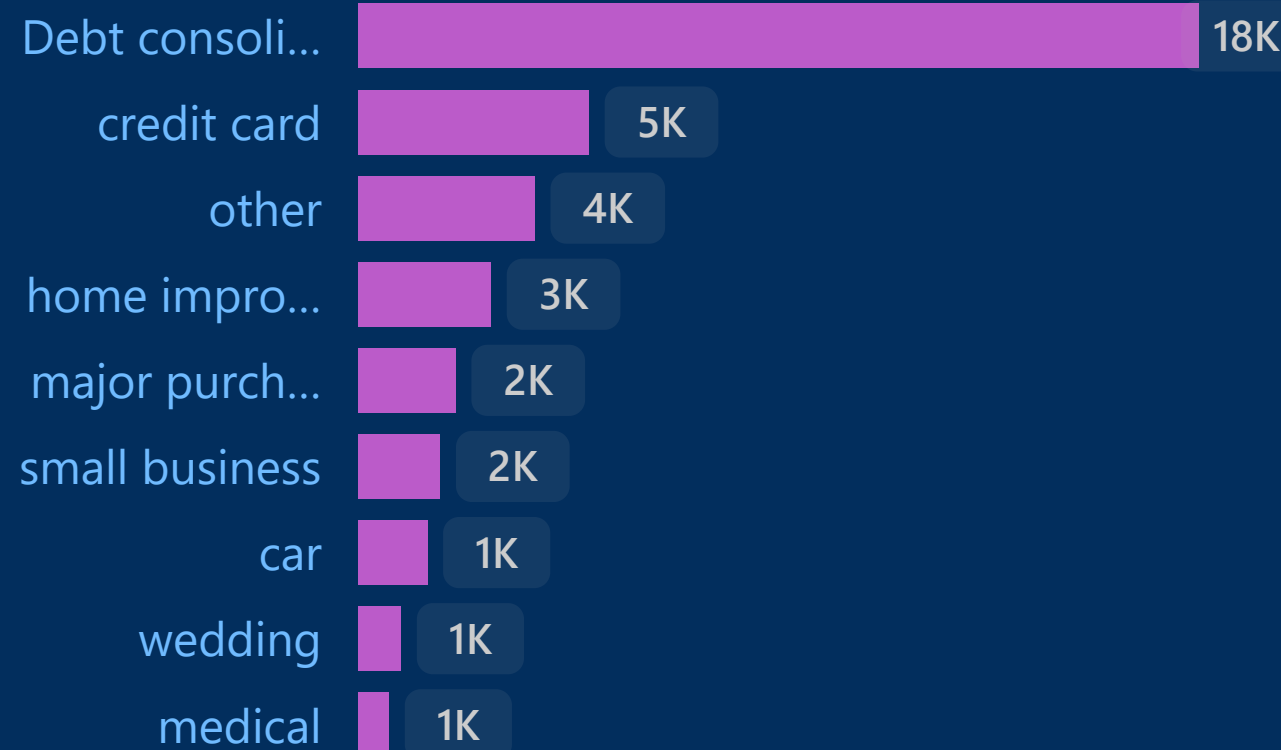
Total Loan Applications by Term



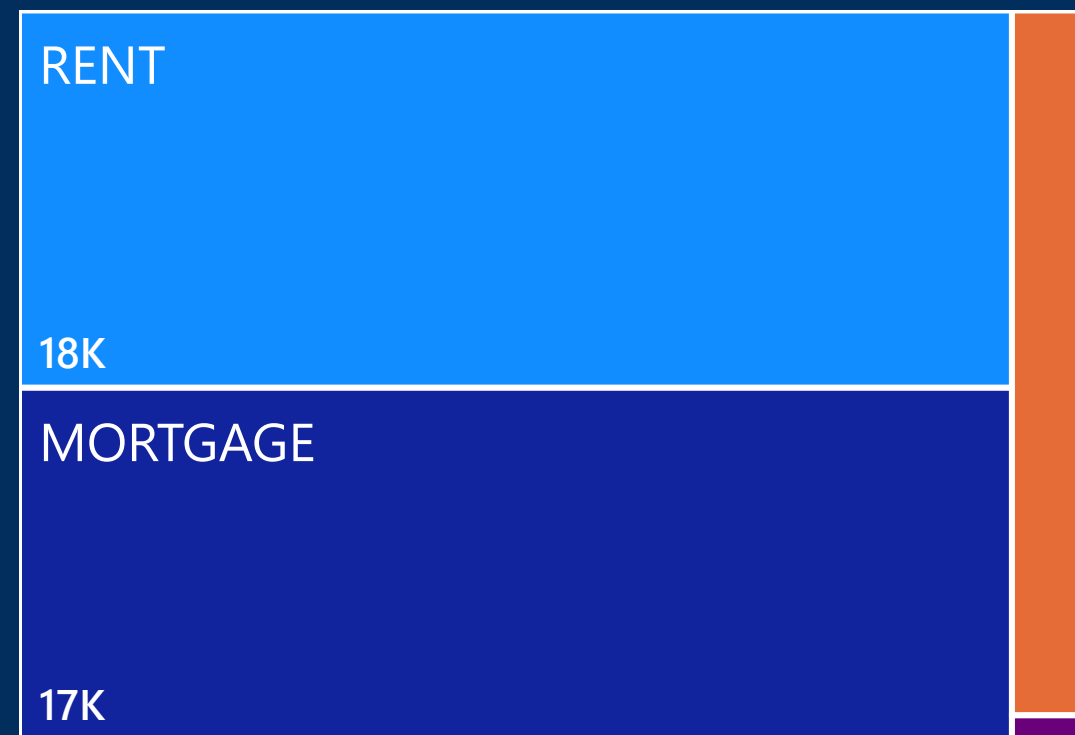
Total Loan Applications by Employee Length



Total Loan Applications by Purpose



Total Loan Applications by Home Ownership



# BANK LOAN REPORT | DETAILS



Total Loan Applications

38.6K

MTD

4.3K

MoM

6.9%

Total Funded Amount

\$435.8M

MTD

\$54.0M

MoM

13.0%

Total Amount Received

\$473.1M

MTD

\$58.1M

MoM

15.8%

Avg Interest Rate

12.0%

MTD

12.4%

MoM

3.5%

Avg DTI

13.3%

MTD

13.7%

MoM

2.7%

Summary

Overview

Details

State

All

Grade

All

Good vs Bad Loan

All

ID	Purpose	Home Ownership	Grade	Sub Grade	Issue Date	Funded Amount	Int Rate	Instalment	Amount Received
1,059,497.00	car	MORTGAGE	B	B2	12/12/2021 12:00:00 AM	\$5,000	0.11	162.87	\$5,863
623,231.00	Debt consolidation	MORTGAGE	B	B5	12/11/2021 12:00:00 AM	\$5,000	0.13	167.73	\$5,025
765,927.00	Debt consolidation	RENT	A	A2	12/11/2021 12:00:00 AM	\$8,400	0.07	257.92	\$9,285
822,464.00	Debt consolidation	MORTGAGE	A	A3	12/11/2021 12:00:00 AM	\$8,875	0.08	276.11	\$9,714
863,895.00	Debt consolidation	MORTGAGE	A	A4	12/11/2021 12:00:00 AM	\$18,000	0.08	563.23	\$20,268
872,910.00	wedding	RENT	B	B4	12/11/2021 12:00:00 AM	\$12,000	0.12	269.49	\$16,041
890,389.00	other	RENT	A	A1	12/11/2021 12:00:00 AM	\$3,000	0.06	91.31	\$3,208
896,003.00	Debt consolidation	RENT	G	G3	12/11/2021 12:00:00 AM	\$30,000	0.24	854.71	\$7,626
903,197.00	Debt consolidation	RENT	B	B2	12/11/2021 12:00:00 AM	\$10,000	0.11	325.74	\$11,726
906,464.00	other	OWN	A	A4	12/11/2021 12:00:00 AM	\$25,000	0.08	782.26	\$28,161
909,492.00	Debt consolidation	MORTGAGE	C	C5	12/11/2021 12:00:00 AM	\$15,000	0.16	364.46	\$19,285
929,732.00	credit card	RENT	C	C1	12/11/2021 12:00:00 AM	\$15,000	0.13	345.08	\$8,450
937,673.00	credit card	MORTGAGE	A	A5	12/11/2021 12:00:00 AM	\$13,975	0.09	443.76	\$14,815
940,393.00	Debt consolidation	MORTGAGE	D	D2	12/11/2021 12:00:00 AM	\$19,750	0.17	488.40	\$23,718
952,346.00	Debt consolidation	MORTGAGE	F	F5	12/11/2021 12:00:00 AM	\$28,625	0.22	796.30	\$32,202
965,286.00	Debt consolidation	MORTGAGE	E	E1	12/11/2021 12:00:00 AM	\$35,000	0.19	901.01	\$47,756
972,383.00	other	MORTGAGE	A	A5	12/11/2021 12:00:00 AM	\$4,500	0.09	142.89	\$5,051
972,799.00	small business	MORTGAGE	B	B4	12/11/2021 12:00:00 AM	\$21,000	0.12	471.61	\$24,983
977,277.00	Debt consolidation	MORTGAGE	B	B2	12/11/2021 12:00:00 AM	\$20,000	0.11	290.64	\$15,066