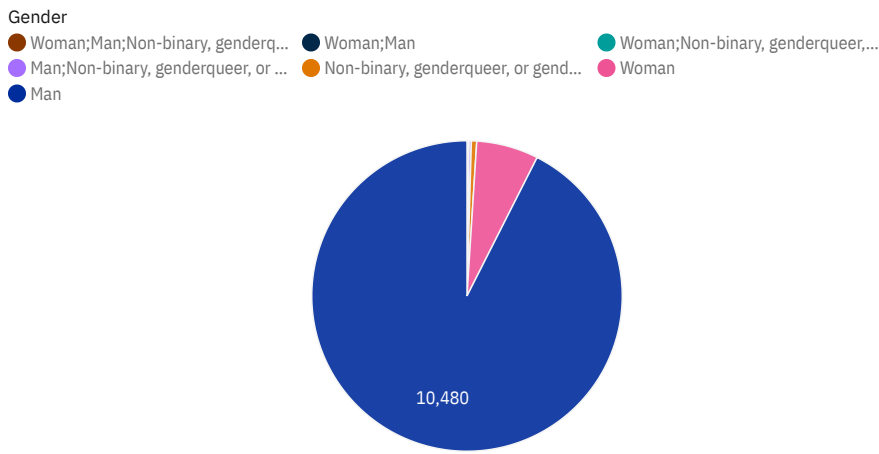
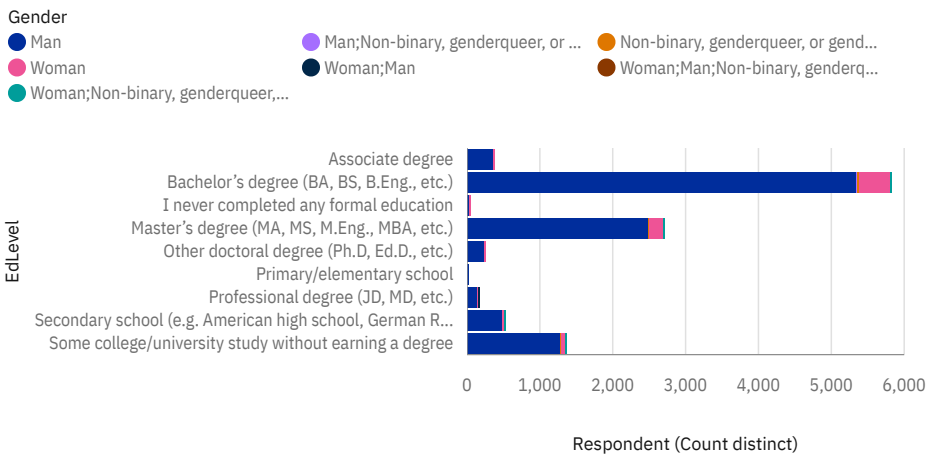


Tab 1

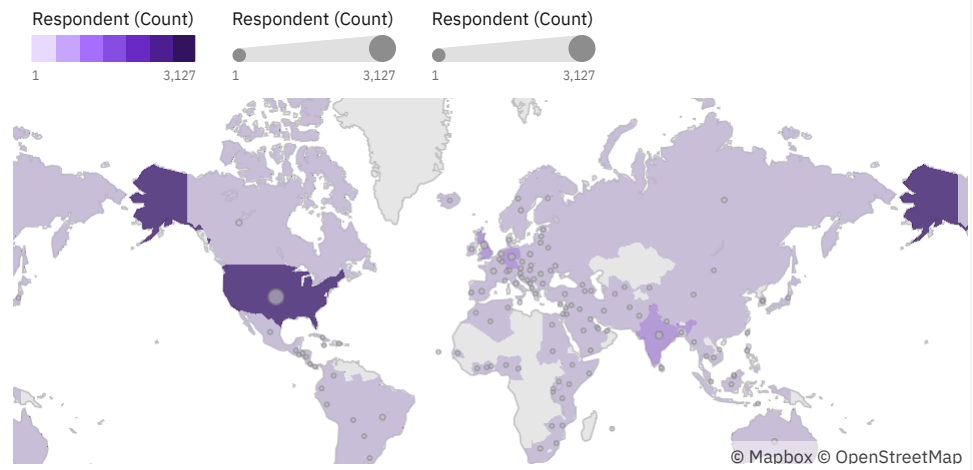
Respondent by Gender



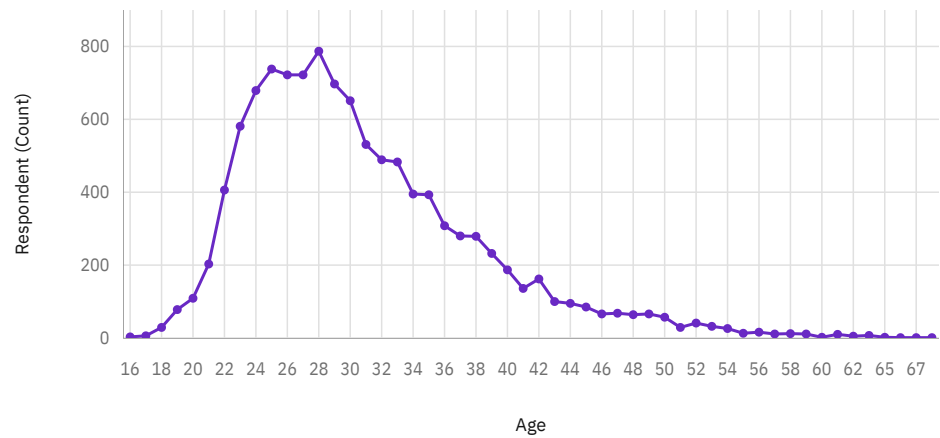
Respondent Count by Gender, classified by Formal Education Level



1 Respondent Count for Countries



3 Respondent Count by Age



Filter(s) applied to the visualization(s):

Widget 1

Gender Includes: Woman;Non-binary, genderqueer, or gender non-conforming, Woman;Man;Non-binary, genderqueer, or gender non-conforming, Woman;Man, Woman, Non-binary, genderqueer, or gender non-conforming, Man;Non-binary, genderqueer, or gender non-conforming, Man

Widget 2

Age Between 16 and 70

Widget 3

Gender Includes: Man, Man;Non-binary, genderqueer, or gender non-conforming, Non-binary, genderqueer, or gender non-conforming, Woman, Woman;Man, Woman;Man;Non-binary, genderqueer, or gender non-conforming, Woman;Non-binary, genderqueer, or gender non-conforming
EdLevel Includes: Associate degree, Bachelor's degree (BA, BS, B.Eng., etc.), I never completed any formal education, Master's degree (MA, MS, M.Eng., MBA, etc.), Other doctoral degree (Ph.D, Ed.D., etc.), Primary/elementary school, Professional degree (JD, MD, etc.), Secondary school (e.g. American high school, German Realschule or Gymnasium, etc.), Some college/university study without earning a degree