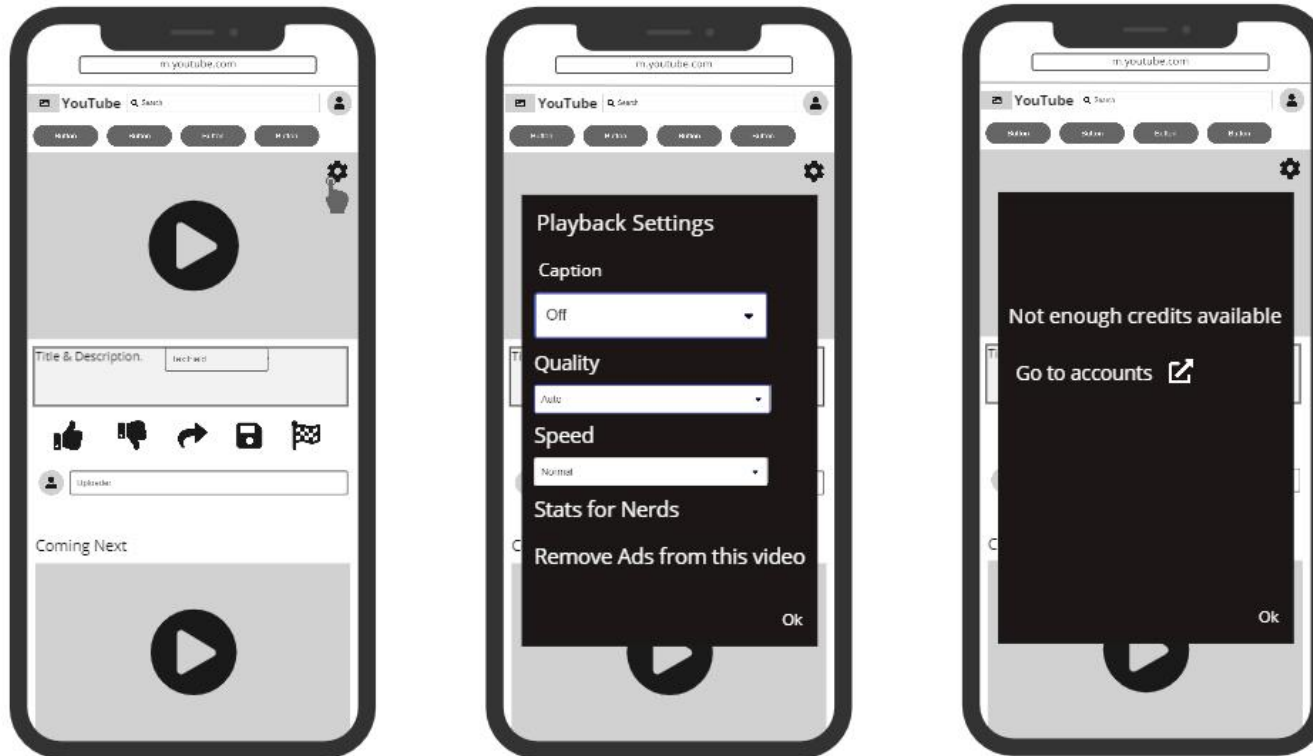


Technical Specifications

- Placing a new icon on the bar menu
 - name = "AD-Free"
- After getting pressed, new window should pop-up
- Message : "Enter Duration"
- Drop-down menu with time intervals,
 - frequency 5 min.
- Text field - num variable
 - rage from 60 to 600

- In case of insufficient credits, user will be taken to accounts window.

Adding time-frame for Ad-free viewing



Technical Specifications

On clicking the 'Settings' button on a video, a child panel surfaces with

1- Caption (Dropdown)

- off
- English (auto-generated)

2- Quality (dropdown)

- Auto - *default*
- 360
- 720
- 1080

3- Speed (dropdown)

- normal - *Default*
- 0.5X
- 0.25X
- 1.5X
- 2X

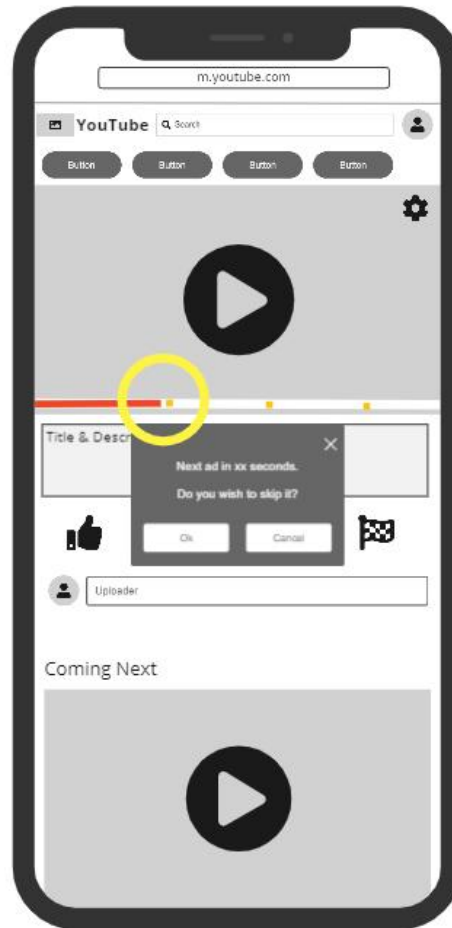
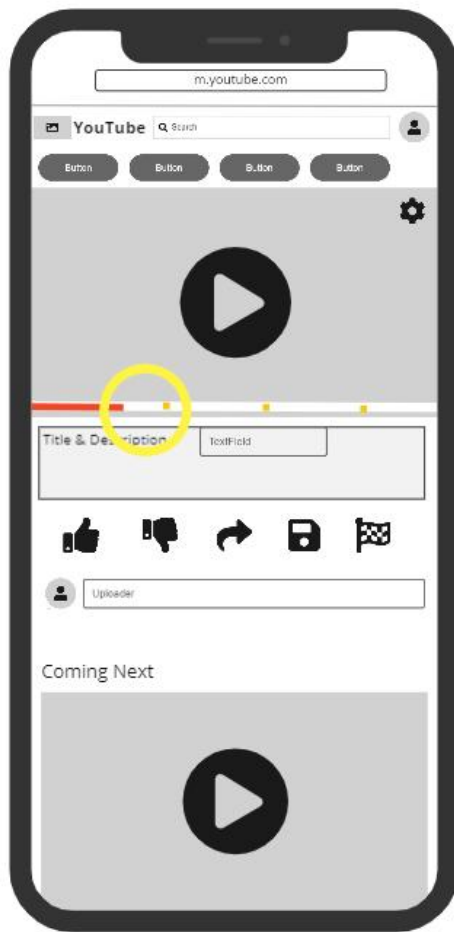
4- Stats for Nerds

5- Remove Ads from this video

5.1 - The ads will be removed *—— if the user has enough credits, else*

5.2 - User will be taken to another window

Removing ads from the video



Technical Specifications

- If there is an ad approaching during the playback
- Pop-up should appear with

Message : "Next ad in XX seconds"

Query : "Do you wish to skip it"

Pre-defined buttons

- Ok
- Cancel

'OK' will allow the user to skip the upcoming ad in advance, provided he/she has enough credits.

- In case of insufficient credits, user will be taken to accounts window.

'Cancel' will keep the user in default mode.

Advance notification of upcoming ad