



Overall

Vehicle Type

Revenue

Cancellation

Ratings

Date

01-07-2024

30-07-2024

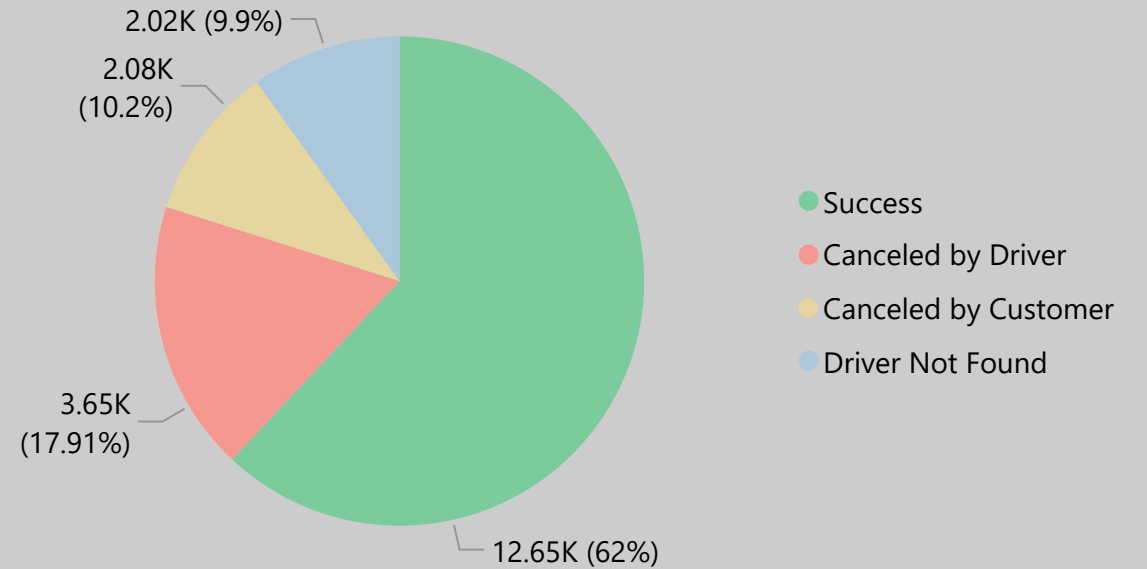
Total Bookings

20.407K


Total Booking\_Value

11M

Booking Status Breakdown



Ride Volume Vs Time





Overall

Vehicle Type

Revenue

Cancellation

Ratings

Vehicle Type	Total Booking Value	Success Booking Value	Avg. Distance Travelled	Total Distance Travelled
 Prime Sedan	1665K	1057K	15.27	44.97K
 Prime SUV	1577K	962K	15.19	44.73K
 Prime Plus	1544K	935K	14.87	41.46K
 Mini	1574K	974K	15.72	45.06K
 Auto	1586K	993K	6.21	18.12K
 Bike	1584K	985K	16.16	47.64K
 E-Bike	1618K	995K	15.68	46.99K



Overall

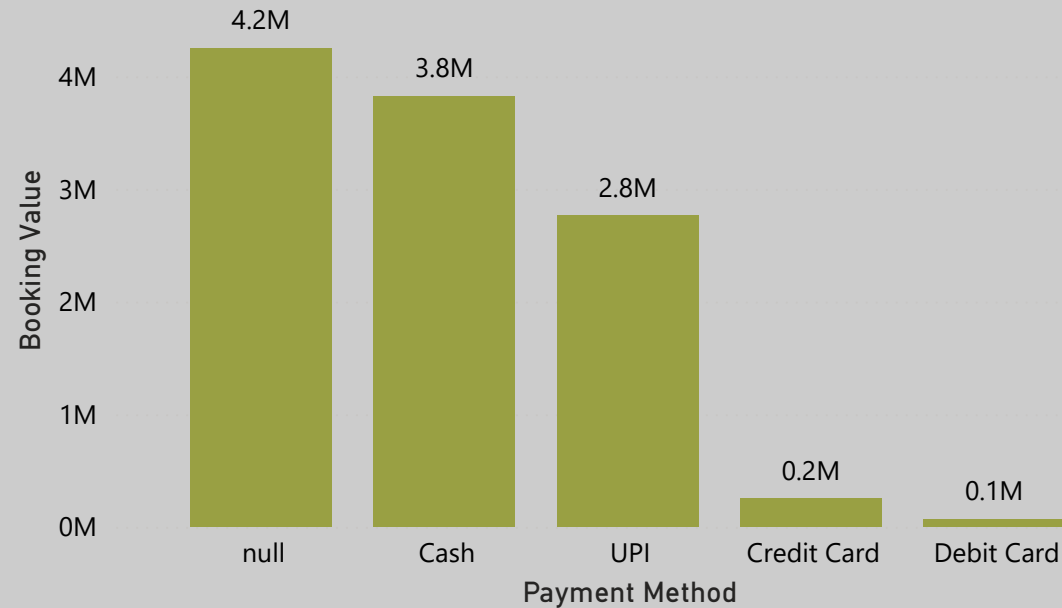
Vehicle Type

Revenue

Cancellation

Ratings

Booking Value by Payment Method



Date

01-07-2024



30-07-2024



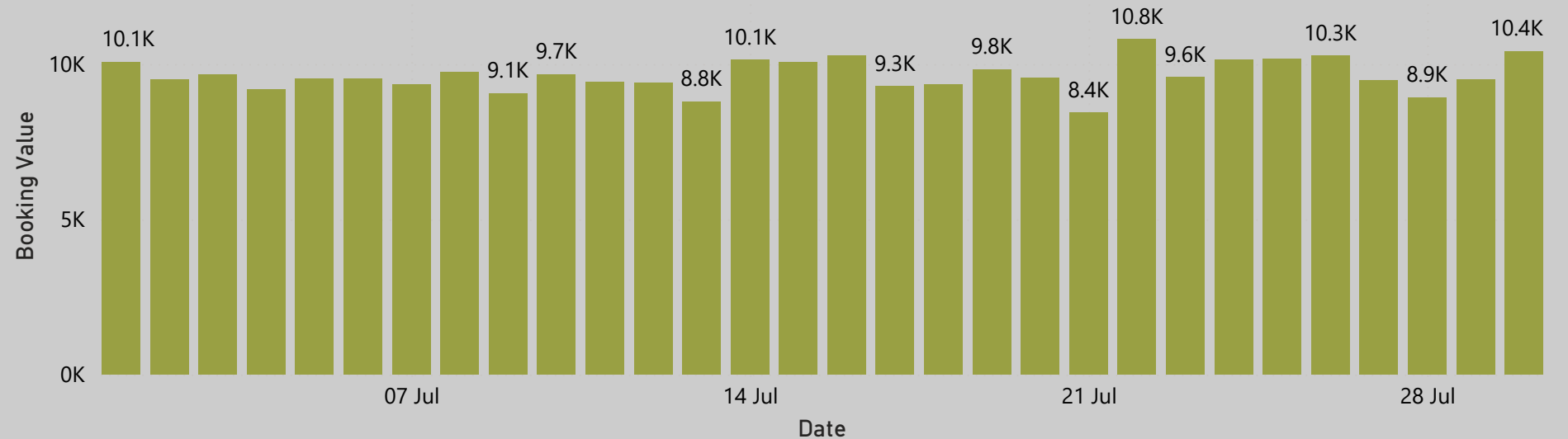
Top 5 Customers

Customer\_ID Sum of Booking\_Value

CID999689	186
CID999712	420
CID999838	257
CID999840	839
CID999996	178

Total 1880

Booking Value by Date





Overall

Vehicle Type

Revenue

Cancellation

Ratings

Date

01-07-2024

30-07-2024



Total Booking Value

11M

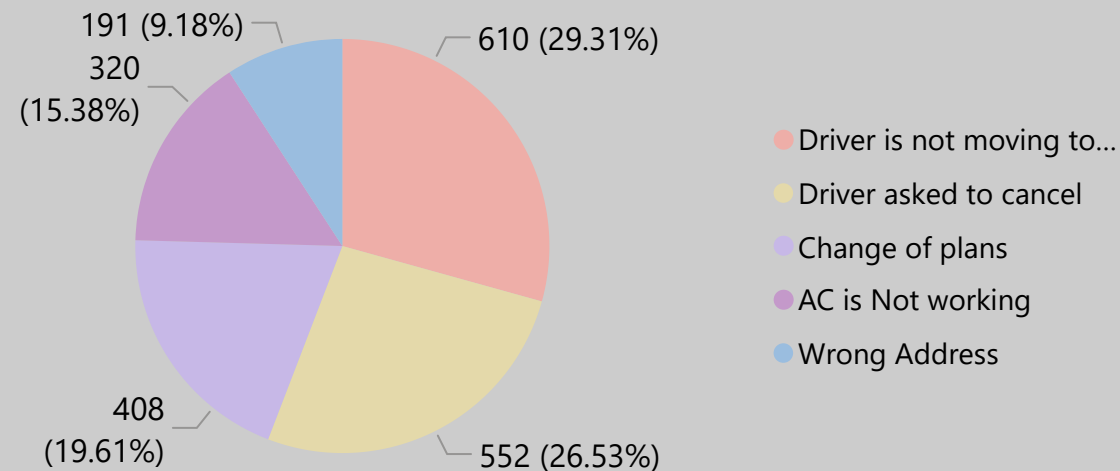
Succeded Booking Value

7M

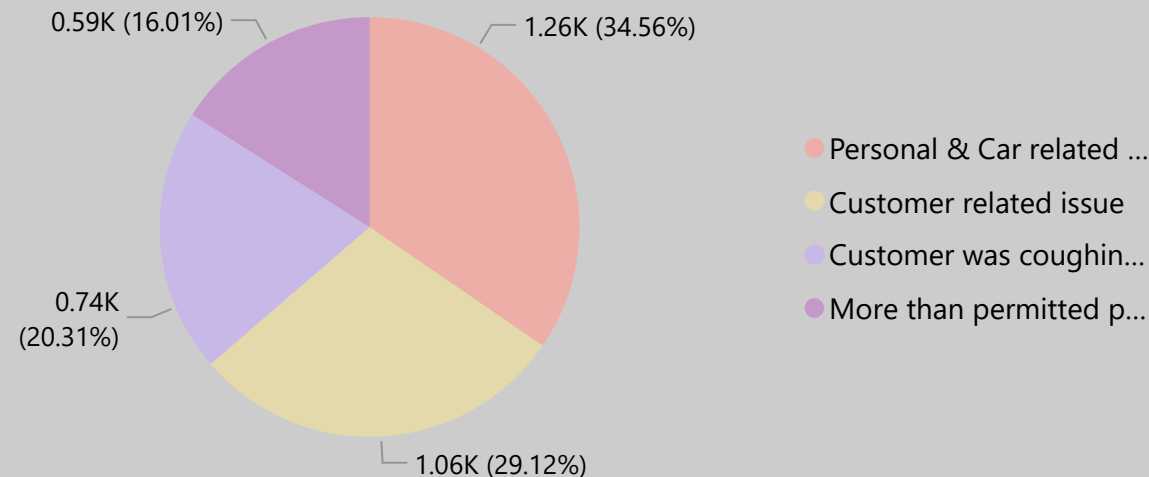
Cancelled Bookings

3M

Cancelled Rides By Customers



Canceled Rides by Driver





Overall

Vehicle Type

Revenue

Cancellation


Ratings

Date

01-07-2024



30-07-2024



## Driver Ratings

 Prime Sedan	 Prime SUV	 Prime Plus	 Mini	 Auto	 Bike	 E-Bike
4.00	4.00	4.01	3.99	3.99	3.99	4.00

## Customer Ratings

 Prime Sedan	 Prime SUV	 Prime Plus	 Mini	 Auto	 Bike	 E-Bike
3.99	4.00	4.00	4.02	4.00	3.98	3.98