



Home



Date



Refresh



Finance Dashboard

Feb-22

Desele...

2021

2022

2023

2024

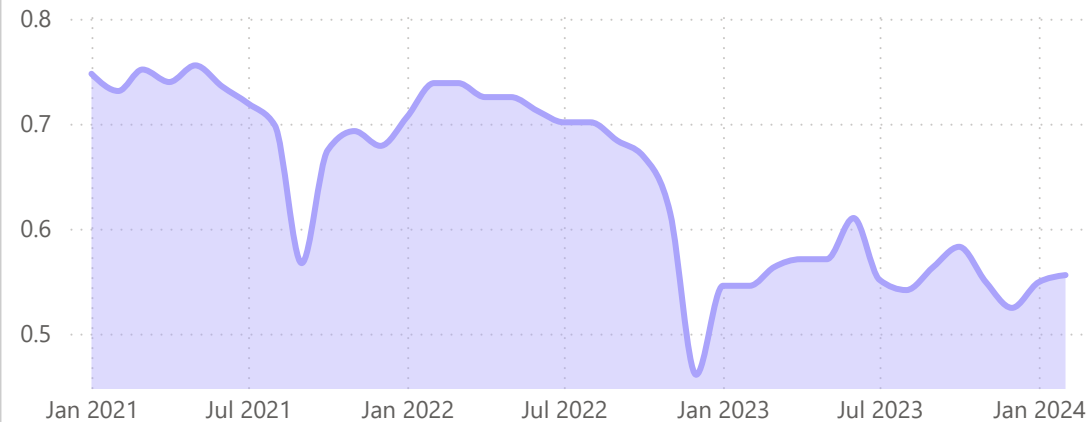
Savings by Date

Expenses

Income

Savings

Target



3M

Income

0%

Income_M...



1M

Expenses

-8%

Expenses_M...



64%

Savings %

140%

Exp_VS_Sav



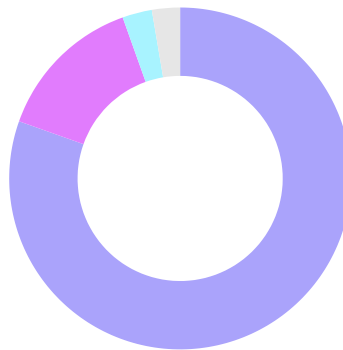
2M

Savings

5%

Savings_M...

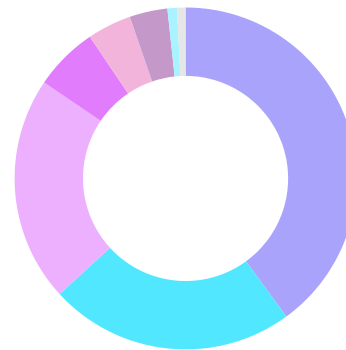
Savings



Component

- Liquid Cash
- Mutual fun...
- Emergenc...
- Fixed Dep...

Expenses



Component

- House Rent
- Groceries ...
- EMIs
- Health
- Leisure
- Shopping
- Trevel

| Type | 2021 | 2022 | 2023 |
|------------|-----------|-----------|-----------|
| Target | 3 | 4 | 4 |
| Savings | 5,44,400 | 6,10,900 | 5,39,700 |
| Income | 7,71,000 | 8,96,000 | 9,64,200 |
| Salary | 7,44,000 | 8,40,000 | 9,01,200 |
| Freelancig | 27,000 | 56,000 | 63,000 |
| Expense | 3,03,333 | 3,64,318 | 5,14,090 |
| Trevel | 6,200 | 1,500 | 3,300 |
| Shopping | 13,000 | 5,000 | 22,600 |
| Other | 3,733 | 2,218 | 3,590 |
| Total | 16,18,736 | 18,71,222 | 20,17,994 |

50K

40K

30K

20K

2021

2022

2023

2024

